County Expense Claim

Guidelines and Procedures Manual



http://www.cwda.org/downloads/tools/fiscal <u>CWDA | County Tools - Fiscal</u>

Written by representatives from CDSS and participating counties:

Kern, Placer, Riverside, San Francisco, San Luis Obispo, Santa Clara, and Tulare.

DEDICATION PAGE

The County Expense Claim Guidelines and Procedures Manual is dedicated to all those who shared their time and talent to make this manual possible.

CDSS STAFF

Current Participants

Racquel Flanagan Linda Hall Gena Nguyen

Former Participants

Virginia Becker Sharon Blakeman Lena Cole Patricia Cox Eric Ericson Sharon Ferguson Jane Hereth Cindy Ma Jennifer Niklas Didi Okamoto Cheley Swart Jesse Ward Mary Ann Warren Kirk Haley

COUNTY STAFF

Current Participants

Beth Cox, Chairperson – Riverside County Mandy Gentle-Martin – Humboldt County Valerie Howard – Alameda County

Former Participants

Miriam Acha - Riverside County Ranjan Bagla - Santa Clara County Monica Bentley - Riverside County Michele Boyer - Tulare County Dan Crick - Santa Clara County Steve Dashiell - Placer County Margaret Dolan - Kern County Karen Ferguson - Tulare County Debbie Hill - Riverside County Patricia LaRose - San Luis Obispo County Linda McCauley – Tulare County Grace Moreno – Tulare County Patti Cornelius - Tulare County Darrell Spencer - San Francisco County Christine Stevens - San Luis Obispo County Ann Sullivan - Tulare County Terri Wiech - Placer County Don Wood - Humboldt County Curt Belcher - Kern County Laurel Foster - Nevada County

DISCLAIMER

All information used to develop examples within this manual are obtained from County Fiscal Letters (CFL) for the 05/06 Fiscal Year. Counties should always refer to the most recent CFL to obtain current information on programs, ledgers, allocations, etc.

Additionally, this manual was developed to provide Counties with a useful training tool on the CEC template and to provide additional information on available reports and how they work. In determining whether certain costs are claimable, it is the responsibility of each County to review the 2 Code of Federal Regulations (CFR) Part 200 Uniform Administrative Requirements, Cost Principles, and Audit Requirements for Federal Awards (formerly referred to as OMB Circular A-87). All claiming questions should be addressed to California Department of Social Services (CDSS) at fiscal.systems@dss.ca.gov.

The CEC Manual is intended as a resource for entering source data into the CEC Template. Please note each county prepares their source documents differently; therefore please refer to your individual county procedures on how to prepare and/or obtain the source data needed for input into the CEC.

Table of Contents

| Overview of CEC Manual | |
|---|-----|
| What's New in the Manual? | V |
| Introduction to the County Expense Claim | 1 |
| Section I - Input Pages | |
| Installing CEC System on New Computer | |
| Setting Up the Quarterly CEC System | 8 |
| DFA 325.5 Expenditure Certification for the County Welfare Department | |
| Expense Claim (CEC) | |
| Additional Information Main Menu | |
| Claim Cover Letter | |
| DFA 325.1 Expenditure Schedule | |
| Extraneous Costs | |
| DFA 325.1A Electronic Data Processing (EDP) | |
| DFA 325.1B Direct Cost | |
| DFA 325.1C Staff Development | |
| DFA 7A Support Staff | |
| DFA 7B Reconciliation of General Administration, Program Administration | |
| Clerical Support Staff Salaries and FTE's | 68 |
| DFA 7B2 Support Staff Salary Distribution to Program | |
| DFA 7B3 Distribution of Generic Support Staff Cost to General Administra | |
| Program Administration; & Clerical Support Staff | |
| DFA 325.1E Direct-to-Program Support Staff Salary Input | |
| DFA 55 Casework Time Studies | |
| DFA 403 Full Time Equivalents | |
| DFA 419 Claim Summary Sheet | |
| DFA 329 Incentive Funds Expenditure | |
| DFA 335 TANF Incentive Funds Expenditure | |
| Addendums | |
| Section II – Output Pages | 92 |
| DFA 327.1 - Distribution of Salary Cost and Allocable Support Staff and Operating Costs | 03 |
| DFA 327.2 EDP Cost Schedule | |
| DFA 327.2 EDF Cost Scriedule DFA 327.3's Program Cost Summary | |
| DFA 327.4A-E CEC Staff Development Cost Summary and Funding | |
| DFA 327.5's P1 Welfare Program Adjustments and Fiscal Incentives | |
| DFA 327.5's Welfare Program Funding | |
| DFA 327.6's CEC Staff Development Cost Summary and Funding Schedu | |
| Differences | |
| DFA 327.7's Welfare Program Funding Scheduled Differences | |
| DFA 327.8 Close Out Payment Report | |
| County Expense Claim Reconciliation | |
| Submitting the CEC | |
| Ledgers Tracking System | 121 |

| CEC Ledger Tracking System Shift Report | 129 |
|--|-----|
| CEC Ledger Tracking System Status Report | 130 |
| Single Shift Ledgers | 131 |
| In Home Supportive Services Ledger | 140 |
| Child Welfare Services Ledgers | 143 |
| Community Care Licensing - Foster Family Homes Ledger | 152 |
| Community Care Licensing – Family Child Care Home Ledger | 154 |
| CalFresh Ledger | 155 |
| CalFresh Employment and Training (CFET) Ledger | 157 |
| Independent Living Program Ledgers | |
| CalWORKs Single / Family Stabilization Allocation Ledger | 161 |
| APS / CSBG Ledger | 169 |
| Community Care Licensing – Family Day Care Ledger | |
| Community Care Licensing – Title XX Ledger | |
| PSSF - Monthly Casework Visits Grant (CVG) Ledger | 174 |
| Work Incentive Nutritional Supplement (WINS) Ledger | |
| Post Realignment CWS Programs Ledger | |
| Discontinued Ledgers | |
| Ledger Flowcharts | |
| County Reports | 186 |
| Program Code List "ProCodes" | 190 |
| Section III - Additional Reference Information | |
| Quick Reference Guide - Summary of CEC Reports | 192 |
| CEC Definitions | |
| Acronym List | 212 |
| TOE Code Definition List | 217 |
| CEC Frequently Asked Questions (FAQs) | 226 |
| Section IV - Revenue | |
| Revenue | 237 |
| CEC Payments | 238 |
| Extraneous/Addendums | 240 |
| Revenue Pass Thru | 241 |
| Single Funding Page Crosswalk | 245 |
| CEC Payment and Audit Frequently Asked Questions (FAQs) | |
| Address Changes | |
| Advance | 249 |
| Claim Letter | 249 |
| Copies | 249 |
| General Fiscal Policy Questions | |
| Offsets | 250 |
| Outstanding Payments | 250 |
| Payments / Reimbursements | |
| Performance Incentives | |
| Reconciliations | |
| Status Report/Shift Report from the Audited CEC | |
| Warrant Release Date (WRD) | |

| What are CEC Revenues? | 253 |
|-------------------------------|-----|
| What is a Zero Balance AA190? | 258 |
| Section V – Realignment 2011 | 262 |
| AB 118 (Realignment 2011) | |

Overview of CEC Manual

The purpose of this manual is to provide you with a reference tool for understanding the structure of the **C**ounty **E**xpense **C**laim (CEC) and the principles behind how it works. By reviewing the material in the manual, you will develop a good understanding about the importance of correct time study data, correct case count information, and accurate and complete data from your County's Financial Management System. The importance of the CEC process to the County and State agency operations cannot be overstated. The CEC is the financial "life blood" to the department. It is the vehicle for obtaining the administrative revenues anticipated in the department's county budget.

The "Introduction to the County Expense Claim" section provides an overview of the CEC, a brief discussion of the internal DSS process in completing the CEC, including use of the Fox Pro CEC template, and a summary of the contents of this manual. The "Quick Reference Guide Summary of CEC Reports" section is intended to be used as a reference guide to the CEC page numbers and titles.

The "County Expense Claim Page, Column and Line Descriptions" section provides a more detailed review of the purpose and content of the page-series within the CEC. The columns and lines on each page are described, including where the information comes from and how costs are derived and allocated. This should facilitate your understanding of the structure of the CEC and how different costs are distributed to programs.

The "County Expense Claim Definition of Terms and Acronyms" section serves as a reference guide to definitions and acronyms when you're reviewing this manual or any CEC. These brief descriptions should help in better understanding the data you see. The "Question and Answer" section will answer some of the most frequently asked questions.

The "Revenue Section" provides an overview of how the Counties receive advances and reimbursements from CDSS. This overview includes detailed descriptions of the AA190's and the Cross Walk. Also included are answers to the most frequently asked questions.

What's New in the Manual?

Updated Aid Codes for Lines AD and AE (page 22).

Updated the WTW reference within the EPD section to state "individuals" instead of cases (page 36).

Updated the hint regarding the Direct Charge Support Staff Costs Input Screen for Cluster Codes (page 64).

Updated the note under "Fraud Incentives" to instruct counties to refer to the most recent CFLs regarding the criteria for claiming Fraud Incentives (page 87).

Updated the programs impacted by the Non-Fed shifts (page 101).

The following ledgers were added and/or updated:

- Single Shift Ledgers (page 131)
- CWS Ledgers (Page 143)
- Ledger 001 IHSS Ledger (page 140).
- Ledger 030 CFET Ledger (page 157)
- Ledger 064 ILP Fed (page 159)
- Ledger 076 CalWORKs Single (Page 161)
- Ledger 112 APS (Page 169)
- Ledger 147 CCL-Title XX (Page 172)
- Ledger 163 Post-Realignment Ledger (Page 177)

Updated the Discontinued Ledgers section (page 180).

Updated the TOE codes section (page 217).

Introduction to the County Expense Claim

The State-County Relationship

In California, welfare programs are state-supervised, but county administered. Used in this context, "welfare" refers to all the programs the County Agency typically administers. Under this state-supervised arrangement, the California Department of Social Services (CDSS) issues applicable regulations to the County Agency on how these programs are to be administered. As part of this regulatory process, CDSS sets county standards for obtaining state and federal reimbursement for costs incurred in administering these mandated programs. The County Expense Claim (CEC) is the vehicle used by counties to obtain such reimbursement. Counties now have the option to direct charge support operation to programs. The County Agency is obligated to process the CEC in accordance with State instructions.

CEC Overview

The CEC is a document that identifies numerous programs. These programs are largely sub-components of much larger programs like Child Welfare Services, CalWORKs, CalFresh (formerly NAFS), etc. It is necessary to capture costs to the program sub-component level because of a legislative or regulatory mandate, or the need to segregate costs for proper reimbursement from appropriate funding sources. The following briefly discusses program functions, time studies, and cost pools.

Program Functions

The programs are grouped into the following six functions:

- Social Services(SS)
- □ **C**al**W**ORKs(CW)
- Other Public Welfare(OPW)
- Child Care(CC)
- NonWelfare(NW)
- Generic

Programs of similar type are assigned to the same function. The "NonWelfare" function is available for County Agencies that administer County specific programs. The "Generic" function allows casework staff to time study to generic, or administrative, non-casework activities. This allows the County Agencies the organizational flexibility to utilize casework staff to provide such generic administrative support services, without having to reassign them to an administrative arm of the department. The CEC allows for expanded use of generic as an interim "function" for the charging of support operation costs, such as space, travel, etc. Please note that general administrative costs, including staff costs that time study to generic activities, do appear as generic

costs on the CEC. These costs should not be confused with the generic (casework) activities.

Throughout the CEC page-series, the functions are displayed in the above sequence. Within the functions, each program is assigned a three-digit program code (PC) unique to that program sub-component.

Factors that Allocate Costs

<u>Time Studies and Caseloads are the key factors that allocate costs through the CEC to programs.</u>

Time Studies for Allocating Costs

The time study process is the most common method for allocating most of the costs within the CEC. Other costs would come from direct-to-program expenditures, Electronic **D**ata **P**rocessing (EDP) costs, etc. Federal and state guidelines require equitable distribution of costs among programs. This means that all programs must pay their fair share of applicable administrative costs. Thus, if a program benefits from a cost factor (e.g. caseworker, space, supplies, telephones, computer systems, etc.), that program is allocated a proportionate share of those costs via the ratios created in the CEC from the caseworker time study hours.

Although recent trends in California have been toward increased direct charging of costs, the vast majority of the costs continue to be allocated through the caseworker time study ratios created in the CEC. Recent revisions in the County Welfare Department Cost Allocation Plan expands county flexibility in direct charging of support operating costs to program. This flexibility has allowed counties to meet local programmatic or community needs.

Caseworker time study ratios are the single most important element in the entire CEC process for allocating costs to program.

Cost Pools

Cost pools are simply the grouping of like costs. The CEC requires many cost pools to properly distribute costs within the claim. Such groupings can be either salary or non-salary pools, i.e. caseworker salaries, support staff salaries, support operating, EDP staff, Staff Development, and direct cost pools.

Caseworker Salary Pools

The salaries and benefits of caseworkers and their first line supervisors with similar classifications are pooled and then allocated to programs through time study ratios. The CEC allows for the use of four different caseworker salary pools, i.e. social workers, employment services workers, eligibility determination workers, and fraud investigators.

Support Staff Salary Pools

Support staff is non-casework personnel. Support staff consist of general administration staff, program administration staff, and clerical staff. Support staff are designated into these cost pools by the duties that they perform on behalf of the department, not by their classification.

Support Operating Costs Pools

Support operating costs include expenditures for travel, space, telephones, supplies, etc. These costs are pooled, then allocated based upon a ratio of caseworker allocable time study hours/observations, or direct charged to a function and/or program.

EDP Cost Pool

The EDP pool captures information technology costs of the County Agency. Costs include salaries and benefits of EDP personnel, purchase of services, and CWD operating costs.

Two major categories are utilized within the EDP section:

- ➤ Maintenance and Operations (M & O)
- Developmental

Costs are identified to one of the six functions, (Social Services, CalWORKs, Other Public Welfare, Child Care, NonWelfare, or Generic), or direct-to-program.

Generic costs are allocated to the function using quarterly case count ratios. Function costs are allocated to program based on caseworker time study ratios. EDP personal service costs can also be direct charged to a program.

M & O costs and Developmental costs (direct costs and single/multi-function) are allocated to programs benefiting from the project/service.

Staff Development Cost Pool

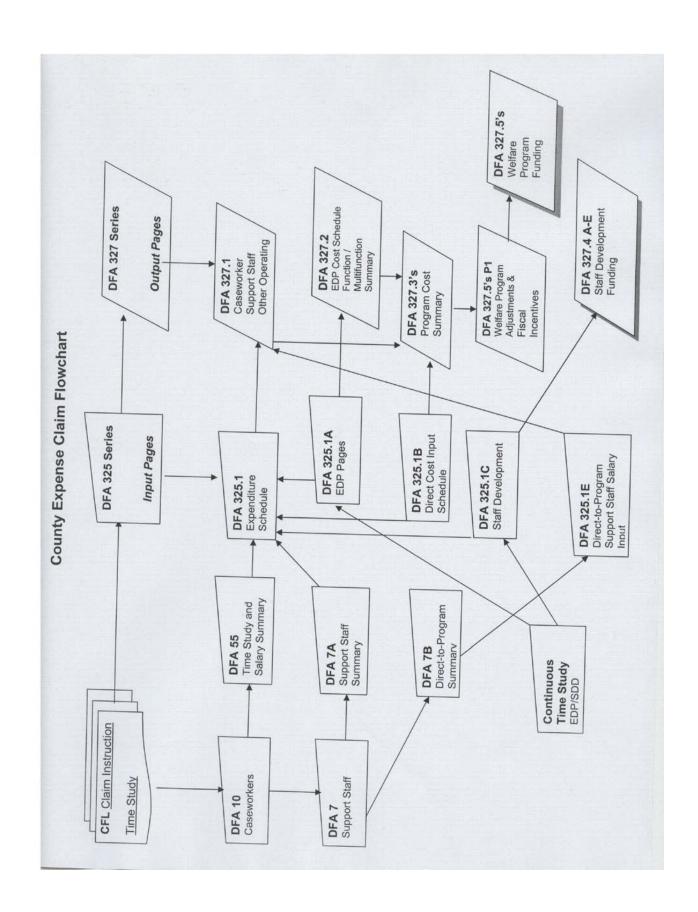
The Staff Development pool captures the costs associated with the operation of the staff development division. This division provides for the training of County Welfare staff.

Direct Costs

Direct costs are expenditures made on behalf of the County Agency's clients, or costs that can accurately be determined to benefit only one program. Direct costs are not included in the allocation process. Such costs may include the County Agency's support operation costs that directly benefit a program, program start-up, and one-time only costs that cannot equitably be distributed via the normal allocation process.

Extraneous Costs


Extraneous costs are costs that cannot be allocated through the CEC. These costs do not receive state or federal financial participation through the CEC.



County Expense Claim

Page, Column, and Line Descriptions

Section I - Input Pages



Installing CEC System on New Computer

Each quarter an e-mail is sent to the Counties from CDSS informing them when the quarterly Original, Revised, or Audited CEC Files are available. This e-mail will also provide step by step instructions for setting up the quarterly CEC System.

These steps are detailed below:

- 1. Make sure that the "users" have administrative rights to create directories in the C drive which FoxPro software is going to be installed.
- 2. In your internet browser type in the following link and press enter:

http://www.cdsscounties.ca.gov/admin/finance/cec/

- 3. In the drop-down menu that displays "ALAMEDA", find your county's name and click on it so that the name stays visible.
- 4. In the input field directly above the drop-down field, type your county name (this field is case sensitive and must be typed exactly as displayed in the field below).
- 5. Click the "Submit Query" button.
- 6. On the left of the screen, click on the "FoxPro Support Library" button.
- Save and run the three files (Disk 1 thru 3) available under the FoxPro Support Library. You must extract the three files to your c:\ drive under the "fox_lib" folder.
- 8. Once the extraction is completed, exit the website.
- Navigate to c:\fox_lib\disk1. Double click on SETUP.EXE and follow the computer prompts.
- 10. Make sure you copy the following FoxPro folders from the old PC to the new PC.
 - a. c:\CEC_MMYYYY (at least 2 years of claim files)
 - b. c:\Ledger folder
 - c. c:\ProCode folder
- 11. The copied files must be placed in the C Drive of the new system.

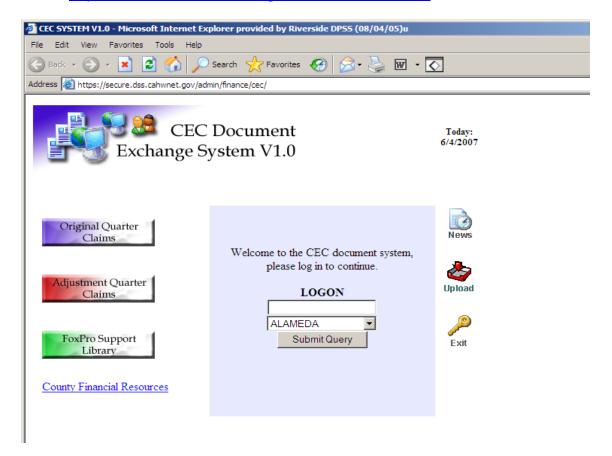
Setting Up the Quarterly CEC System

Each quarter an e-mail is sent to the Counties from CDSS informing them when the quarterly Original, Revised, or Audited CEC Files are available. This e-mail will also provide step by step instructions for setting up the quarterly CEC System.

These steps are detailed below:

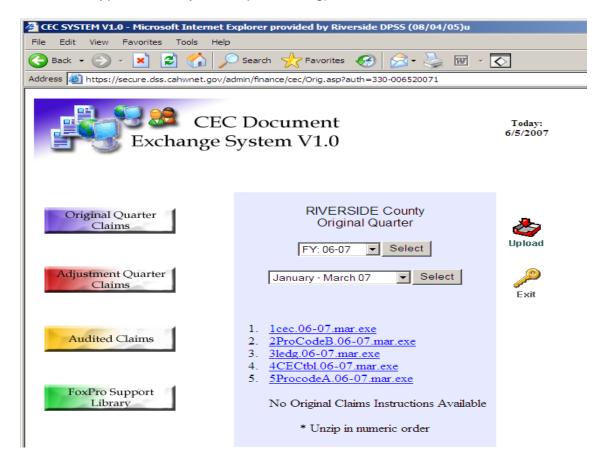
12. In your internet browser type in the following link and press enter:

http://www.cdsscounties.ca.gov/admin/finance/cec/



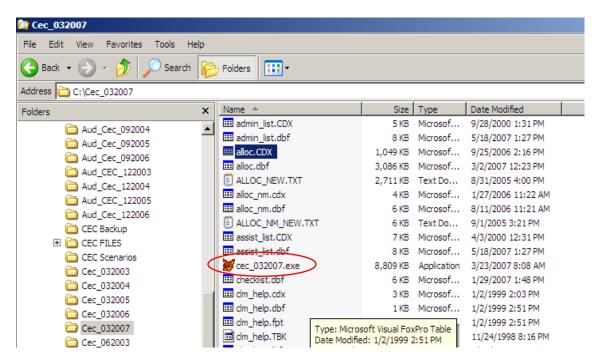
- 13. In the drop-down menu that displays "ALAMEDA", find your county's name and click on it so that the name stays visible.
- 14. In the input field directly above the drop-down field, type your county name (this field is case sensitive and must be typed exactly as displayed in the field below).
- 15. Click the "Submit Query" button.

- 16. On the left of the screen, click on the appropriate claim type (Original or Adjustment) being processed.
- 17. In the drop down menu that appears on the screen, select the appropriate fiscal year and then click the "Select" button.
- 18. Another drop-down menu will appear below, select the appropriate quarter and then click the "Select" button. Three or five files will then appear below the drop-down menu (the number of files that appear depends on the type of claim you are processing).



- 19. Click on the file named "1cec.YY-YY.mo.exe".
- 20. A dialog box will display prompting the file to be "run" or "saved". Save the file to a location of your choice (such as your c:\ drive or desktop).
- 21. Repeat steps 8 and 9 for each of the files listed (files 2 thru 5).
- 22. Exit and close out of the Extranet.

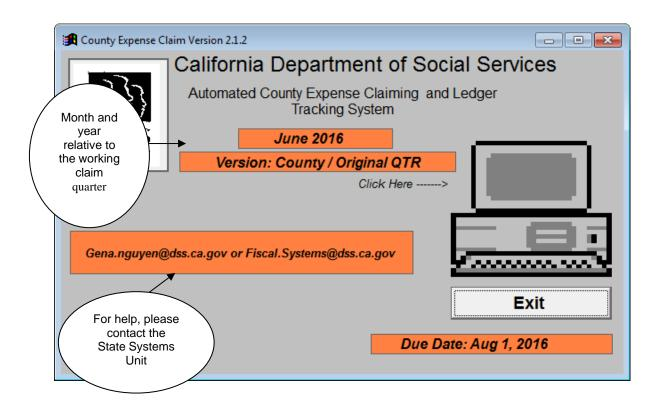
- 23. Using Windows Explore, find the files that were just saved.
- 24. Double-click on the first file (named "1cec.YY-YY.mo.exe"). The file is in a self-extracting format, and the correct path (for example c:\Cec_032007) is defaulted in the WinZip window.
- 25. Click on "unzip" and the files will automatically unzip to the proper location.
- 26. Repeat steps 13 and 14 for each of the files saved (files 2 thru 5).
- 27. Using Windows Explore, open the folder that was just created (for example c:\Cec_032007) and locate the exe file.

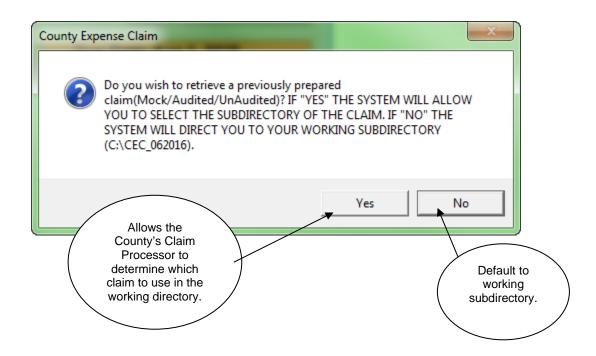


- * NOTE: An alternative to steps 8 and 9, is to select "run" instead of "save", and then just unzip each file to the defaulted locations directly from the website.
- * NOTE: The appropriate location for each of the unzipped files are as follows:

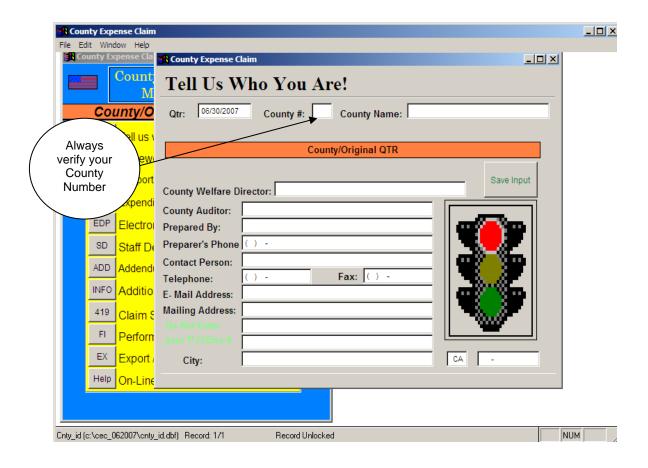
1cec.YY-YY.mo.exe (c:\Cec_QQYYYY)
2procodeb.YY-YY.mo.exe (c:\ProCodes)
3ledg.YY-YY.mo.exe (c:\Ledgers)
4cectbl.YY-YY.mo.exe (c:\Cec_QQYYYY)
5procodea.YY-YY.mo.exe (c:\ProCodes)

Welcome Screen



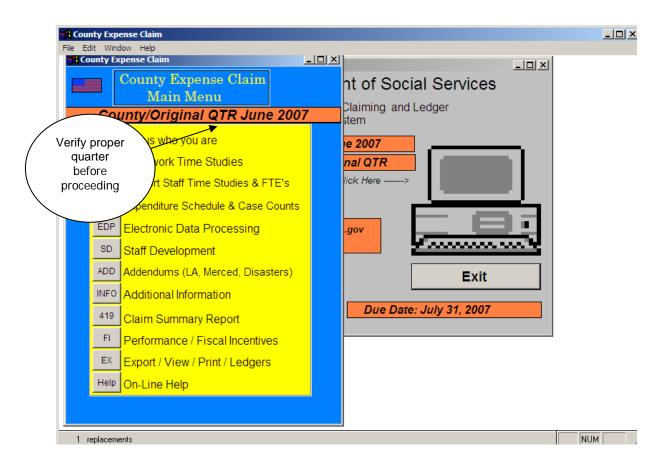


Tell Us Who You Are Input Screen



This screen must be completed first.

CEC Main Menu



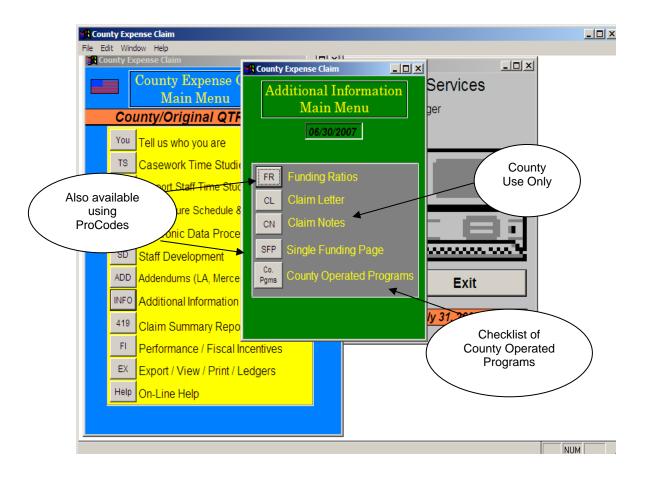
DFA 325.5 Expenditure Certification for the County Welfare Department Expense Claim (CEC)

The DFA 325.5 summarizes the quarterly County Agency expenditures, classified as Allowable and Extraneous. Allowable costs are allocated and direct charged through the CEC, as described in this manual. Extraneous costs are not allocated through the CEC and are not claimable as a welfare administration cost. Extraneous costs have other funding mechanisms outside the CEC; however, the costs must be reported for reconciliation purposes.

The DFA 325.5:

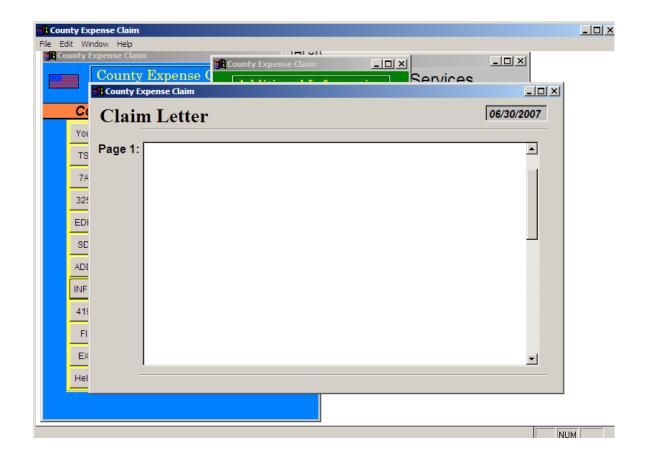
- Identifies the county and claiming quarter.
- Displays the Total Allowable Welfare Costs as reported on the DFA 325.1.
- Displays the Total Extraneous Costs as reported on the DFA 325.1.
- Provides for the approved signatures of the County Welfare Director and County Auditor (or designees), certifying that the claimed costs have been expended and are allowable in accordance with rules and regulations.
- Identifies the county contact person and their telephone number.
- Displays the total costs by funding sources, including federal, state, health, and county. These costs are transferred from the Grand Total lines of the CEC DFA 327.5's Welfare Program Funding pages and the CEC Staff Development Cost Summary and Funding pages (DFA 327.4 A-E).

Additional Information Main Menu



*Hint: See program code list "ProCodes" in this document for further information regarding ProCodes.

Claim Cover Letter Input Screen



Claim Cover Letter

A Claim cover letter is only <u>required</u> for the September (1st Quarter) claim and for all adjustment claims.

The Claim cover letter is enclosed with each CEC and should include the following:

- □ **Total Allowable Welfare Costs:** The amount reported on the DFA 325.5 (Certification page).
- □ **Total Extraneous Costs:** The amount reported on the DFA 325.5 (Certification page).
- Total Fiscal Incentives claimed.
- Date claim files were sent to County Systems Unit.
- □ Date the signed claim letter and Certification page (DFA 325.5) were emailed to CDSS (csystems@dss.ca.gov and cec@dss.ca.gov).
- County contact person and phone number.
- For the September (1st Quarter) claim only Include the budget units identified in the County Cost Allocation Plan (CCAP) and approved by the State Controller's Office (SCO). For more information see CFL 97/98-26, dated October 15, 1997.
- For Adjustment Claims Provide an explanation for any significant fluctuations on the DFA 325.1 (Expenditure Schedule) between the adjustment and the original claims. A 15 percent change (either positive or negative) within any of the claiming categories is considered a significant fluctuation.

Claim Letter Example

December 19, 20xx

Attention:

Enclosed is (Name of County) County's Adjusted Expense Claim for the quarter ending March 31,20xx. The adjusted Claim "Total Allowable Welfare Costs" reported were \$60,000,000, an increase of \$500,000. The total "Extraneous Costs" reported is \$5,000,000.

The March 20xx adjustment included the corrected payroll distribution of salaries. Total Support Staff costs decreased \$65,000, EDP Developmental costs increased \$70,000 and M&O costs decreased \$100,000 with the correct redistribution of salary and programming costs.

Direct costs increased \$50,000 when it was discovered that a number of items previously charged as other operating costs were clearly identified as direct costs.

Claim files were uploaded to Systems on December 19, 20xx.

A fax copy of this signed Claim letter and signed Certification page (DFA 325.5) was sent December 19, 20xx to County Admin Claims Unit.

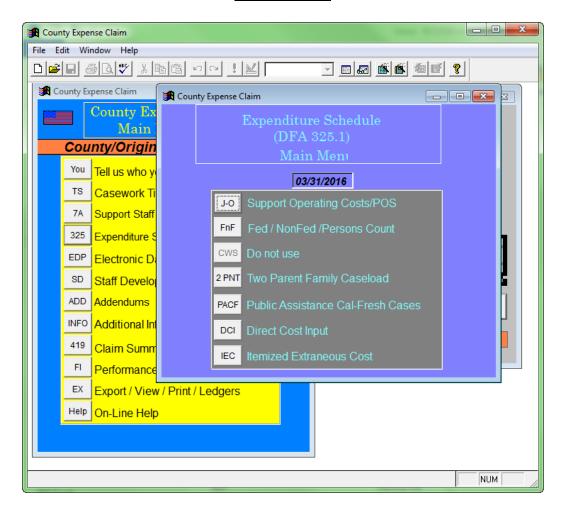
If you have any questions, please contact Joe Smith, Supervising Accountant, Department of Public Social Services; Fiscal Office at (555) 555-5555.

Sincerely,

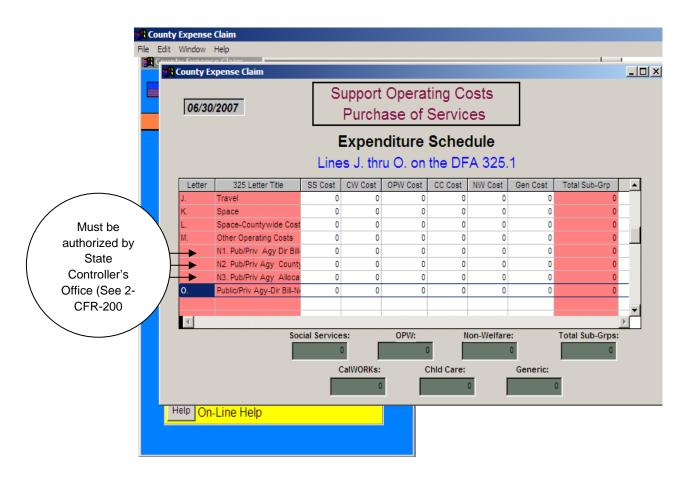
Jane Doe DPSS Deputy Director

JS:JD Enclosures

DFA 325.1 Expenditure Schedule Main Menu

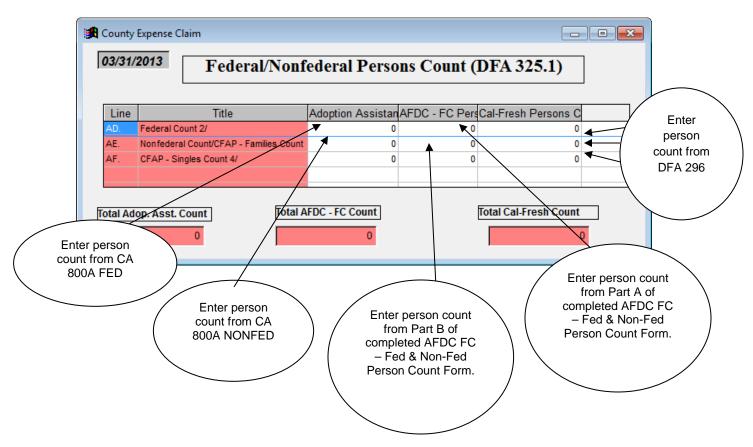


Support Operating Costs Purchase of Services Input Screen



Source Documents: County financial records of overhead expenditures

Federal/Non-Federal Persons Count Input Screen



*Note: Although the column names within this input screen refer to "case counts", person counts are used for the federal/nonfederal and CFAP counts.

Counties should refer to CFL 12/13-24 when compiling case count data. This CFL is the single source authority on the "Federal/Non-Federal Persons Count" within the CEC.

ADOPTION ASSISTANCE COUNTS

The Adoption Assistance Person Counts are obtained by using information from the "Adoptions – Federal and Non-Federal Persons Count" Form (attachment in CFL 15/16-08). A sample of this form can be found on page 25. Additionally, this form must be submitted each quarter with your CEC.

Line AD. Federal Count 2/

Person count is obtained from the CA 800A FED under Aid Code 03.

Line AE. Non Federal Count/CFAP-Families Count

Person count is obtained from the CA 800A NONFED under Aid Code 04.

AFDC - FOSTER CARE COUNTS

The Foster Care Person Counts are obtained by using information from the "AFDC Foster Care – Federal and Non-Federal Persons Count" Form (attachment in CFL 12/13-24). A sample of this form can be found on page 24. Additionally, this form must be submitted each quarter with your CEC.

Line AD. Federal Count 2/

Person count is obtained from the CA 800 FC FED under Aid Code 42 & 49. Only Emergency Assistance cases that are pending approval of a placement for no more than four months can be included in the federal count.

Line AE. Non Federal Count/CFAP-Families Count

Person count is obtained from the CA 800 FC NONFED under Aid Code 40 & 43. Non-related legal guardian cases must be excluded when calculating this ratio; as activities performed related to these cases are time studied to a specific TSC.

Person count is obtained from the CA 800A Fed under aid code type 5K. All 5K cases, with the exception of cases pending approval of a placement for no more than four months, should be counted as non-federal. For further information on what type of cases can/cannot be included please check pertinent CFL's.

CALFRESH DATA

The CalFresh Persons Count is obtained by using information from the CalFresh Program Monthly Caseload Movement Statistical Report (DFA 296).

Line AD. Fed Count 2/

Person count is obtained from cell 80.

Line AE. Nonfederal Count/CFAP-Families Count

Person count is obtained by adding cells 82 & 87.

Line AF. CFAP – Single Count/4

Person count is obtained by adding cells 81 & 86.

*Hint: When entering person counts add all 3 months together to determine the quarter total.

Source Documents:

CFL 12/13-24 AFDC Foster Care – Federal and Non-Federal

Persons Count Form

CA 800A FED Summary Report of Assistance Expenditures

Adoption Assistance, Emergency Assistance-General Assistance, Emergency Assistance-Foster Care, & Refugee Cash Assistance /

Federal

CA 800A NONFED Summary Report of Assistance Expenditures

Adoption Assistance Program / NonFederal

CA 800 FC NONFED NonFed Foster Care and Seriously Emotionally

Disturbed Children (SED)

CA800 FC FED Summary Report of Assistance Expenditures /

Foster Care and Foster Care-SB 163 / Federal

CA 800 FC (ECF Temp) FED Summary Report of Assistance Expenditures

Foster Care – Extended Foster Care (EFC)

Federal

CA 800 FC (EFC Temp) NONFED Summary Report of Assistance Expenditures

Foster Care – Extended Foster Care (EFC)

NonFederal

DFA 296 CalFresh Program Monthly Caseload Movement

Statistical Report

CFL No. 18/19-81 Page Four

Attachment I California Department of Social Services AFDC Foster Care - Federal and Non-Federal Persons Count

| COUNTY NAME: | | PROBATION CASES INCLUDED? (Indicate YES or NO in next box. If NO, county must submit a | | | | |
|-----------------|---|---|--|-------------|---------------|---------|
| Part A | Quarter (enter month and | separate template with pro | oation cases | | | |
| FaltA | Quarter femon month and | | Persons Count | | | |
| Item No. | Title IV-E eligible cases | Source of Persons Count | Month 1 Month 2 Month 3 | | Quarter Total | |
| 1 | Total federally eligible placements (Aid Codes 42 and 49). | CA 800CCR_FED; CA 800CCR_18+_FED; and RBS FC/EFC FED | | | | 0 |
| 2 | Total Emergency Assistance (EA) cases paid for federally eligible children placed with an unapproved relative for no more than four (4) months (Aid Code SK). | ELIGIBLE PORTION OF CA 800CCR_FED & RBS FC/EFC FED | | | | 0 |
| 3 | Total EA cases paid for federally eligible children in an approved temporary or emergency placement, pending approval of relative, for no more than four (4) months (Aid Code SK). | ELIGIBLE PORTION OF CA 800CCR_FED & RBS FC/EFC FED | | | | 0 |
| 4 | Total foster care cases paid with all-county funds for children who are placed with an unapproved relative for no more than four (4) months. | | | | | 0 |
| 5 | Total of all other federally eligible cases paid with pass through Supplemental Security income funds. | | | | | 0 |
| Other Ad | Justment (le: duplicate person count), please explain below: | | | | | 0 |
| | | | | | | |
| | Title IV-E | Eligible Cases Totals: | 0 | 0 | 0 | 0 |
| Part B | | | | | ons Count | |
| Item No. | Non-Title IV-E cases | Source of Persons Count | Month 1 | Month 2 | Month 3 | Quarter |
| | | CA 800CCR_NONFED; | | | | Total |
| 6 | Total non-Title IV-E placements (Ald Codes 40 and 43). | CA 800CCR_18+_NONFED; and RBS FC/EFC NONFED | | | | 0 |
| 7 | Total EA cases paid for children placed with an unapproved relative for more than four (4) months or EA cases placed with a NonRelated Extended Family Member (NREFM), pending Title IV-E approval of the caregiver (Aid Code 5K) | ELIGIBLE PORTION OF CA 800CCR_FED and RBS FC/EFC FED | | | | 0 |
| 8 | Total EA cases paid for children placed in an approved placement but the children were determined non-federally eligible. (Aid Code SK) | ELIGIBLE PORTION OF CA 800CCR_FED and RBS FC/EFC FED | | | | 0 |
| 9 | Total Foster Care cases paid with all-county funds for children who are placed with an unapproved relative for more than four (4) months or EA cases placed with a NREFM, pending approval of the home. | approved relative for more than four (4) months or EA cases placed with a | | | | 0 |
| 10 | Total of other Foster Care cases paid with all-county funds (i.e., Permanently Residing Under the Color of Law [PRUCOL], children placed with relatives, undocumented child with no PRUCOL, etc. This may include aid codes SX or 45, etc.). | | | | | 0 |
| 11 | Total of all Non-EA-TANF eligible cases claimed on the EC Funding tab within the CA 800CCR workbook (Ald Code SL) | CA 800EC FUNDING | | | | 0 |
| Other Ad | Other Adjustment (ie: duplicate person count), please explain below: | | 0 | 0 | 0 | 0 |
| | | | | | | |
| | Non-Title IV-E Cases Totals | | | 0 | 0 | 0 |
| | Total of ALL Cases: | | | | | 0 |
| Non- | Non-Fed Ratio (total of Non-Title IV-E cases less non-dependent Non-Related Legal Guardian (NRLG) cases/total of ALL cases(): #DIV/01 | | | | 0 | |
| | <u>Fed Ratio</u> (1 - Non-Fed Ratio): | #DIV/01 | Loss Non-dependent NRLG oases (per section C of CFL No. 16/18-48): | | | |
| | | | Total | Non-Title I | V-E Cases | 0 |

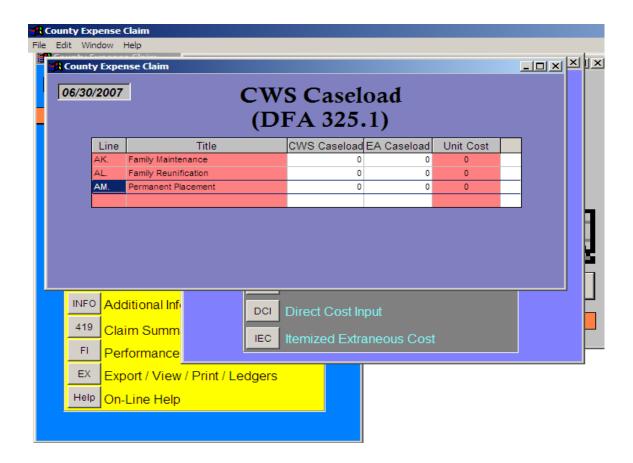
Please refer to County Fluxal Letter 15/16-66 for further instructions on how to complete this template.

Res. 6/2019

| COUNTY: | | PROBATION CASES INCLUDEDT: | | | | | | | |
|-----------|--|---------------------------------------|---------------|---------------|------------|------------------|---------------|---------------|--|
| PART A | | | Quarter: | | | | | | |
| 1 2031 17 | | Persons C | Persons Count | Persons Count | | | Persons Count | Persons Count | |
| item No. | Title IV-E eligible cases | Source of Persons Count | Month 1 | Month 2 | Month 3 | Quarter Total | | | |
| 1 | Total federally eligible placements (Aid Codes 03 and 07) | CA 800A FED & EFC 18+NMD Temp | | | | 0 | | | |
| 2 | Other Adjustment (le: duplicate person count), Please Explain; | | | | | 0 | | | |
| | | TOTAL: | 0 | O | 0 | 0 | | | |
| PARTB | | · · · · · · · · · · · · · · · · · · · | | Per | sons Count | | | | |
| ltem No. | Non-Title IV-E cases | Source of Persons Count | Month 1 | Month 2 | Month 3 | Quarter Total | | | |
| 3 | Total non-Title IV-E placements (Aid Code 04) | CA 800A NONFED | | | | 0 | | | |
| 4 | Other Adjustment (ie: duplicate person count), Please Explain: | | | | | 0 | | | |
| | | TOTAL: | 6 | 0 | 0 | 0 | | | |

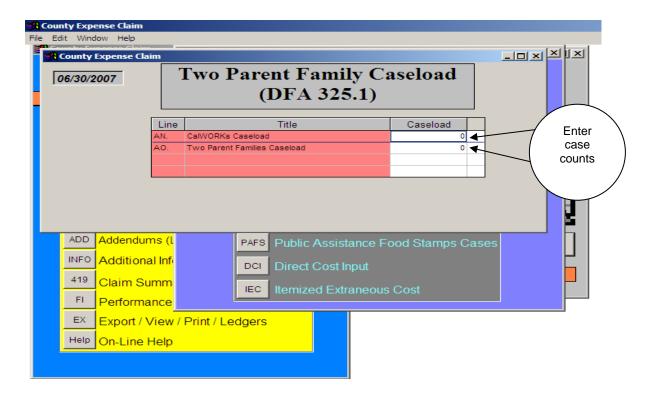
| Non-Fed Ratio (total of non-Title IV-E cases /total of all cases): | #DIV/01 | |
|--|---------|--|
| Fed Ratio (1 - Non-Fed Ratio): | #DfV/0) | |

CWS Caseload Input Screen



Note: This input screen is no longer used by counties. Per CFL 09/10-66, counties will no longer report EA cases on the CEC effective July 1, 2010.

Two-Parent Family Caseload Input Screen



Counties should refer to CFL 02/03-68 when compiling case count data. This CFL is the single source authority on the "Two Parent Family Caseload" within the CEC.

The Two-Parent Family Caseload is obtained by using information from the CalWORKs Caseload Movement Report (CA 237 CW). All of the information comes from the section that identifies total cases open during the month (must add both cases received and other cases).

Line AN. CalWORKs Caseload

Caseload is obtained by adding all the cells on Line 8 (total cases open during the month).

Line AO. Two-Parent Family Caseload

Count is obtained from the Two Parent Families cell on Line 8.

The reasoning being that all the cases in these cells are CalWORKs Cases and Cell 54 is only Two-Parent Families.

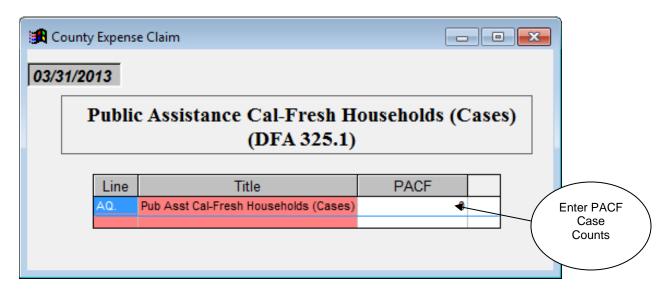
Line AP. Two-Parent Family Ratios

No input is required as the ratios are automatically calculated within the CEC template and can be found on the DFA 325.1 Report (page 2).

*Hint: When entering case counts add all 3 months together to determine the quarter total

Source documents: CA 237CW CalWORKs Caseload Movement Report

Public Assistance CalFresh (PACF) Household (Cases) Input Screen



The Public Assistance CalFresh (PACF) caseload is obtained by using information from the CalFresh Program Participation and Benefit Issuance Report (DFA 256). All of the information comes from Line 1 (number of households) Public Assistance.

Line AQ. Public Assistance CalFresh (PACF) Caseload

Public Assistance caseload is obtained by adding total number of households for Fed, Fed/State, and State.

Line AR. Public Assistance CalFresh (PACF) Ratio

No input is required as the ratios are automatically calculated within the CEC template and can be found on the DFA 325.1 Report (page 2).

*Hint: When entering case counts add all 3 months together to determine the quarter total.

Source documents: DFA 256 CalFresh Program Participation & Benefit

Issuance Report

DFA 325.1 County Expense Claim – Expenditure Schedule

The DFA 325.1 summarizes the agency's expenditures for the quarterly claiming period. First, expenditures are summarized at the function level (Social Services, CalWORKs, Other Public Welfare, Child Care, NonWelfare and Generic). Then, the expenditures are summarized at the cost pool level (Casework Costs, Support Staff Costs, Support Operating Costs/Purchase of Service, EDP Costs, Staff Development Costs, and Direct Costs). The DFA 325.1 – Expenditure Schedule and the DFA 55 – Casework Time Study and Salary Distribution are the key reports that allocate costs in the CEC.

Page 1 of the DFA 325.1

- Casework Costs: Represents the salary and benefits of the caseworker as they perform activities for their clients. Casework costs are displayed by cost pool. The casework costs are originally entered on the DFA 55 and costs are summarized to the functional level on the DFA 325.1.
- Support Staff Costs: Represents the salary and benefits of the support staff and are summarized into three components: General Administration, Program Administration, and Clerical. Within each of the three components, costs may be allocated to the function, or direct-to-program level, as specified in the County's Support Staff Time Reporting Plan (SSTRP). The SSTRP is optional for the 18 small counties. Support Staff Costs reported to the function level are distributed to the program level based on the casework time study ratios from the DFA 325.1 to allocate costs.

The Support Staff Costs are originally entered on the DFA 7A and DFA 7B and are summarized by function on the DFA 325.1.

- Support Operating Costs/Purchase of Service: Represents the expenditures associated with operating the county agency. Expenditures in this cost pool are displayed as travel, space, other operating costs, purchase of service, including Countywide Cost Allocation Plan (CCAP) and non-CCAP costs. Typically, support operating costs are entered on this page, however some counties have chosen to direct charge these costs to specified programs. In order to direct charge support operating costs, counties must submit a letter of intent to CDSS Fiscal Policy Bureau. For more information on this policy, please reference County Fiscal Letter (CFL) 00/01-78, dated May 21, 2001.
- □ **EDP Costs:** Represents the salary and benefits of all EDP staff and the cost of operating the EDP unit/office. EDP costs consist of two categories: Developmental Projects and Maintenance & Operation costs. Costs are

summarized on the DFA 325.1 by function. EDP costs are entered on numerous pages (DFA 325.1A series) of the CEC, dependent upon what type of cost it is.

- □ Staff Development: Represents the salary and benefits of all staff development staff and the cost of operating the staff development office. Expenditures in this cost pool are displayed in two categories: Personal services/Operating costs and Purchase of Service/Direct Cost of Trainees. Staff development costs are originally entered on the DFA 325.1C, funded on the DFA 327.4A-E and summarized on the DFA 325.1.
- Direct Costs: Expenditures in this cost pool are directly identified to a program via a six digit Program Identifier Number (PIN) code. However, once the costs reach the DFA 325.1, the costs are displayed at the function level. The detailed expenditures are on the DFA 325.1B Direct Cost Input Schedule.
- Sub-Total Allowable Welfare Cost: Total of all the cost pools by function.
- Performance Incentives: Performance Incentives are funds that are earned by individual counties based upon certain program performance criteria. Counties elect when to use incentive funds for program reimbursement.
- □ **Total Allowable Welfare Costs:** The total displays all welfare costs, net of performance incentives.
- Extraneous Costs (Summarized): Extraneous costs are County Agency expenditures not reimbursable via the CEC. As such, they are not allocated through the claim. Some extraneous costs may have reimbursement available under other claiming processes (grants, etc.) while others have no funding mechanism at all, except through the county budget. A detailed listing of extraneous costs appears on the DFA 325.1 as an addendum.

Page 2 of the DFA 325.1

- Casework (Total Paid Casework) Hours/Observations: Data on this line summarizes time study hours by function from the DFA 55. Total function hours are used to calculate total function casework ratios.
- Casework Ratios: The casework ratios are used to allocate the generic, caseworker, support staff, and other operating costs back to the function level.

Casework time study ratios are derived by dividing the total of each function's casework time study hours (DFA 325.1 page 2, Line AB) by the total of all the functions casework hours.

Caseworkers' salary, Support Staff salary and Other Operating Costs are allocated to the functions based on Casework ratios. Casework ratios are comprised of the allocable hours by programs in each function and further allocation at the program level is done by the ratio of each program.

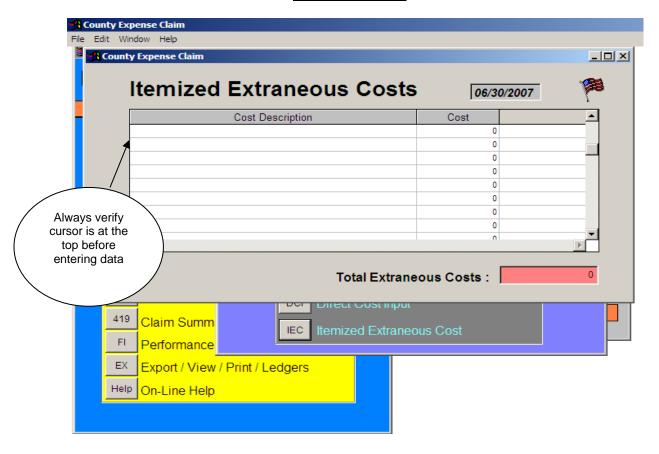
□ Federal/Non-federal Persons Counts: Refer to the federal and nonfederal data and resultant ratios. These lines are used to determine the proper amount of federal reimbursement for the Adoptions Assistance, AFDC-FC, and CalFresh programs. The Federal government will not reimburse states/counties for costs incurred for non-federally eligible persons served in these programs, nor for state run programs such as the California Food Assistance Program (CFAP). The ratios are applied to specified program codes in the CEC and that portion of the total is taken out and shifted to another program code.

Case counts and corresponding ratios are also determined for the following categories:

- CalWORKs Case Two-Parent Family
- CalFresh Cases receiving public assistance.
- Total Salaries and Benefits: The total salary and benefits of each Casework cost pool.

*Hint: Per CFL 07/08-31, the CA 800 Assistance Claim must be the single data source for obtaining all caseload data.

Extraneous Costs Input Screen



Source Documents: County financial records of extraneous costs

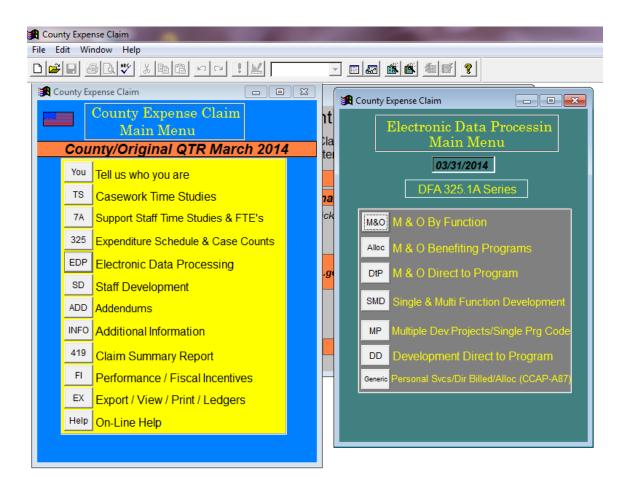
Extraneous

This section of the CEC is used to report expenditures of the County Agency that cannot be allocated through the CEC, are unallowable for state and federal financial participation, or reimbursed from another funding source. These costs may include:

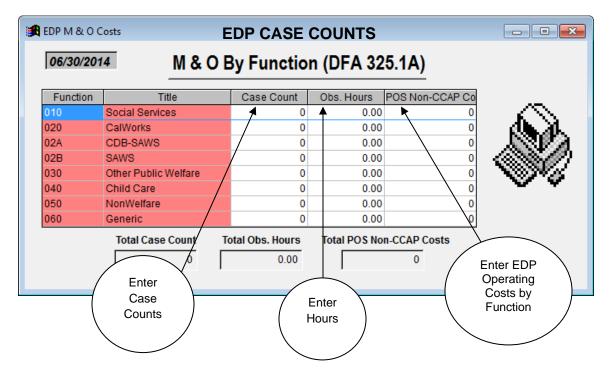
- Financing/Interest Costs:
 - a) Interest on borrowed capital or the use of a governmental unit's own funds.
 - b) Financing costs (including interest) on otherwise allowable costs of equipment incurred and paid prior to September 1995.
 - c) Financing/interest costs are subject to the condition outlined in OMB (Office of Management & Budget) Circular A-87, Attachment B, Item 26, subsection b.
- □ The portion of a lease payment for a capitalized asset, such as buildings or equipment, which is in excess of depreciation or use allowance;
- Costs unallowable for reimbursement under federal cost principles, including local government expenses, legislative expenses, fines, penalties, and entertainment expenses;
- Interest or reserve account contributions included in billings from county internal service funds;
- Costs of supportive services which are not issued to clients in the quarter,
 e.g. bus passes;
- Costs claimed via a monthly claim/invoice process, e.g. Interim Statewide Automated Welfare System (ISAWS), California Welfare Integrated Network (CalWIN).
- Grants or contracted services paid by a different source.

CFL 01/02-36 California County Welfare Department (CWD) Cost Allocation Plan (CAP) 2001/2002 Fiscal Year (FY)

DFA 325.1A Electronic Data Processing (EDP) Main Menu



EDP M & O Function Input Screen



The Electronic Data Processing (EDP) case counts are the quarterly total of cases processed on an EDP system by benefiting function. The case counts are for the following functions: Social Services, CalWORKs, Other Public Welfare, Child Care, and Non Welfare.

Total active cases for each function are entered on the M & O by Function Screen.

Case counts are from county records; below is a sample of the types of cases to include.

Case counts for Social Services may include the following:

Families and Children referred to CWD Children in Out-of-Home Placement Emergency Response Children referred to Investigation IHSS Cases

Case counts for CalWORKs may include the following:

CalWORKs Cases (CW 237)
Welfare to Work Individuals (WtW 25)
Fraud Cases

Case counts for Other Public Welfare may include the following:

Refugees

Seriously Disturbed Children

Adoption Assistance

Foster Children

Medi-Cal Cases

GA Cases

CalFresh – NonAssisted (CalFresh) Cases

Fraud – (other than CalWORKs)

Case counts for Child Care may include the following:

Stage One Child Care Cases

Case counts for Non Welfare may include the following:

Non Welfare Cases

*Hint: When entering case counts, you may use either method of; 1) adding all 3 months to determine total, or 2) enter mid-month totals. **Whichever method you use, you must be consistent.**

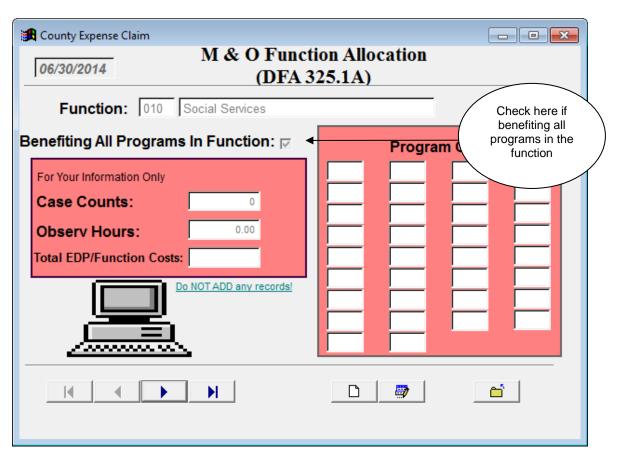
*Hint: When entering hours for any EDP staff, you must enter the total hours for all three months in the quarter, as specified in the Quarterly Time Study Instructions.

Source documents: County caseload counts of active cases

DFA 10 EDP Time Study

County financial records of EDP costs

M & O Function Allocation Input Screen



*Hint: If it benefits all programs within the function, check (4) the box and

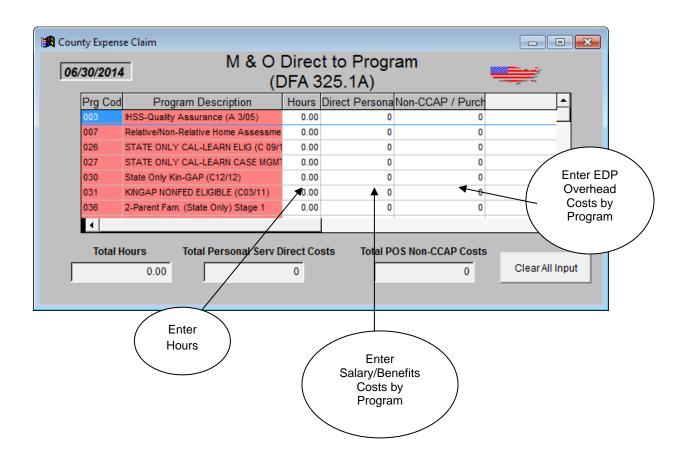
save. If it does not benefit all programs, you must enter the

appropriate benefiting codes and save.

**Hint: If there are no caseworker hours to a program code, the program

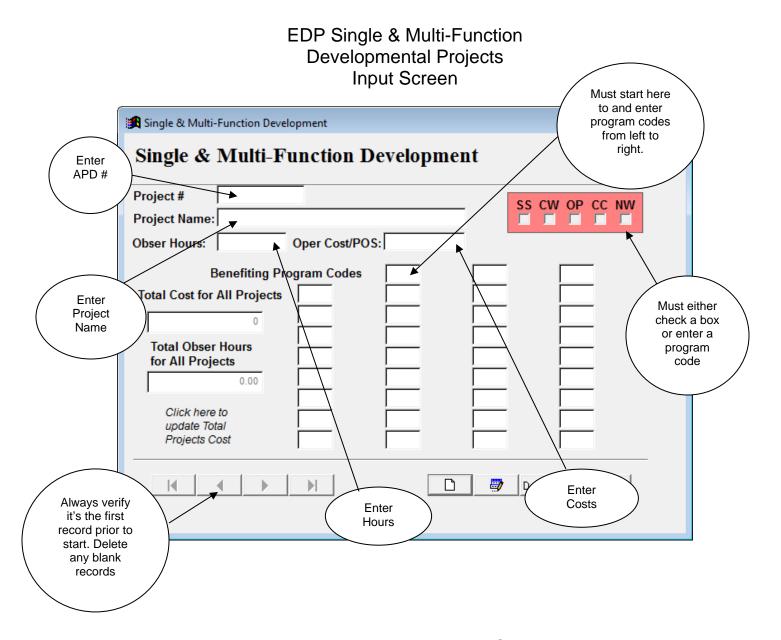
will not draw any costs.

EDP M & O Direct to Program Input Screen



*Hint: Hours are for informational purposes only. Direct Personal Service costs must be determined outside the claim prior to input.

Source documents: County financial records of EDP costs



*Hint: Replacement costs are entered as M & O costs, not developmental

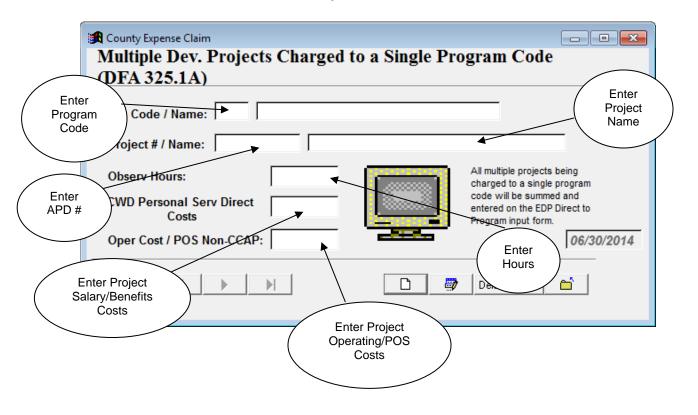
costs.

**Hint: Use the arrows to verify input.

Source documents: County financial records of EDP costs

HHSDC Advanced Planning Document (APD)

EDP Multiple Developmental Projects Charged to a Single Program Code Input Screen

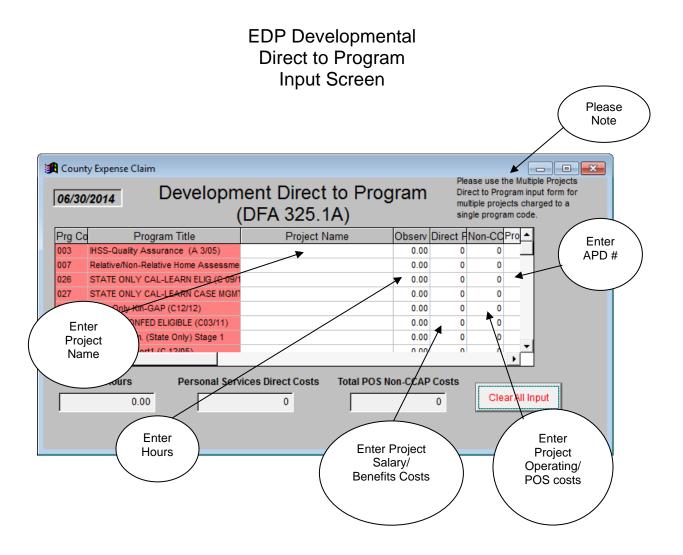


*Hint: Hours are for informational purposes only. Direct Personal Service costs must be determined outside the claim prior to input.

Source documents: County financial records of EDP costs

County payroll records regarding salaries and benefits

HHSDC Advanced Planning Document (APD)



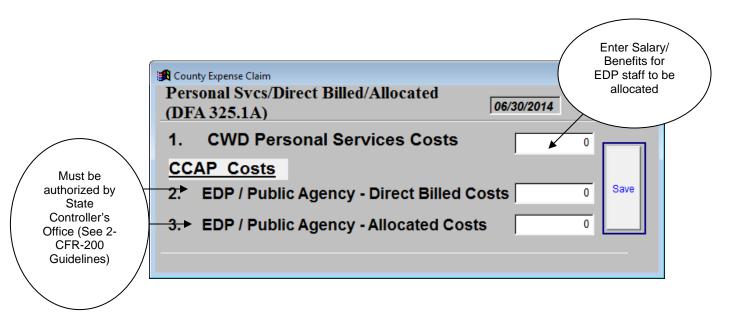
*Hint: Hours are for informational purposes only. Direct Personal Service costs must be determined outside the claim prior to input.

Source documents: County financial records of EDP costs

County payroll records regarding salaries and benefits

HHSDC Advanced Planning Document (APD)

EDP Personal Services Direct Billed and Allocated Input Screen



Source documents: County payroll records regarding salaries and benefits

DFA 325.1A EDP Cost Detail Schedule

The DFA 325.1A is a report of EDP expenditures displayed in two major groupings: **M**aintenance and **O**perations (M & O) and Developmental Projects. Within those two groups, provisions are made for M & O and Developmental Project direct costs. Provisions are also made for single and multifunction developmental project costs. Each of the above groupings and sub-groupings will be discussed below.

1. Maintenance and Operations (M & O)

This group is shown in the first section of the DFA 325.1A. Although a significant portion of costs under M and O are allocated to program or function via case count ratios (discussed below), certain costs that can be identified to a function are claimed accordingly. For example, personal service costs are allocated to function based on EDP staff time study ratios to that function. Also, operating costs that can be identified to a benefiting function are also claimed accordingly. Those costs that cannot reasonably be identified to a benefiting function are claimed as generic and allocated to function via case count ratios. Such costs are subsequently allocated to program based on caseworker time study ratios.

M and O costs are displayed in two groupings on the DFA 325.1A. The first group includes personal services and operating costs that are either generic or identified to specific program(s)/function(s). The generic costs are allocated to program(s)/function(s) based on the quarterly case counts reported in columns labeled Case Counts and Case Counts Ratio. Personal service costs are either identified as generic, or to specific program(s)/function, based on EDP staff time study hours/ratios. Those personal service costs identified directly to program(s)/function are claimed accordingly. Generic personal services costs are allocated to functions, along with the operating costs, via the case count ratios. Caseworker time study ratios allocate these costs to programs.

The second group of M and O costs are those that are claimed to a specific three-digit program code. Such costs are direct charged to a program. They are not allocated to a program through the use of the time study ratios. These costs are subsequently reported on the DFA 327.2 series to the program codes listed on the DFA 325.1A.

□ **Function Lines:** These lines are used to display the six function levels (e.g. Social Services, CalWORKs, Other Public Welfare, Child Care, NonWelfare, and Generic), plus Central Data Base-SAWS (CDB-SAWS) and SAWS.

- Quarterly Cases: Case counts for these groupings are displayed in the column labeled Case Counts, with the case count ratios established in the column labeled Case Counts Ratio. The case count ratios are used for allocating generic personal services and operating costs among these groupings.
- Quarterly Time Study Hours: Quarterly time study hours for EDP staff (personal services costs) are reported in the column labeled Quarterly Time Study Hours, with the respective time study ratios displayed in the column labeled Quarterly Time Study Hours Ratio.
- CWD Personal Services/Allocation: CWD personal service staff costs (EDP staff) are reported in this column.
- □ **CWD Operating Costs/Purchase of Service (POS) Non-CCAP:** Operating costs (Non-CCAP) are displayed in this column.
- CDB-SAWS and SAWS Redistribution: Redistributes CDB-SAWS and SAWS costs the CalWORKs and Other Public Welfare functions.
- Public Agencies/POS CCAP: This column displays CCAP costs.
- Reallocation of Generic EDP Costs: This column is used to reallocate generic costs (both personal services and operating costs) to the seven groupings (the five functions plus Central Data Base-SAWS and SAWS) based on the case count ratios established in the column Case Counts Ratio.
- Total EDP Costs: This column sums the costs reported in CWD Personal Services Allocation, CWD Operating Costs, Purchase of Service-Non-CCAP, CDB-SAWS & SAWS Redistribution, Public Agencies Purchase of Service-CCAP, and Reallocation of Generic EDP Cost.

M & O – Direct Cost

The five program functions are displayed on this portion of the report (e.g. Social Services, CalWORKs, Other Public Welfare, Child Care, and NonWelfare). Please note that "Generic" is not listed here, as these are projects in which the costs go direct to the program(s) that benefit from the system. Generic EDP is distributed to function based on the function case count ratios and then to program based on caseworker time study ratios.

- Program Code: This column is used to report the claiming program code for M & O – Direct Costs.
- □ **Time Study Hours:** Time study hours are reported here for information only. These hours are not used for allocating costs to programs here because the costs are claimed directly to program, via the three-digit program code.

- CWD Personal Services/Direct: EDP staff costs are direct charged here. The EDP personal service cost to be claimed to each program is calculated prior to claim input.
- CWD Operating Costs/Purchase of Service/Non-CCAP: Direct charged operating costs/purchase of service is reported in this column.
- Total EDP Costs: The direct costs for all projects in this category from columns CWD Personal Services Direct Cost and CWD Operating Costs/Purchase of Service-Non-CCAP are summed here.

2. Developmental Projects

The second section of the DFA 325.1A is dedicated to developmental projects. Developmental projects are separated into direct-to-program, multifunction (e.g. projects that benefit more than one function) and single function projects. Direct to program projects are listed separately from single and multifunction projects.

Developmental Projects/Direct Cost

The Developmental Project/Direct Cost section groups projects by benefiting functions (e.g. Social Services, CalWORKs, Other Public Welfare, Child Care, and NonWelfare). Each project is listed with a benefiting program code, project number, and associated costs.

- Program/Project Name: The names of approved projects are listed here.
- Program Code: The three-digit program code (provided by CDSS) is displayed here.
- Project Number: Project numbers (Advanced Purchase Document (APD) numbers assigned by Health & Human Services Data Center (HHSDC) for approval and claiming purposes) are reported here.
- Qtrly Time Study Hours Info Only: EDP staff project hours are posted here.
 Please note, the hours reported here are for information only.
- CWD Personal Services Allocation: EDP Staff costs are direct charged here. The EDP personal service cost to be claimed to each program is calculated prior to claim input.
- CWD Operating Costs/Purchase of Service/Non-CCAP: Direct charged operating costs/purchase of service is reported in this column.

Total EDP Costs: The direct costs for all projects in this category from columns CWD Personal Services Allocation and CWD Operating Costs/ Purchase of Service-Non-CCAP are summed here.

Developmental Projects – Single Function and Multifunction

The single and multifunction section of Developmental Projects lists projects and indicates the benefiting function(s) (e.g. Social Services, CalWORKs, Other Public Welfare, Child Care, and NonWelfare).

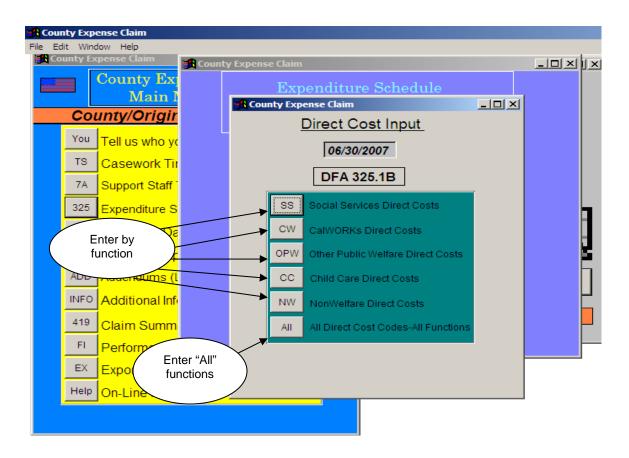
- Project name: Approved project titles are listed here.
- □ **Project Number:** Project numbers (APD numbers assigned by HHSDC for approval and claiming purposes) are reported here.
- □ **Function:** Functions are listed in this column (e.g. Social Services, CalWORKs, Other Public Welfare, Child Care, and NonWelfare.) Entries in this column identify the benefiting functions.
- □ **Time Study Hours/Ratios:** For projects listed, these columns are used for reporting time study hours and ratios.
- CWD Personal Services Allocation: Costs are calculated by using the EDP time study hours. Ratios are calculated by EDP staff time study hours and multiplied to the EDP personal services salary pool to derive at the personal services allocated cost by project.
- CWD Operating Costs Purchase of Service/Non-CCAP: Costs in this column have been specifically identified, prior to claim input, to the appropriate project.
- Total EDP Costs: The totals for columns CWD Personal Services Allocation and CWD Operating Costs Purchase of Service-Non-CCAP are summed here.

| pense Claim t Detail Sched ent Projects/Si me | | | | | | |
|---|-----------------|-------------|--------------|----------------|---------------------------|----------------------------|
| EDP – Cost Detail Schedule Development Projects/Single and Mu Project Name Number | | Form N | Form Number: | County Number: | | Quarter: |
| | Iti-Functions | DFA 323.1A | 9.1A | × | XXXX | 7 |
| | Functions to | i | | CWD Personal | CWD Personal CWD OP Costs | Total |
| | SS CW OPW CC NW | Study Hours | Ratio | Services | Non-CCAP | Cost |
| | | 2 | က | 4 | 5 | 9 |
| CWS/CMS 43019040000 | * | | | | 12,589 | 12,589 |
| | | | | | · | → CC 27 |
| | | | | | | 10 321.2 lor Allocation |

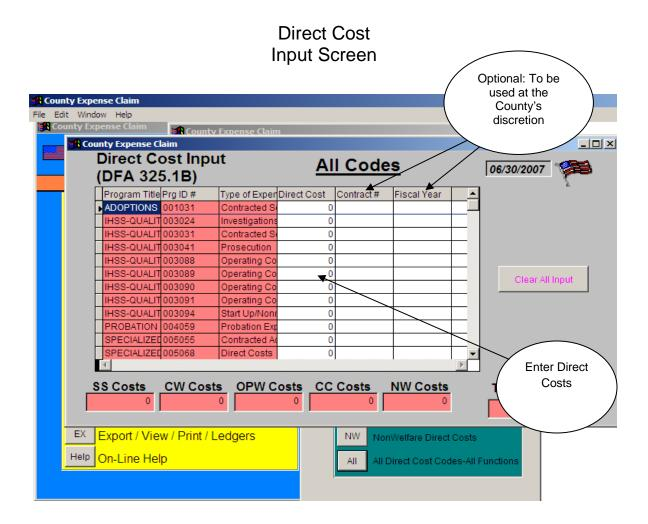
By project number the functions indicated with a Y are indications that project benefits that function.

You may go to any one of your quarterly claims to follow the programs.

DFA 325.1B Direct Cost Main Menu Input



Enter direct costs by function, or use the "All" to display all functions.



An annual Letter of Intent to Direct Charge expenditures to a **T**ype **o**f **E**xpense (TOE) code of 88-91, must be submitted by the 15th of the month prior to the start of the fiscal year or quarter of implementation. An example can be found on the following page.

**Hint: Move columns around to make input easier by using the drag and drop feature.

Note: If on an Adjustment Claim costs are moved from one 6-digit PIN to another, make sure to leave at least \$1 to the 6-digit PIN previously claimed to on the Original CEC. Do not leave the cost space blank or zero. If \$1 is not left in, it will throw costs off during the calculation of the claim.

REQUIRED MANUAL ADJUSTMENTS for PQCR

Pursuant to CFL 12/13-17; any county claiming direct costs to PQCR (PC 088) should take the following steps in allocating and claiming the costs:

Prior to inputting the costs into the CEC Template; the total costs should be divided between PC 088 and 828 according to the percentages in the PQCR methodology. The costs should then be entered to appropriate pin code accordingly.

While the percentages to be used for this methodology are fiscal year specific; below is an example based on the FY 12/13 percentages.

| Code | Program Name | Ratio | Program |
|------|--------------------------|--------|--------------------|
| 088 | Peer Quality Case Review | 0.6616 | Title IV-E |
| 828 | Non IV-E PQCR | 0.3384 | State General Fund |

^{*}Ratios identified above are specific to FY 12/13

Total costs to be claimed for PQCR = \$2,500.00

Divide the costs between PC 088 and PC 828 as follows:

Enter the costs into the DFA 325.1B as follows using the appropriate TOE code:

Source Documents: County financial records of direct expenditures

Example of a Letter of Intent to Direct Charge

[Insert Date]

Fiscal Policy Bureau Department of Social Services 744 "P" Street, MS 20-03 Sacramento, CA 95814

Attention Fiscal Policy Bureau:

SUBJECT: DIRECT CHARGE METHODOLOGY

This is to inform the California Department of Social Services, Fiscal Policy Bureau, of Riverside County's intent to continue our Direct Charge Methodology for identifying Support Operating Costs.

Any changes in our methodology for direct charging a specific operating cost to a function or program will be implemented beginning with the [Insert Fiscal Year and Quarter of Implementation].

We understand that a request to implement a new methodology is due prior to the quarter of implementation and that the chosen methodology must remain in effect until the end of the fiscal year. If we choose to discontinue the methodology, it must be done at the beginning of a new fiscal year by submitting a written document signed by our County Fiscal Officer, Director, or Representative with a designated signature on file with the CDSS. Riverside County also acknowledges that all State and Federal laws/regulations/guidelines with respect to claiming direct costs still apply.

If additional information is required, please contact [Insert Contact Name & Number].

| F1 1 | A - (1 | 1 |
|---------|------------------|-------|
| linsert | Authoring Signat | turej |
| [Insert | Title] | |
| [Insert | County] | |

Sincerely

DFA 325.1B Direct Cost Input Schedule

The DFA 325.1B is a report used to display costs directly claimed to specific programs. The number of lines/pages is dependent upon the number of direct costs entered (one per line). This page is used by the **C**ounty Expense **C**laim (CEC) to populate the aggregate Direct Cost information displayed on the DFA 327.3 to the three-digit program code level. The costs are summarized by function on the DFA 325.1 – Expenditure Schedule.

□ **Function #:** This identifies the function classification:

1= Social Services (SS)

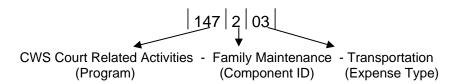
2= CalWORKs (CW)

3= Other Public Welfare (OPW)

4= Child Care (CC)

5= NonWelfare (NW)

Program ID#: A six-digit number that determines the program to which the cost is directly identified. This is referred to as the Program Identifier Number (PIN) code. The first three digits are the program code to which the costs will be claimed. The fourth digit refers to the component ID. The last two digits represent the Type of Expense (TOE) code. For example:



Direct Costs are costs not included in the allocation process. Direct Costs are costs made on behalf of the County Agency clients, or direct charged Support and Other Operating costs. Direct Cost entries on the DFA 325.1B are entered by PIN code by function.

- Program Title: Identifies the program title.
- □ **Type of Expense:** TOE classification denoted by the last two digits of the PIN code.
- □ **Direct Cost**: The cost of the service to be claimed.
- Program Subtotal: The sum of the program costs.

*Hint: Program subtotals will not print out when "All Reports" is selected during the printing process.

 Contract Number/Fiscal Year: The contract number and/or fiscal year are entered here, if applicable.

| State of Cal | ifornia Health | State of California Health and Human Services Agency | COUNTY | | | |
|---------------------------|--|--|--|---------------------------------|------------------------------|---------|
| County Exp Direct Cost | County Expense Claim Direct Cost Input Schedule | Φ | Form Number: DFA 325.1b | County Number: xx | Quarter: x/x/02 | ter: |
| Function Progr | Program ID # | Program Title | Type of Expense | Direct Program Cost Subtotal | Program Contract Subtotal | ract FY |
| | 155092 155093 155AAA | LICENSING/FOSTER FAMILY HOME LICENSING/FOSTER FAMILY HOME Subtotal | /Casework OT/CTO Costs 14,250 /Support Staff-OT/CTO 1,722 | | 15,972 | |

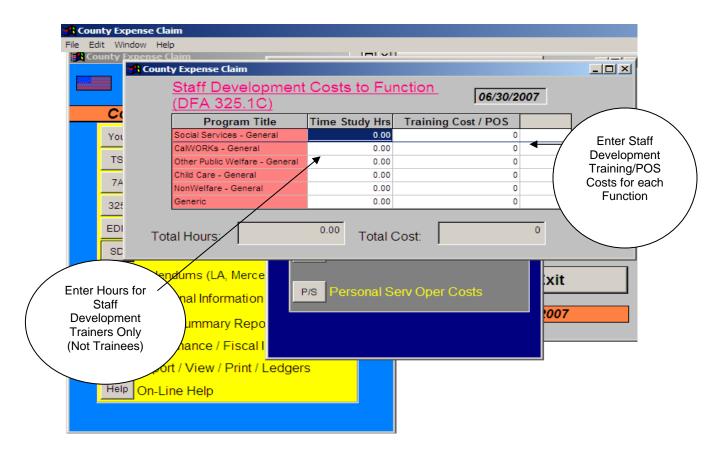
Enter on this page the direct cost for the applicable program identifier number. Charged at program level and not allocated. Program subtotal carried to the DFA 327.3's.

You may go to any one of your quarterly claims to follow the programs.

DFA 325.1C Staff Development Main Menu Input



Staff Development Costs to Function Input Screen



*Hint: When entering hours for Staff Development Trainers, you must enter the total hours for all three months in the quarter as specified in the Quarterly Time Study Instructions.

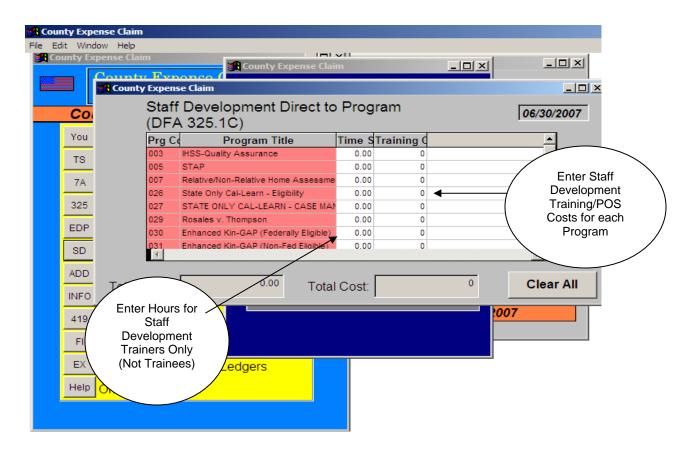
Source documents: County financial records of Staff Development costs

County payroll records regarding salaries and benefits

County Training Plan

DFA 10 Staff Development Time Study

Staff Development Direct to Program Input Screen



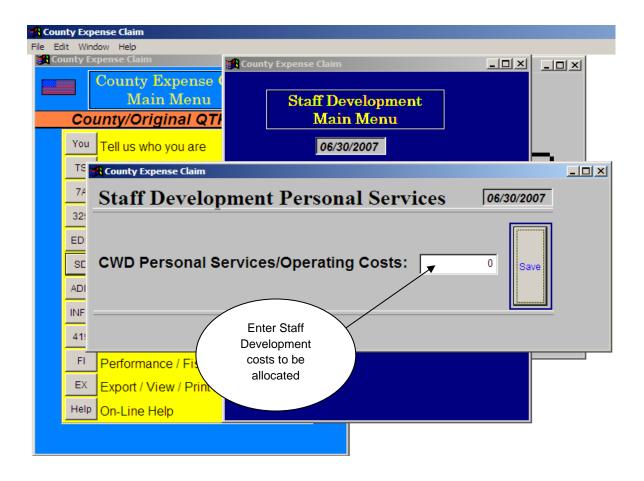
Source documents: County financial records of Staff Development costs

County payroll records regarding salaries and benefits

County Training Plan

DFA 10 Staff Development Time Study

Staff Development Personal Services Input Screen



Source documents:

County financial records of Staff Development costs County payroll records regarding salaries and benefits County Training Plan

DFA 325.1C Staff Development Detail Schedule

The Staff Development expenditures are displayed on the DFA 325.1C for personal services, operating costs, and the direct cost of trainees/purchase of services. The top of the DFA 325.1C display costs claimed at the function level (including Generic), while the bottom of the report displays those costs claimed direct-to-program. This information is used to populate the data on the DFA 327.4A-E pages and is summarized on the DFA 325.1 – Expenditure Schedule.

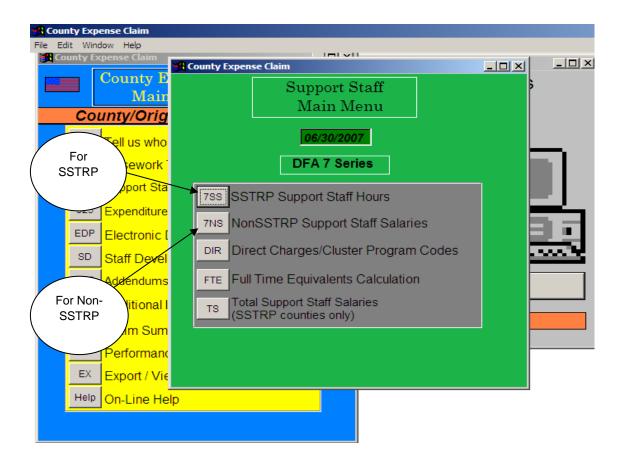
- Program Code: The three-digit program code is displayed in the direct-to-program section of the page.
- Program Description/Cost Distribution Level: The top section is used for displaying costs at the function level. The bottom section identifies those programs where training costs have been claimed direct-to-program.
- Time Study Hours/Observations/Ratios: Displays the time study hours and corresponding ratios for trainers.
- Personal Services and Operating Costs: This column displays the personal services and operating costs at the function and direct-to-program level for staff assigned to the Staff Development office.
- Direct Cost of Trainees/Purchase of Services: The salaries of trainees and purchase of service costs are displayed at the function and direct-to-program level.
- Reallocation of Generic Staff Development: All Generic personal services and trainees cost/purchase of service is reallocated to the function level based on the casework time study hours ratio found on the DFA 325.1 Expenditure Schedule.
- □ **Total Staff Development:** This column sums the total Staff Development costs to the function and/or direct-to-program level.

| Staff Deve | Staff Development Detail Schedule | | COUNTY | <u>L</u> | | | |
|---|--|-----------------------|-----------------------|------------------------------------|----------------------|---|--|
| | | | | Form Number: DFA 325.1c | County Number: xx | | Quarter: x/x/02 |
| Program Code | Program Description/ Cost Distribution Level | Time Study Hrs/Obs | Ratio to Total Hrs | Personal Service Operating Cost | Trainees Cost/POS | Reallocation of Generic Stf Development | Total Staff Development |
| 1 | 2 | 3 | 4 | 5 | 9 | 7 | 8 |
| Functions | | | | | | | |
| 010 | Social Services – General | 320.00 | 0.026749 | 21,025 | 0 | 91,004 | 112,029 |
| Subtotal for Functions: | Functions: | 4,410.75 | 0.368699 | 289,804 | 94,480 | 0 | 384,284 |
| Direct to Program Subtotal for Direct to | Direct to Program Subtotal for Direct to Program: | | | | | Allocable Developi Fed/Oth | To 327.4 Allocable General Staff Development and Non Fed/Other Adjustments |
| Gran | Grand Total: | 11,963.00 | 1.000000 | 786,021 | 405,212 | 0 | 1,191,233 |

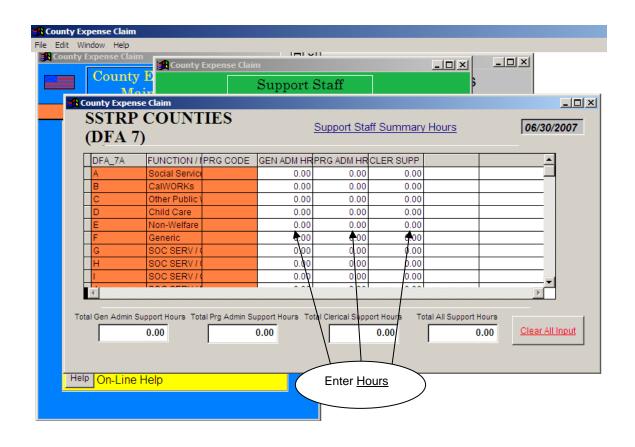
Personal services, operating costs and direct costs of trainees/purchase of services claimed here. Ratio 0.026749 \times DFA 325.1c, Personal Service Operating Cost \$786,021 = Personal Services Operating Cost by Function \$21,025.

You may go to any one of your quarterly claims to follow the programs.

DFA 7A Support Staff Main Menu Input

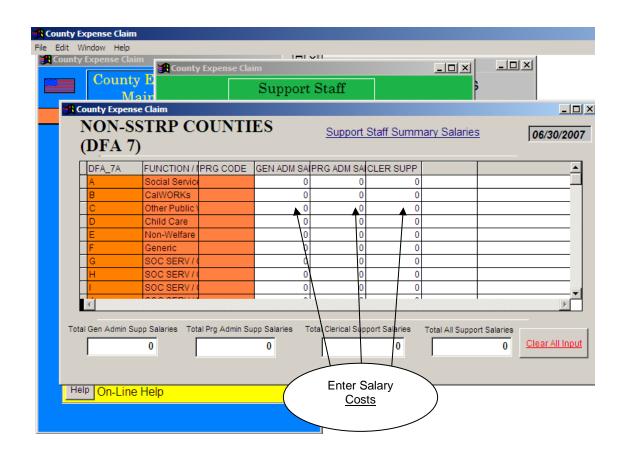


SSTRP Counties Support Staff Time Studies Input Screen



Source Documents: DFA 7 Support Staff Time Report

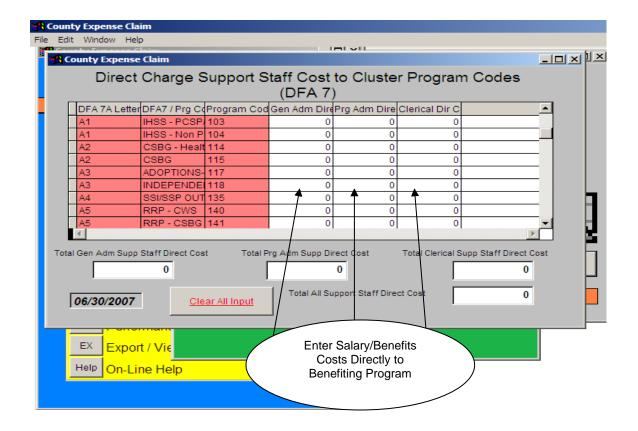
Non-SSTRP Counties Support Staff Time Studies Input Screen



Source Documents: DFA 7 Support Staff Time Report

County payroll records regarding salaries and benefits

Direct Charge Support Staff Costs Input Screen for Cluster Codes



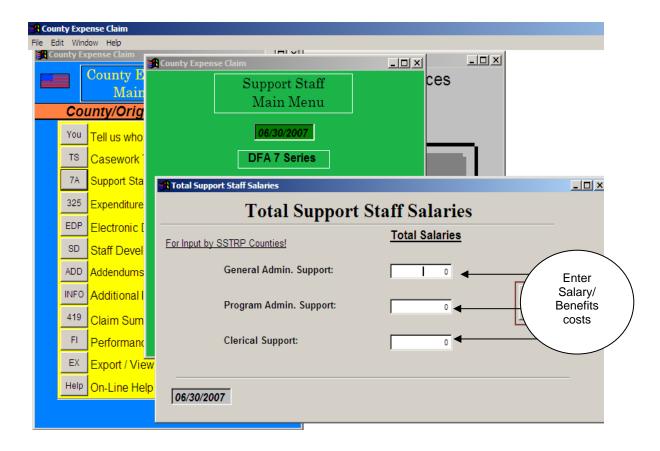
Can be used by either SSTRP or Non-SSTRP Counties.

Hint: When using this input screen, do not put corresponding hours into the other SSTRP or Non-SSTRP screens. In addition to inputting the salary and benefits costs into this input screen by program, the salary and benefits should also be entered in the pool totals included on in the "TS – Total Support Staff Salaries" input screen. By doing so, the total costs by program will be subtracted out of the pool totals during the claim calculation process.

Source Documents: DFA 7 Support Staff Time Report

County payroll records regarding salaries and benefits

Total Support Staff Salaries Input Screen



For use by SSTRP Counties only

Source Documents: County payroll records regarding salaries and benefits

DFA 7A Support Staff Summary

The DFA 7A is a report detailing all support staff time study hours, time study ratios, and salary distribution displayed for the General Administration, Program Administration, and Clerical Support. The DFA 7A displays function, multifunction, and direct-to-program support staff time study hours, ratios, and costs. All possible combinations are displayed in this report.

Support Staff Summary DFA 7A pg1 – Section I

These pages display support staff time study hours, time study ratios and salaries. The top of the page displays total salary costs for General Administration, Program Administration, and Clerical Support. The total information is also displayed at the bottom of the last page of this section.

- Benefiting Level / Program Code: This area is used to identify the benefiting levels. These pages display the function data, multi-function data, and direct-to-program data.
- Hours Reported: The time study hours reported for General Administration, Program Administration, and Clerical Support are displayed in this column by benefiting level.
- Ratio to Grand Total: Time study ratios are derived within the General Administration, Program Administration, and Clerical Support personnel groupings.
- Distribution of Salary: Salary costs are displayed on each applicable line for General Administration, Program Administration, and Clerical support at the function, multi-function, and direct-to-program level, according to the ratios developed.

Distribution of Multi-Function Salaries DFA 7A pg1 – Section II

Multi-Function Pool: This section allocates multi-function salary costs to the function level. There is a separate page for each salary cost pool (General Administration, Program Administration, or Clerical support). The salaries displayed here reflect the salaries spread for the multi-function pool.

| Stat | State of California Health and Human Services Agency | | COUNTY | | |
|------------|--|---|---|--|---|
| Co | County Expense Claim | | Form Number: | r: County | |
| Sup | Support Staff Summary DFA 7A | | DFA 7A Pg 1 | rg 1 | X/X/02 |
| | | General Administration Support Personnel | Program Administration Support Personnel | istration nel | Clerical Support Personnel |
| | 1 | Total Salaries: 2,640,046 | Total Salaries: | 6,458,971 | Total Salaries: 4,245,837 |
| Ben | Benefiting Level/Program Code | Hours Rpt By Gen Ratio to Distribution Adm Supp Grand Total of Salary | I | Hours Report by Ratio to Distribution Prg Adm Supp Grand Total of Salary | Hours Report by Ratio to Distribution Clerical Supp Grand Total of Salary |
| ∢ | ices | (SOC SERV) | | | |
| ш с | CalWORKs (C-WO | (C-WORKS) | | | |
| ם כ | Child Care (C-CARE) | V) ARE) | | | |
| ш | go. | EL) | | | |
| щ | Generic | | | | |

From the county's individual support staff time study reports, each of the three support staff group's time study hours are entered onto the CEC's DFA 7A.

You may go to any one of your quarterly claims to follow the programs.

<u>DFA 7B Reconciliation of General Administration, Program Administration, & Clerical Support Staff Salaries and FTE's</u>

This is a reconciliation page for distribution of support salary costs / FTE's for General Administration, Program Administration, and Clerical Support staff.

- □ **Benefiting Level:** This area displays the benefiting level by program function.
- □ Salaries: Salary costs are summarized to the function or program level (including Generic) for General Administration, Program Administration, and Clerical Support staff. The detail of this summary is displayed on the DFA 7A by cost pool, function (including the multi-function distribution of salaries), and direct-to-program.
- Ratio: Ratios are developed for the support salaries by benefiting level to total salaries in the pool.
- □ FTE's: The total FTE's from the DFA 403 are distributed according to the ratio developed by total salaries to each salary cost pool (General Administration, Program Administration, and Clerical Support). The FTE's at the function level or direct-to-program level are derived from the applicable support staff time study ratios.

DFA 7B2 Support Staff Salary Distribution to Program

The DFA 7B2 is a summary of direct-to-program salary costs. The programs are displayed in program function order (e.g. Social Services, CalWORKs, Other Public Welfare, Child Care, and NonWelfare).

- Code: An alphanumeric code is used to identify the program component to which the direct-to-program salary costs are to be distributed. This alphanumeric code is linked to the base program code.
- □ **Program Title:** The program description/title is displayed here.
- General Salaries/Program Salaries/Clerical Salaries from DFA 7: The Support staff salaries are displayed here.
- DFA 55 Casework Hours: Applicable casework hours from the DFA 55 are displayed here.
- Intermediate Ratio of Casework Hours: Intermediate casework time study ratios are derived within the program component groupings. This ratio is used to distribute direct-to-program support staff salaries by program.
- Distribution of General/Program/Clerical Salaries: Applicable salary costs are displayed in the respective columns by program using the Intermediate Ratio of Casework Hours ratio.
- Total Salaries to Program: The sum of General, Program, and Clerical Salaries are displayed here by program.
- Program Code: The three digit program codes are displayed here.

DFA 7B3 Distribution of Generic Support Staff Cost to General Administration; Program Administration; & Clerical Support Staff

- Benefiting Level: This column displays the benefiting level by function.
- General Administration Support Staff: This column displays the salaries of the General Administrative Support Staff to the benefiting level.
- Program Administration Support Staff: This column displays the salaries of the Program Administrative Staff to the benefiting level.
- Clerical Support Staff: This column displays the salaries of the Clerical Staff to the benefiting level.
- □ **Total Support Staff:** This column sums the General Administration, Program Administration, and Clerical Support columns to the benefiting level.
- Casework Ratio: The ratios from the DFA 325.1 Total Paid Casework Hrs. and Casework Ratios, are displayed here.
- Generic Cost Distribution: This column distributes the Grand Total of the Generic Salary costs from the General Administration, Program Administration, and Clerical Support Staff columns to the benefiting function levels by the casework ratios.
- □ **Total Cost:** A recalculation takes place here with a new total by benefiting level, including the allocated Generic costs.

| State of California Health and Human Services Agency | Ith and Human Service | s Agency | COUNTY | | | | |
|--|---|--|---------------------------|------------------------|----------------------|---|--|
| County Expense Claim Distribution of Generic Support Staff Cost to General Administration; Program Administration; & Clerical Support Staff | : Support Staff Cost to n; Program Administrat | tion; | Form Nu DFA 7B3 | mber: | County Number: xx | | Quarter: x/x/02 |
| Benefiting Level | General Administration Support Staff | Program Administration Support Staff | Clerical Support Staff | Total Support Staff | Casework Ratio | Casework Generic Cost Ratio Distribution | Total Cost |
| | 1 | 2 | 3 | 4 | 5 | 9 | 7 |
| Social Services | XXXX | XXXX | XXXX | XXXX | 0.449292 | 1,173,459 | 1,173,459* |
| CalWorks | | | | | | | |
| Other Public Welfare | | | | | | , | To 327.1 Allocable Support Staff Cost. |
| Child Care | | | | | | | Subtotal for Social Services |
| NonWelfare | | | | | | | |
| Generic | | | | | | | |
| Grand Total: | | | | | 1.000000 | 0 | |
| | | | | | | | |

Following program code 155, generic support staff costs are reported here by cases. The casework ratio is derived from the DFA 325.1, Social Services function. *This would be the sum of total support and generic. Here, as we follow PC 155 under Social Services, only generic costs are claimed. Total Generic \$2,611,795 x Total Functional Ratio 0.449292 = Social Services Generic \$1,173,459. Note: If a program has no caseworker hours, nothing is drawn. This is true for any allocated costs. You may go to any one of your quarterly claims to follow the programs.

DFA 325.1E Direct-to-Program Support Staff Salary Input

The DFA 325.1E displays the salary costs from the DFA 7B (Support Staff Salary Distribution to General Salaries, Program Salaries, and Clerical Salaries) for General Administration, Program Administration, and Clerical Support at the direct-to-program level. The information provided on this report is based upon what the county has specified in their **S**upport **S**taff **T**ime **R**eporting **P**lan (SSTRP). This does not apply to non-SSTRP counties. The data on this page is populated from information input on the DFA 7A and is summarized by function on the DFA 325.1 – Expenditure Schedule.

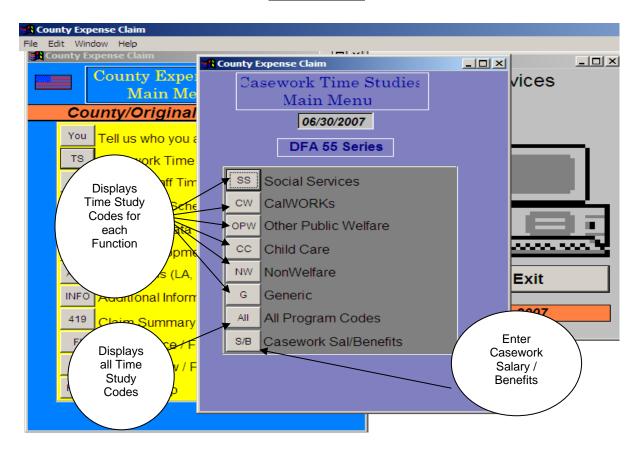
- □ **Program Code/Title:** The three-digit program code and corresponding title is displayed.
- General Salaries: Salaries and benefits of staff (i.e. Directors, Deputy Directors, personnel staff) typically having department-wide benefit; however, they can be assigned to a program during a particular time study period.
- □ **Program Salaries:** Salaries and benefits of staff (i.e., professionals, supervisors, managers, or other similar staff) who oversee or are otherwise responsible to support line staff for specified program(s).
- Clerical Salaries: Salaries and benefits of clerical staff that perform clerical activities in direct support of caseworker staff assigned to specific programs. Staff time study to the appropriate program.
- Total Salaries to Program: The sum of the direct-to-program support staff salaries.

| State | State of California Health and Human Services Agency | Services Agency | | | | |
|----------|--|---------------------|---------------------|----------------------------|------------------------------|--------------------|
| Con | County Expense Claim | | COU | COUNTY | | |
| Sul | Direct to Program Support Staff Salary Input | | | Form Number: DFA 325.1E | County Number: | Quarter: x/x/02 |
| Pro | Program Code/Title | General Salaries | Program Salaries | Clerical Salaries | Total Salaries to Program | |
| * | 2 | 3 | 4 | 5 | 9 | |
| - | Social Services | | | | | |
| 155 | FOSTER FAMILY LICENSING | | 66,891 | 62,013 | 128,904 | |
| | | | | | | |
| | | | → | → | To the DFA 327.3 | |
| | | F | From DFA 7B | From DFA 7B | | |

From the county's support staff time reporting plan, the total program salaries and total clerical salaries entered on the DFA 7B are seen here at the direct to program level. General Salaries, Program Salaries and Clerical Salaries are totaled here.

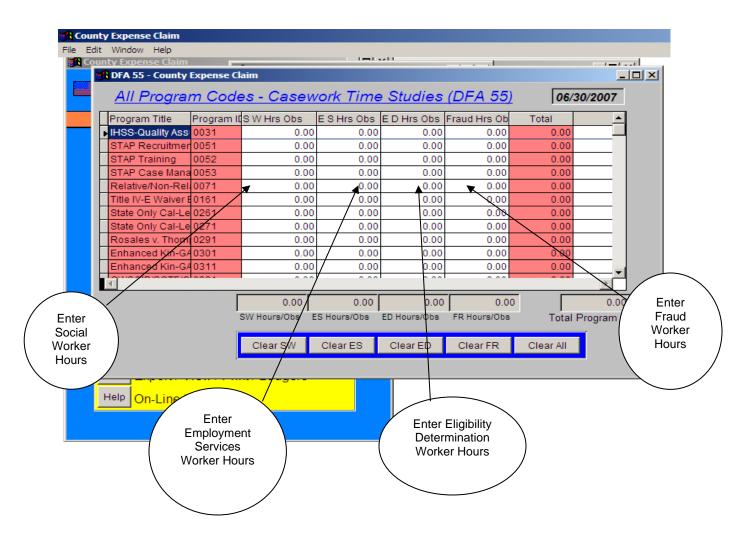
You may go to any one of your quarterly claims to follow the programs.

DFA 55 Casework Time Studies <u>Main Menu</u>



Enter Casework Time Study Hours individually by function, or use the 'All' to display all functions.

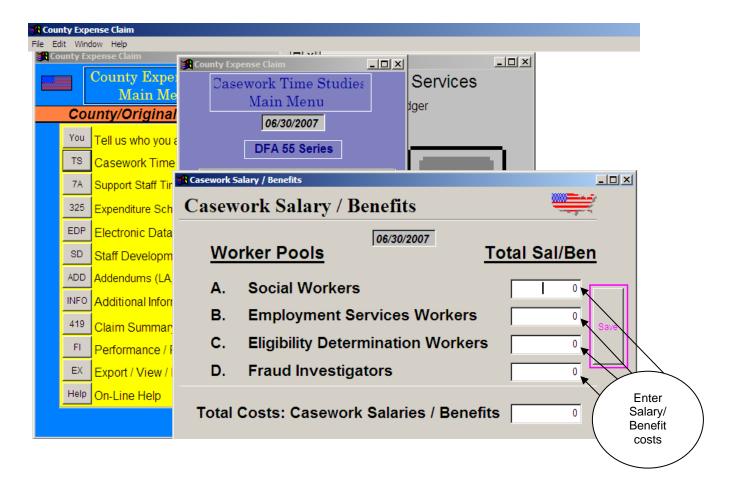
Casework Time Studies Input Screen



*Hint: Move columns around to make input easier by using the drag and drop feature.

Source Documents: DFA 10 Casework Time Study

Casework Salary / Benefits Input Screen



DFA 55

Casework Time Study and Salary Distribution Summary Time Study Hours/Observation by Salary Pool/Program

The DFA 55 report summarizes caseworker time study hours and salary distribution to Social Services, CalWORKs, Other Public Welfare, Child Care and NonWelfare. Within each function, programs are listed in time study code order (four-digit).

SPECIAL NOTE: Caseworker time study hours/ratios are the most significant element for allocating costs to programs within the CEC.

Section I

Casework Time Study and Salary Distribution Summary Time Study Hours/Observation by Salary Pool/Program

- □ **Program Code & Description:** The time study code (four digit) and program descriptions are listed here in numerical order.
- □ **Time Study Hours/Observation by Salary Pool/Program:** Social Workers, Employment Service Workers, Eligibility Determination Workers, and Fraud Investigator Hrs/Observations are displayed by program throughout these pages.
- Program Ratio: Program ratios are established from the corresponding time study hours for each time study code. Program ratios are derived within each caseworker salary pool. Function ratios are derived from all caseworker hours to programs within a function.

Section II

Casework Time Study and Salary Distribution Summary by Pool/Program

- Program Code & Description: This displays the program numbers and descriptions by function.
- Distribution of Salary Costs by Pool/Program: Salary costs are displayed by program within the caseworker salary pools (e.g. Social Workers, Employment Service Workers, Eligibility Determination Workers, and Fraud Investigators), calculated by ratio to Grand Total All Functions salary pool.
- Grand Total Salary Cost: Salary costs displayed are summarized in this column.

Total Hours/Observations/Ratios

□ **Total Program Hrs/Obs:** Total program hours reported on the previous DFA 55 are summed in this column.

- □ Component to Program Ratio: These ratios are derived from the total time study hours reported in the previous column within the same time study program. For example, ratios are established for time study codes 1031, 1032, 1033, and 1034 for the base PC 103. The ratios within these components sum to 100% for PC 103.
- Program to Function Ratio: Function ratios are derived in this column. Program to Function ratio differs from Program ratio if caseworkers time study to more than one salary pool within the function.
- Generic Distribution/Generic Salary Cost by Function/Program: Generic casework salary costs are distributed to program in this column. Total Generic caseworker salary and benefit costs are first allocated to the function level using the caseworker function ratios on the DFA 325.1. Function totals are then allocated to program(s) using program ratios found in the Program to Function Ratio column.

PROGRAM CODES:

EXAMPLE: 148103 CWS ER CASE MANAGEMENT TRANSPORTATION

The first three digits **148** of the six digit codes used on the CEC is the program code. It is referenced throughout the CEC.

The fourth digit 1 is the Component ID and is the Time Study code used on Time Studies for caseworkers (e.g., 1481).

The last two digits **03** is the **T**ype **o**f **E**xpense (TOE) or the **P**rogram **I**dentifier **N**umber (PIN #) used for Direct Charges for specific services (e.g., contracts, direct service delivery, start up costs, transportation assistance, etc). This code is used on the Direct Cost Input Schedule, DFA 325.1b.

REQUIRED MANUAL ADJUSTMENTS for PQCR

Pursuant to CFL 12/13-17; any county claiming time study hours to PQCR (PC 088) should take the following steps in allocating and claiming the hours:

Activities should be time studied to TSC 0881 by county case workers. Prior to inputting the hours into the CEC Template; the total hours should be divided between TSC 0881 and 8281 according to the percentages in the PQCR methodology. The hours should then be entered to TSC 0881 and 8281 accordingly.

While the percentages to be used for this methodology are fiscal year specific; below is an example based on the FY 12/13 percentages.

| Code | Program Name | Ratio | Program |
|------|--------------------------|--------|--------------------|
| 088 | Peer Quality Case Review | 0.6616 | Title IV-E |
| 828 | Non IV-E PQCR | 0.3384 | State General Fund |

^{*}Ratios identified above are specific to FY 12/13

Total hours reported to TSC 0881 = 120.0

Divide the hours between TSC 0881 and TSC 8281 as follows:

Enter the hours into the DFA 55 as follows:

TSC 0881 = 79.39TSC 8281 = 40.61

| | | | COUNTY | M | | | | |
|--|------------------------------|------------------|--------------------------------|------------------------|---|---|----------------------------|--------------------|
| Casework Time Study and Selary Distribution Summary Time Study Hours/Observation | | | | Form Number: DFA 55 | | County Number: | Qua | Quarter: xix/02 |
| By Salary Pool/Program | | | | Time Study ! | tours/Casewo | Time Study Hours/Caseworkers By Salary Pool/Program | ool/Program | , |
| Program Cade & Description | Social Workers Hrs/Obs | Program Ratio | Emp Serv Workers Hrs/Obs | Program Ratio | Eligibility Defermin Workers Hrs/Obs | Program Ratio | Fraud Invest Hrs/Obs | Program Ratio |
| | - | 2 | e | 4 | 5 | O | 7 | es |
| 1 Social Services | | | | | | | | |
| 1551 Licensing/Foster Family 2231 FA-Ec. Filminim (Carlon | 2,530.25 | 0.033469 | | | | | | - |
| (coop) funding or the | | | | | 336.00 | 0.004722 | | |
| 3 Other Public Weifare | | | | | ••• | | | |
| 0301 Federal Kin-Gap | | | | | 116.20 | 0.001630 | | |
| Grand Total All Functions | 75,600.00 | | | | 74 150 50 | | | |

From each county's individual time study records, input caseworker hours/observations onto the CEC's DFA 55. The four salary pools. (1551 Program Code Hrs/Obs 2530.25 divided by the Grand Total All functions for Social Workers CEC computes program ratios that are applied to salary and benefits for caseworker expenditures within each of the Hrs/Obs 75,600.00 = Program Ratio .033469). Caseworker ratios and expenditures are carried to the DFA 327.1.

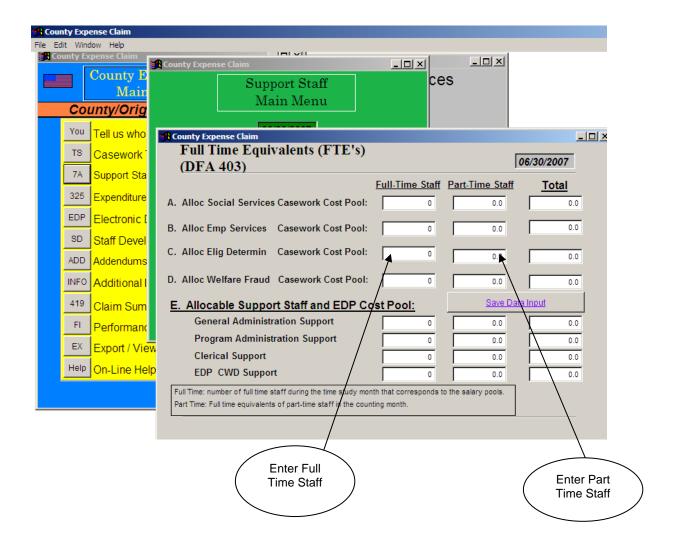
You may go to any one of your quarterly claims to follow the programs.

| | ſ | | à | COUNTY | | | | | |
|---|--------------------------|---|----------------------|------------|----------------------------------|---------------------------------|----------------------------------|------------------------------------|---|
| Casswork Thre Study and Salary Distribution Summary By Salary Pool/Program | d any | | | , | Form Number: DFA 55 | | County Number: | Quarier: x/x/02 | ter: 2 |
| | Distribution | Distribution of Salary Cost By Pool/Program | st By Pool/Pro | | Total Hours | Total Hours/Observation/Ratios | Ratios | | |
| Program Code Osecrpt | Social Workers | Emp Serv Workers | ENg Deter Workers | To to | Grand Total Salary Cost | Total Program Hrs/Obs | Component To Program Ratio | Program to Function Ratio | Generic <u>Distribution</u> Generic Salary Cost By Function |
| | đħ | ē: | 3= | t 3 | 5 | # | 13 | 16 | 11 |
| 1 Social Services | | | | | : | | | | |
| 1551 Licensing/Foster Fam 3 2231 EA-FC-Eligibinity (C6/08) Subtotal for Secjal Services | m 328,279 b8) ices | | .42,576 | | 328,278 42,576 | 2.530.25 336.00 74,428.75 | | 0.0233996 0.004514 | |
| 3 Other Public Welfare 0301 Federal Kin-Gap Subtotal for Other Public Welfare | ic Welfare | | 14,697 | | 14,697 | 116.00 | | 0.002470 | |
| GRAND TOTAL ALL ELINCTIONS | 19 D DOS 442 | Ġ | 9.016.448 | • | 21,351,757 | 165.658.00 | | | |

program ratio 0.033469 = salary and benefits for the program 328,279.) The CEC automatically computes the Program equals caseworker costs by program. (Grand total all functions for Social Workers salary and benefits \$9,808,453 × expenditures. Functional caseworker salary and benefits entered from county records, multiplied by program ratios, to Function Ratio (1551 Program Hrs/Obs 2530.25 divided by Subtotal for Social Services Total Program Hrs/Obs From entering caseworker hours/observations on the CEC's DFA 55, the CEC computes the salary and benefits 74,428.75 = Program to Function Ratio).

You may go to any one of your quarterly claims to follow the programs.

<u>DFA 403 Full Time Equivalents</u> (FTE'S) Input Screen



FTE information produced by this input screen is used by **C**ounty **F**inancial **A**nalysis **B**ureau (CFAB). Any questions regarding FTE's should be directed to CFAB through the fiscal systems e-mail address.

DFA 403 Full Time Equivalent

The DFA 403 displays the number of full time and part time staff that are assigned to a particular CEC Salary Cost Pool. There are eight salary cost pools on this form. Four of the pools account for caseworker staff, three of the pools account for support staff, and one pool accounts for EDP staff.

Caseworker pools consist of:

- Allocable Social Services Casework Costs Pool
- Allocable Employment Services Casework Costs Pool
- Allocable Eligibility Determination Casework Costs Pool
- Allocable Welfare Fraud Casework Costs Pool

Support Staff pools consist of:

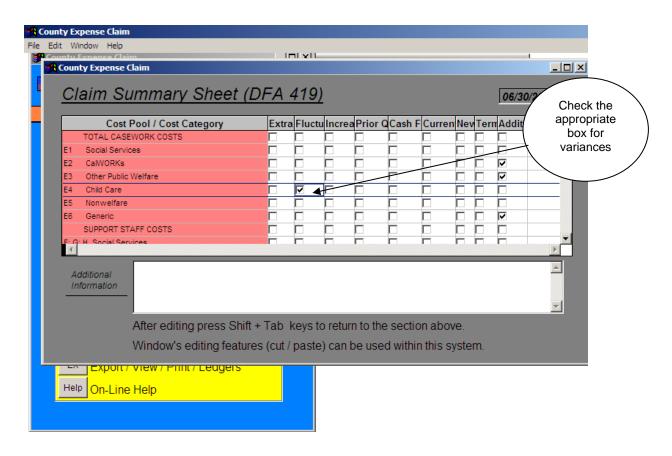
- General Support
- Program Administration Support
- Clerical Support

EDP has one cost pool.

Each cost pool captures the following information:

- Number of full time staff
- Number of part time staff
- Total staff in salary pool

DFA 419 Claim Summary Sheet Input Screen



*Hint: If the comments entered in the additional information box become repetitive, use Control C to copy and Control V to paste

Source documents: DFA 419 Variance Report

Prior and Current Quarter CEC Claims

DFA 419 Claim Summary Sheet

The DFA 419 is a summary of factors reflecting variances of 15% over or under the previous quarter. The line numbers on the DFA 419 correspond to the line numbers on the DFA 325.1. Data on this page provides CDSS with the reasons for significant cost changes for various cost categories quarter to quarter. CDSS requires that each county validate the variances of 15% over or under by using a (✓) under one of the eight headings at the top of the page or adding further description under additional information.

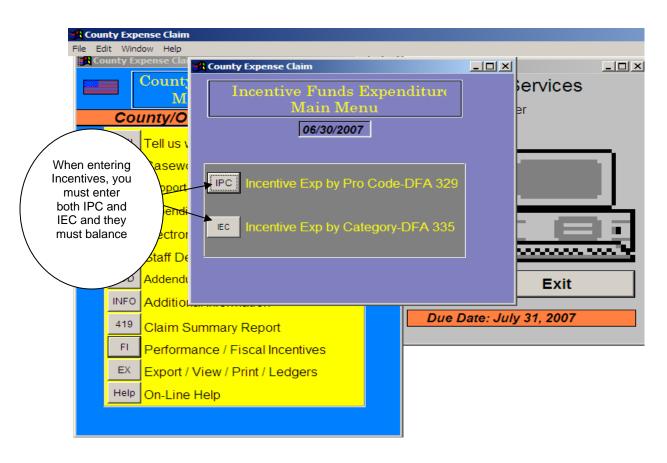
The reasons for the variations in the above cost/information categories are entered in one or more cells under the following headings: extra pay period, fluctuation in staff, increase in salary and/or benefits, prior quarter (adjustments only), cash flow, current time period claimed (number of months), new contracts or leases, or terminated contracts or leases. If none of these reasons apply to your cost difference then you must validate the cost under additional information.

Casework ratios help Counties identify variances at the function level and may be used to explain any 15% variances on DFA 419.

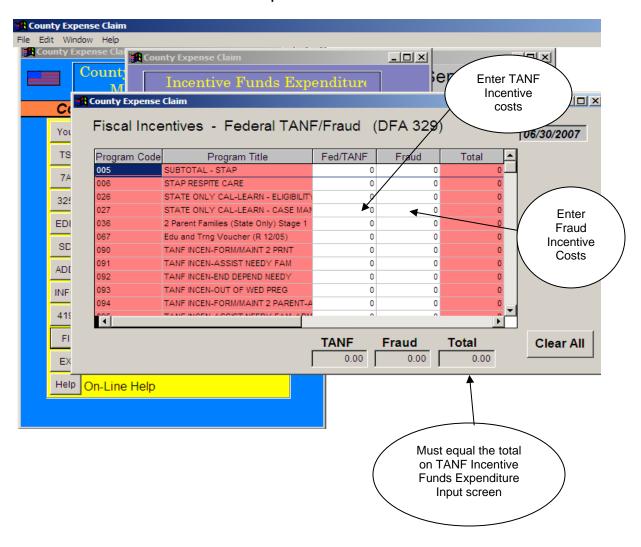
Reference note: DFA 419 Variance Claim Summary Sheet

The DFA 419 Variance Claim summary Sheet (found under County Reports) addresses variances line by line according to the 325.1 page of the current quarter and the previous quarter. It describes the current quarter costs, prior quarter costs, differences and the percentage of the variance. The CDSS requests each county to validate any variances of 15% over or under the current quarter to the previous quarter. The information contained in this report will assist you in determining what to validate on the DFA 419.

DFA 329 Incentive Funds Expenditure <u>Main Menu</u>



Fiscal Incentives Input Screen



*Hint: When using PC's 090 – 097, your total program costs must be zero

on the DFA 327.5 Welfare Funding page.

Note: To determine what program expenses can be covered with Fraud

Recover Incentives (FRI) and the allowable activities that must be met in order to claim the expense refer to the most recent CFLs on claiming Fraud Incentives; which include CFL 16/17-53, CFL 17/18-

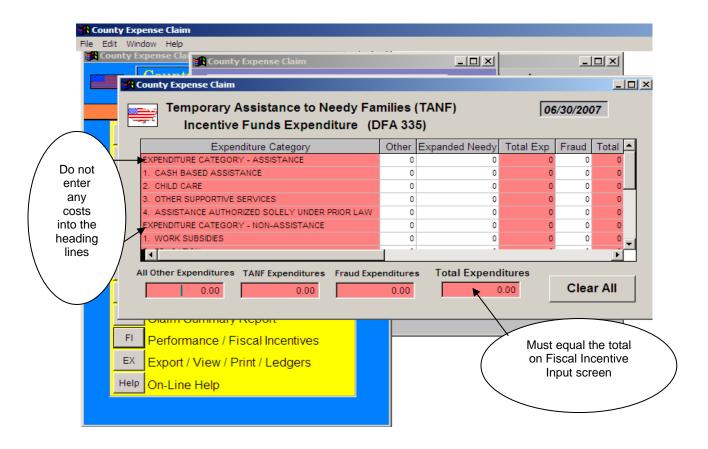
46, and CFL 18/19-69.

DFA 329 Performance / Fraud Incentive

- Program Code/Title: The DFA 329 displays all of the transactions entered on the input screen for Incentive Expenditure by Program Category (IPC) by three digit program code.
- □ **TANF/Expanded Needy Families:** Displays the amount of performance incentives to be abated against the applicable program codes.
- Fraud TANF: Displays the amount of fraud incentives to be abated against the applicable program codes.

The transactions listed on the DFA 329 should match the transactions recorded on the DFA 327.5's P1 on the TANF Incentive and Fraud Incentive columns. Performance Incentives are abated against total program costs. The County Expense Claim will not process negative expenditures when applying performance or fraud incentives.

DFA 335 TANF Incentive Funds Expenditure Input Screen



DFA 335 Temporary Assistance for Needy Families (TANF) Incentive Funds Expenditures

The DFA 335 summarizes all the transactions entered on the input screen for Incentive Expenditures by Category(IEC) by Assistance and Non-Assistance Categories.

Expenditures Category – Assistance includes the following 4 choices in the input area:

- 1. Cash Based Assistance
- 2. Child Care
- 3. Other Supportive Services
- 4. Assistance Authorized Solely Under Prior Law

Expenditure Category – Non-Assistance includes the following 11 choices in the input area:

- 1. Work Subsidies
- 2. Education
- 3. Work Activities/Expenses
- 4. Child Care
- 5. Transportation
- 6. Job Access
- 7. Diversion Payment
- 8. Prevention of Out-of-Wedlock Pregnancies
- 9. 2-Parent Family Formation and Maintenance
- 10. Administration
- 11. Information Systems and Technology
- □ **Total Expenditures:** Displays the total expenditures by expenditure category.
- □ **TANF:** Displays TANF expenditures by expenditure category.
- Expanded Needy Families: Displays Expanded Needy Families expenditures by expenditure category.
- Fraud Incentives: Displays Fraud expenditures by expenditure category.

The total of these transactions must match with the total of Incentives entered on the DFA 329 by program and the DFA 327.5's P1 Total Performance Expenditures entered. The County Expense Claim will not process negative expenditures when applying performance or fraud incentives.

Addendums Main Menu



County Expense Claim

Page, Column, and Line Descriptions

Section II – Output Pages



<u>DFA 327.1 - Distribution of Salary Cost and Allocable Support</u> Staff and Operating Costs

The DFA 327.1 distributes the caseworker salary costs based on the time study hours ratios for each function. Allocable support staff costs, direct-to-program support staff costs, and allocable support operating costs are distributed to the following functions:

| Soc | ·iəl | Sal | rvic | Δ6 |
|-----|------|------|------|----|
| JUL | .iai | - SE | VIC | 65 |

- □ CalWORKs
- Other Public Welfare
- Child Care
- □ Non-Welfare

DFA 327.1 pages do not require any input. These numbers are calculated by formulas in the database system.

- Distribution of Salary Costs: The salary cost distribution by four-digit time study code is computed on the DFA 55 pages based on caseworker time study hours. The DFA 327.1 transfers the summarized Grand Total Salary Cost from the DFA 55 based on the program codes. For example PC 103 on DFA 327.1 summarizes the total of time study codes 1031, 1032, 1033, and 1034 from the DFA 55 Grand Total Salary Cost. The total Distribution of Salary Costs for each function on the DFA 327.1 should match with the corresponding function on the DFA 325.1 Total Casework Costs by function salary cost pool.
- □ Time Study Hours/Observations: The Time Study Hours/Observations summarizes the Total Program Hrs/Observations from the DFA 55 based on the program codes. For example, PC 103 on the DFA 327.1 summarizes the total of PC's 1031, 1032, 1033, and 1034 from the DFA 55 Total Program Hrs/Observations. The total Time Study Hrs/Observations for each function on the 327.1 should match with page 2 of the DFA 325.1 Casework (or Total Paid Casework) Hrs/ Observations.
- Ratio: This column displays the ratio for each program based on each program's time study hours within a function.
- Generic Salary Cost: The Generic Salary Cost by Function/Program reported on the DFA 55 are transferred to the Generic Salary Cost on the DFA 327.1.
- Allocable Support Staff Costs: The Total Cost by function reported on the DFA 7B3 is distributed to the program based on the program ratio.

- Direct-To-Program Support Staff Cost: Displays the Direct-To-Program Support Staff Costs from the DFA 7A and the DFA 7B.
- Allocable Support Operating Cost: The Total Support Operating Costs pool from DFA 325.1 first gets allocated to each function based on the Casework Ratios found on page 2 of the DFA 325.1, and then distributed to the program based on the program ratios found on the DFA 327.1.
- Adjustments: The Allocable Support Staff Costs, Direct-to-Program Support Staff Costs, and the Allocable Support Operating Costs for some programs are redistributed to other programs. For example, The Allocable Support Staff Costs, Direct-to-Program Support Staff Costs, and the Allocable Support Operating Costs for PC 145 are redistributed to PC 575.
- □ Total Casework and Allocable Support Costs By Program: The Total Casework and Allocable Support Costs By Program column summarizes the Distribution of Salary Costs, Generic Salary Costs, Allocable Support Staff Costs, Direct-to-Program Support Staff Costs, Allocable Support Operating Costs, and the Adjustments on the DFA 327.1. Total Casework and Allocable Support Costs By Program from DFA 327.1 are displayed on the DFA 327.3.

| State of California | | COUNTY | | | | | Department of Social Services | of Socia | I Services | |
|--|------------------------------------|--------------------------------------|----------|---------------------------|--|--------------------------------------|--|----------------------|--|--|
| County Expense Claim Distribution of Salary Cost and Allocable Support Staff and Operating Costs | t and Alloc ng Costs | able | | | Form Number: DFA 327.1 | | County Number: xx | Quarter: xx/xx/02 | ir: 02 | |
| Drogram Code/Descriptn C | Distribution Of Salary Costs | Time Study Hours/ Observations | Ratio | Generic Salary Cost | Allocable Sup Staff Costs | Direct-To Prog Sup Staff Costs | Allocable Support Operating Adjust Cost ments | 1 | Total Casework and Allocable Support By Program | |
| | 1 | 2 | 3 | 4 | 5 | 9 | 7 | 8 | 6 | |
| Social Services 155 Licensing/Foster Family 328,279 | ř. | 2,530.25 | 0.033996 | | 39,893 **Application of the control | 128,904 | 124,830 Calculated from DFA 325.1 | E | 621,906 ———————————————————————————————————— | |
| | | | | 3 | to hailo, col. s | | | | | |

This is an output page: calculations computed from previously entered data. Allocable Support Staff Cost and Allocable Support Operating Costs are calculated using grand total to ratio for program share.

You may go to any one of your quarterly claims to follow the programs.

DFA 327.2 EDP Cost Schedule

The DFA 327.2 displays the program costs in function groups as follows: Social Services, CalWORKs, Other Public Welfare, Child Care, and NonWelfare. These pages allocate EDP costs to the program in a similar manner to the other DFA 327 pages. As will be discussed below, the DFA 327.2 is closely linked to information contained on the DFA 325.1A.

1. EDP – Cost Schedule – Total EDP Costs

Costs shown in this section are total EDP costs accumulated by program to be later displayed on the DFA 327.3's Total EDP Cost column.

- M & O Allocable Cost: The costs in this column are calculated on the DFA 327.2 section Allocation of M & O EDP Costs and M & O Direct Cost, under the Allocated Costs column. These costs are displayed by program.
- M and O Direct Cost: The costs in this column are calculated on the DFA 327.2 section Allocation of M & O EDP Costs and M & O Direct Cost, under the Direct Costs column. These costs are displayed by program.
- Development Direct Costs: Costs in this column are reported on the DFA 325.1A under Developmental Projects/Direct Costs, under the Total EDP Cost column.
- Developmental Multifunction Cost: Costs in this column are reported on DFA 327.2 EDP Multifunction Developments Projects (explained below). Currently there is provision for up to 24 separate EDP Developmental Projects.
- EDP Adjustments Allocable Cost: This column is used to shift costs to other program codes for state defined reasons.
- Total EDP Costs: This column sums the costs reported in columns M & O Allocable Cost, M & O Direct Costs, Development Direct Costs, Developmental Multifunction Cost, and EDP Adjustments Allocable Cost.
 - 2. Allocation of M & O EDP Costs and M & O Direct Cost
 This section of the DFA 327.2 calculates the allocated EDP costs for M & O and accumulates direct costs by program.
- □ Allocated Costs: The costs shown here are reported on the DFA 325.1A with the respective program function amount reported on the subtotal page of the corresponding function on the DFA 327.2. The M and O amount is calculated by multiplying the total generic EDP costs, by the case count function ratios displayed on the DFA 325.1A. Ratios are developed from the

case counts reported on the DFA 325.1A. The amount reported here includes CWD personal services and operating costs and is allocated to programs based on caseworker time study ratios (DFA 327.1, in column labeled ratios, and the DFA 55, Program to Function Ratio).

- Direct Costs: These costs are reported on the DFA 325.1A, Quarterly Time Study Hours Ratio and CWD Personal Services Allocation, and distributed to program on the DFA 327.2. Direct costs are reported on the DFA 325.1A, using the three-digit program code. This same program code is utilized on the DFA 327.2.
- Program Code Adjustments: This column is used to shift costs to other program codes for state defined reasons.
- M & O Total Costs: This column sums the amounts reported in columns Allocated Costs, Direct Costs, and Program Code Adjustments.

3. EDP Multi-Function Development Projects (1-24)

Costs reported in this section are being allocated to the benefiting programs in the identified functions on the DFA 325.1A, section EDP-Cost Detail Schedule Developmental Projects/Single and Multi-Functions.

- Program Code/Title: The three-digit program code and the corresponding program title is displayed here.
- Observed Hours: The hours displayed in this column are the caseworker hours accumulated by program from the DFA 55.
- Projects: In these columns, project numbers are listed from the DFA 325.1A, section EDP-Cost Detail Schedule Developmental Projects/ Single and Multi-Functions. Each project is listed in a separate column. The costs reported on the DFA 325.1A for that project are first allocated to the benefiting function using the EDP case count function ratios. Costs are then allocated to the programs on the DFA 327.2 using caseworker time study ratios found on the DFA 55.

| | State of California Health and Human Services Agency | s Agency | COUNTY | | | |
|---|--|---------------|---------------------------|---------------------------|-------------|------------------------------|
| County Expense Claim EDP Multi-Function Development Projects 1-4 | it Projects 1-4 | | Form Number: DFA 327.2 | ier: County Number: xx | ımber: | Quarter: x/x/02 |
| Program Code / Title | Obser Hrs | | Projects | | | Projects Cost Subtotal |
| 1 Social Services | | 43013940000 | 43004990000 | 43019040000 | 43950010000 | |
| 155 Foster Family Licensing | 2,530.25 | 975 | | | | 975 |
| | | From 325.1a | | | | |
| | | Function Cost | אמוני- | | | |

327.2's are output pages. Costs entered on 325.1a are separated by projects. Note: 327.2 has numerous pages in designation, only few are examples in this manual.

You may go to any one of your quarterly claims to follow the programs.

| State of California Health and Human Services Agency | ıman Services | Agency | COUNTY | | | |
|--|--------------------------|-----------------------|---------------------------------|---|--------------------------------------|----------------------|
| County Expense Claim EDP – Cost Schedule | | | For | Form Number: C DFA 327.2 | County Number: xx | Quarter: x/x/02 |
| Tota | Total All EDP Costs | s | | | | |
| Program Code and Title | M&O Allocable Cost | M&O Direct Cost | Developmental Direct Cost | Developmental Multi-Function Cost | EDP Adjustments Allocable Cost | Total EDP Cost |
| 1 Social Services | | | | | | |
| 155 Foster Family Licensing | 8,591 | | | 975 | | 9,566 |
| | | | | | | ↓ To 327.3's |

Maintenance and Operation costs and Developmental Multi-Functional costs entered here and totaled by program.

You may go to any one of your quarterly claims to follow the programs.

DFA 327.3's Program Cost Summary

The DFA 327.3 consolidates information contained on other claim pages, providing for total costs, by program (exclusive of staff development costs). The purpose of the DFA 327.3 is to provide information in one place for all costs to programs and is used for distributing costs to the funding sources on the DFA 327.5. The DFA 327.3 displays function costs as follows: Social Services, CalWORKs, Other Public Welfare, Child Care, and Nonwelfare. Columns display groups of costs and cost shifts. Not all functions utilize the cost shift columns as will be explained below.

- Program Code/Title: The three-digit program code and corresponding program title is displayed here.
- Casework & Allocable Support Costs: The costs in this column can be found on the DFA 327.1, "Total Casework and Allocable Support Costs By Program."
- □ **Total EDP Cost:** The costs in this column are found on the DFA 327.2, "Total EDP Costs."
- □ EA Cost Eligible: This column is no longer used; effective July 1, 2010 counties were instructed to stop reporting EA cases on the CEC (CFL 09/10-66).
- □ **Direct Costs:** These costs can be found on the DFA 325.1B. Note that the DFA 325.1B uses a six-digit **P**rogram **I**dentifier **N**umber (PIN). The first three digits of the PIN are the same as the program code. The fourth digit is the program sub-component number, and the fifth and sixth digits are **T**ype **o**f **E**xpense identifiers (TOE) (e.g. transportation, direct cost, contracted service, etc.).
- □ AFDC/TANF Adj: This column allocates program costs between TANF and FS funding. For this shift, costs reported to PC 315 (Federal CalWORKs and CF Fraud) are split equally between PC 301 (CalWORKs Fraud) and PC 312 (Fraud PA CalFresh). For PC 342 (EFD/P Cal WORKs and CF) costs are split equally between PC 340 (EFD/P Federal CalWORKs) and PC 341 (EFD/P NACF WFI). For PC 320 (Nonfederal CalWORKS and CF Fraud) costs are split equally between PC 305 (NF Cal WORKs Fraud) and PC 310 (NACF Fraud). The purpose of these shifts is to claim costs to benefiting programs. It has no financial impact on the state or counties.
- Non Fed Costs: Costs in this column are calculated shifts using ratios from the federal/non-federal case counts on the DFA 325.1. The shifts are made to properly claim reimbursement for non-federally eligible cases. Examples of some cost shifts are listed below. Not all shifts are listed.

From Programs

To Programs (Non-Fed)

| 005 – Subtotal – STAP 007 – Realtive/Non-Relative Home 117 – Adoptions – Case Mgmt 121 – Nonrecurring Adoption 155 – Foster Family Licensing 175 – FPP – Services/Non-federal 359 – CWS 504 – AB 2129 Foster Parent Trng 506 – AB 2129 Foster Parent 528 – CWS-CARES Statewide 562 – Kinship & FC Emergency 577 – Mo Visits/Group Homes/CWD 730 – P.L.110-351 IV-E Trng-FC 748 – P.L.110-351 IV-E Trng-Adopt 888 – Resource Family 922 – CWS Case Reviews 944 – Child & Family Team | 006 – STAP Respite Care 008 – SUO – Relative/Non-Relative 118 – Adoptions – Ind/NF 859 – SUO – NonRecur Adopt Exp 156 – Foster Family Licensing NF 177 – FPP – CM:PS 358 – SUO – CWS Livescan 505 – AB 2129 Foster Parent 507 – AB 2129 Foster Parent 969 – SUO CWS CARES Non-Fed 493 – SUO-Kinship/FC Emerg Funds 586 – NF Group Homes 731 – NF P.L. 110-351 IV-E Trng-FC 749 – NF P.L. 110-351 IV-E Trng-Adopt 898 – SUO-RFA Nonfed 923 – Non-Federal CWS Case Reviews 945 – Child & Family |
|---|---|
| 147 – CWS – Court Related Act 148 – CWS – Case Mgmt 575 – CWS – Training Admin 732 – Increase Family Case Plannin | 146 – CWS Services/Non-federal |
| 841 – EFC Court Related Activities 842 – EFC Case Management | 840 – EFC Services Non-federal |
| 932 – FPRRS Federal 935 – FPRRS-FP Training Federal | 934 – FPRRS Non-federal |

PACF Shift: This column is used to shift Casework and Allocable Support Costs and Total EDP Costs from the CalWORKs function to the Other Public Welfare function to claim costs to the proper federal funding sources. The shift occurs based on a ratio computed on PACF Households to the CalWORKs caseload. The ratio is applied to costs reported to PC 614 – CalWORKs Eligibility and PC 663 – CalWORKs Case Management. The resultant answer is shared equally between PC 614 – CalWORKs Eligibility, PC 663 – CalWORKs Case Management, and PC 343 – NACF Eligibility. The same ratio is applied to PC 618 – CalWORKs Program Integrity and is shared equally with PC 344 – NACF Program Integrity. For a numeric

example, please refer to the section of the Manual that discusses Ledger # 076.

Example of CalWORKs Eligibility shift:

PACF Caseload [households] divided by CalWORKs caseload (including Two Parent Families Caseload) = PACF ratio. PACF ratio X expenditures of PC 614 and PC 663 = total expenditures to be shared equally between the CalFresh and CalWORKs programs.

□ CFAP/ 2 Parent Families: In this column, two separate shifts take place – California Food Assistance Program (CFAP) Families and 2 Parent Families. In lieu of capturing time study data to either program to allocate costs, administrative costs for these programs are determined based on the non-federal person counts/ratios reported on the DFA 325.1.

As a result of federal welfare reform legislation that would otherwise have terminated CalFresh eligibility for certain legal immigrants, CFAP, a state funded food assistance program, was initiated. There is no federal participation in the cost of this program. In order to properly claim CFAP administrative costs, ratios of CFAP persons are used to reduce federal participation claimed to CalFresh program codes. The programs that are reduced by the CFAP ratio are listed below:

```
211 – EBT Issuance
218 – NACF – IEVS
268 – SAVE Program – NACF
275 – EFD/P - NACF
310 – NACF – Fraud
312 – Fraud – PA CalFresh
341 – EFD/P – NACF (WFI)
343 – NACF Eligibility
344 – NACF Program Integrity
347 – NACF – Quality Control
```

The sum of the amounts are reduced from these program codes are transferred to CFAP PC 606 – CFAP – Families.

The Two Parent Family shift is similar to the CFAP shift. In order to properly claim Two Parent Family administrative costs to federal, the Two Parent Family ratio found on the DFA 325.1 is used to reduce federal participation claimed to CalWORKs program codes. Costs are shifted in the programs listed below:

From Programs

To Programs

614 – CalWORKs Eligibility 065 – Two Pr Fam CW-Elig Adm 663 – CalWORKs Case 066 – Two Pr Fam CW/CM-NonAdm

CFAP Singles: In this column the CFAP shift for Singles, adults without children eligible for the CFAP program, takes place. The principle behind this shift is the same as for the CFAP Families shift described above. That ratio is calculated using the CFAP – Singles case count listed on DFA 325.1. This ratio is applied to the following programs:

```
211 – EBT Issuance
218 – NACF – IEVS
268 – SAVE Program – NACF
275 – EFD/P - NACF
310 – NACF – Fraud
312 – Fraud – PA CalFresh
341 – EFD/P – NACF (WFI)
343 – NACF Eligibility
344 – NACF Program Integrity
347 – NACF – Quality Control
```

The sum of the amounts that are reduced from these program codes are transferred to CFAP PC 609 - CFAP – Singles.

□ **Total Program Cost:** This column shows the total costs by program after all shifts listed on this page have been applied. The totals are displayed on the DFA 327.5's where funding ratios for each program are applied.

| State of California | | COUNTY | > | | | | Depart | Department of Social Services | al Services | | |
|-------------------------------------|---|----------------------------|---------------------------------------|-----------------------------|--|----------------------|----------------------|-------------------------------|-----------------|--------------------------|--|
| County Expense Claim | | | ~ | | | | | | | | |
| DFA 327.3 Program Cost Summary | t Summary | | Form DFA | Form Number: DFA 327.3's | County N xx | County Number: xx | Quarter: xx/xx/02 | :: 20 | | | |
| Program Code/Title | Casework & Allocable Support Cost | | Total EA Cost EDP Cost Eligible | Direct / | OFAP/ Direct AFDC/TANF Non Fed PAFS 2 Parent Costs Adj Costs Shifts Families | Non Fed Costs | PAFS Shifts | CFAP/ 2 Parent Families | CFAP Singles | Total Program Cost | |
| | | | * | | | * | ** | * | * | | |
| 1 Social Services | 1 | | | | | | | | | | |
| 155 Licensing/Foster Family 621,906 | 621,906 | 9,566 | | 15,972 | | (150,813) | | | | 496,631 | |
| | | | | | | | | | | , | |
| | From 327.1 | From 327.2 M&O and Dev. | .2 Dev. | From 325.1B | | To PC 156 | | | To Di | To DFA 327.5's P1 | |

A Child Welfare Service (CWS) case management (CM) unit cost is calculated using Family Maintenance (FM),
 Family Reunification (FR) and Permanent Placement (PP) program ratio components of PC 148 and Adoptions
 CM PC 154, caseworker hours to expenditures. The Emergency Assistance (EA) CM expenditures are calculated using the CWS CM unit cost to EA caseload. The resultant EA expenditure is subtracted from CWS and shifted to EA.

You may go to any one of your quarterly claims to follow the programs.

^{**} Expenditures captured at a combined program code are split here based on caseload ratios from the DFA 325.1, page 2.

DFA 327.4A-E CEC Staff Development Cost Summary and Funding

The DFA 327.4 A-E reports and distributes Staff Development costs to the programs. The program funding sources are also identified. Staff Development costs are kept separate from the welfare costs on the CEC due to the enhanced funding available with some programs for staff development activities. The costs reported on the DFA 327.3 (Program Cost Summary) and the DFA 327.5's (Welfare Program Funding) do not include staff development expenditures. The information on the DFA 327.4A-E is similar to the information reported on both the DFA 327.3 and DFA 327.5's for all other (non-staff development) program costs.

- Allocable General Staff Development: The function costs reported on the Total Staff Development column of the 325.1C (Staff Development Detail Schedule) are allocated to program based on casework time study ratios, as reported on the DFA 55 and the DFA 327.1.
- Direct to Program Staff Development: The direct-to-program costs reported on the Total Staff Development column of the 325.1C (Staff Development Detail Schedule) are allocated directly to the program.
- Non Federal/Other Adjustments: Cost shifts occur here to accommodate proper claiming of State General Funds (SGF) for services provided to non-federal persons. For example, the non-federal portion of the costs for CWS PC's 145, 147, 148, and 170 are shifted to SUO code 164 based on the non-federal AFDC FC ratio found on the DFA 325.1.
- □ **Total Staff Development:** This column sums the costs reported on the Allocable General Staff Development column, the Direct to Program Staff Development column, and the Non-Federal/Other Adjustments column by program.
- Federal Welfare Funds, State Welfare Funds, Health Funds and County Funds, Staff Development Funding Ratios: Total staff development costs are distributed to the funding sources in accordance with established sharing ratios.

| State of California Health and Human Services Agency CEC Staff Development Cost | man Services A | | COUNTY | | | | | |
|---|---|-----------------------------|--|----------------------------------|---|---------------------------|-----------------------------------|------------------|
| | | | 5 F | Form Number: DFA 327.4 A-E | County Number: xx | nber: xx | Quarter: x/x/02 | |
| Program Code and Description | Allocable General Staff Development | Direct To Prg Stf Dev | Direct To Non Federal/ Prg Stf Other Dev Adjustments | I/ Total Staff Development | Federal Welfare Funds | State Welfare Funds | Reimbursements Health Funds | County Funds |
| | - | 2 | 3 | 4 | 5 | 9 | 7 | ® |
| 1 Social Services | | | | | | | | |
| 155 Foster Family Licensing | 3,831 | | | 3,831 | 2,873 0.750 | 958 0.250 | | |
| Subtotal 1: Social Services Grand Total Staff Development | 111,134 383,386 | 375,221 806,949 | 895 895 | 488,250 1,191,230 | 291,208 694,041 | 120,172 189,881 | 33,023 257,423 | 43,851 49,890 |
| | | | | | | | | |
| | Totals from DFA 325.1c | DFA 32£ | 4 | Summed by program | | | | |
| | | | | a n | Funding ratio distributed and share indicated here | distributed cated here | | |

Allocated based on allowable staff development program caseworker hours to arrive at Allocable General Staff Development \$3,831 for Program Code 155.

You may go to any one of your quarterly claims to follow the programs.

DFA 327.5's P1 Welfare Program Adjustments and Fiscal Incentives

The Total Program Costs from the DFA 327.3's are displayed on the DFA 327.5's P1 by function. The DFA 327.5's P1's have "Misc Adj +/-" adjustments.

Examples:

The costs from PC 146 CWS – Services/Non-federal on the DFA 327.3's are shifted to PC 164 SUO CWS – IV.B-146-75/17.5/7.5 on the DFA 327.5's P1.

The costs from PC 615 - Initial Elig Det—CalWORKs/CF/MediCal are shifted equally to PC 215 - MediCal, PC 343 - NACF Eligibility, and PC 615 - Initial Elig Det — CalWORKs/CF/MediCal.

All expenditures of Performance Incentive Funds are abated in one of the three columns on DFA 327.5's P1. The State General Fund Incentive column is not used at this time. The Total Program Cost column will reflect the final amount after the Incentive Funds are deducted. The totals are displayed on the DFA 327.5's - Welfare Program Funding pages.

| | | COUNTY | | | | |
|--|-------------|--------|------------------|----------------|-------|----------------------|
| County Expense Claim | | ш. | Form Number: | County Number: | ber: | Quarter: |
| DFA 327.5.P1's Welfare Program Adjustments & Fiscal Incentives | justments & | • | I'A 321.3 \$ P.I | × | | XXXX |
| | Program | | | State | | Total |
| | Cost from | Misc. | TANF | General Fund | Frand | Program |
| Program Code/Title | DFA 327.3's | Adj. | Incentive | Incentive | ntive | Cost |
| | | -/+ | • | • | Œ | |
| Social Services | | | | | | |
| 155 Foster Family Licensing | 496,631 | | | | | 496,631 |
| | | | | | | |
| | | | | | Ļ | To 327 5 for funding |

Note: Performance incentive adjustments made on the 327.5's P1 are subtracted from the total program cost. See 327.5's for final funding share of costs.

You may go to any one of your quarterly claims to follow the programs.

DFA 327.5's Welfare Program Funding

- Total Program Cost to Fund: The Total Program Cost from the DFA 327.5's P1 are displayed on the DFA 327.5's - Welfare Program Funding pages by all functions and programs.
- Federal Share/Ratio: Displays the federal reimbursement amount and ratio of the reimbursement for each program.
- □ **Share/Ratio:** Displays the state reimbursement amount and ratio of the reimbursement for each program.
- □ **Reimbursement/Health Share/Ratio:** Displays the Health reimbursement amount and ratio of the reimbursement for each program.
- County Share/Ratio: Displays the county share and ratio for each program.

| State | State of California Health and Human Services Agency | nan Service | ss Agency | COUNTY | <u></u> | | | |
|-------|--|-------------|---------------------|--------|-------------------|-------|--------------------|---------------------------------------|
| Cour | County Expense Claim | | | | Form Number: | | County Number: | Quarter: |
| DFA | DFA 327.5.'s Welfare Program Fundi | Funding | | | DFA 327.3 \$ | _ | × | XIXIOZ |
| | | Total Prg. | | | | | | |
| Prog | Program Code/Title | to Fund | Federal Share/Ratio | /Ratio | State Share/Ratio | | Health Share/Ratio | Health Share/Ratio County Share/Ratio |
| - | Social Services | | | | | | | |
| 155 | Foster Family Licensing | 496,631 | 248,316 | 0.500 | 248,316 | 0.500 | | |
| | Subtotal for Social Services: | 496,631 | 248,316 | | 248,316 | | 0 | 0 |
| | Grand Total: | 496,631 | 248,316 | | 248,316 | | 0 | 0 |
| | | | | | | | | |

Total costs for program code 155 are distributed according to the program's funding ratio. Federal, State, Health, and County are paid according to the welfare program finalized here.

You may go to any one of your quarterly claims to follow the programs.

DFA 327.6's CEC Staff Development Cost Summary and Funding Scheduled Differences

The DFA 327.6's are created during the adjustment claim process and work in the same manner as the DFA 327.4s on the Original Quarter Claim. The purpose of this report is to displays the differences between the audited original claim and what was claimed on the adjustment claim. Therefore, the report is comparing the DFA 327.4's on the audited original claim with the DFA 327.4's on the adjustment claim and reporting the differences on the DFA 327.6's.

- □ **Total Staff Development:** Displays the program total difference between the audited original and the adjustment DFA 327.4's for staff development.
- Federal Welfare Funds: Displays the federal reimbursement ratio and amount for each program.
- □ **State Welfare Funds:** Displays the state reimbursement ratio and amount for each program.
- Health Funds: Displays the health reimbursement ratio and amount for each program.
- County Funds: Displays the county share ratio and amount for each program.

DFA 327.7's Welfare Program Funding Scheduled Differences

The DFA 327.7's are created during the adjustment claim process and work in the same manner as the DFA 327.5's on the Original Quarter Claim. The purpose of this report is to display the differences between the audited original claim and what was claimed on the adjustment claim. Therefore, the report is comparing the DFA 327.5's on the audited original claim with the DFA 327.5's on the adjustment claim and reporting the differences on the DFA 327.7's.

- □ **Total Program Cost**: Displays the program total difference between the audited original and the adjustment DFA 327.5's.
- Federal Welfare Funds: Displays the federal reimbursement ratio and amount for each program.
- □ **State Welfare Funds:** Displays the state reimbursement ratio and amount for each program.
- Health Funds: Displays the health reimbursement ratio and amount for each program.
- County Funds: Displays the county share ratio and amount for each program.

| State of California Health and Human Services Agency | aith and Hu | man Services Ag | gency COUNTY | <u>Ł</u> | | |
|--|-------------|--------------------|---------------------|-------------------|---|--------------------|
| County Expense Claim | aim | | | Form Number: | County Number: | Quarter: |
| DFA 327.7's Welfare Program Funding Scheduled Differences | e Program | Funding | | DTA 321.1 8 | ¥ | ZOVO |
| Program Code/Title | | Total Prg. Cost | Federal Share/Ratio | State Share/Ratio | State Share/Ratio Health Share/Ratio County Share/Ratio | County Share/Ratio |
| 1 Social Services | S | | | | | |
| 155 Foster Family Licensing | Licensing | 26,753 | 13,377 / 0.500 | 13,377 / 0.500 | | |

This is the adjusted output page. Enter the adjustment on the correct table. Costs are re-distributed to the programs and new funding disbursements are calculated on the difference.

You may go to any one of your quarterly claims to follow the programs.

DFA 327.8 Close Out Payment Report

"Close Out" represents the redistribution and final funding of federal and state dollars allocated to the counties for each federal and/or state fiscal year.

This report is created by CDSS during the close out process. The counties receive this report from CDSS when the close out process is complete.

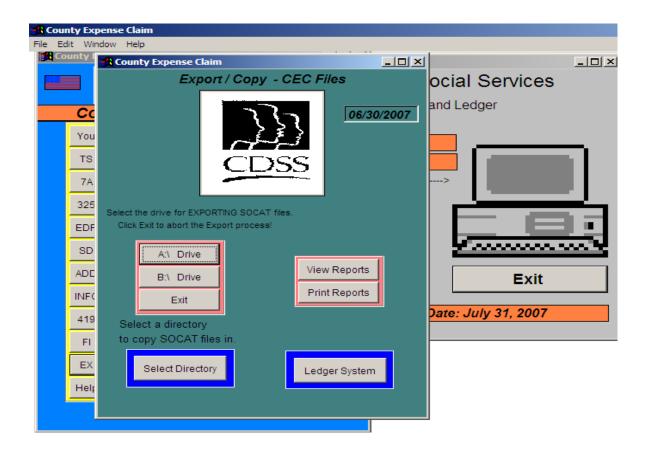
The upper left-hand corner will display the time period and the "Round" completed. There may be multiple "close outs" for any federal and/or state fiscal year. Each version is identified by a "Round." As with any other funding page, only those programs affected will be displayed.

- Program Code/Title: Displays the program title.
- □ **Total Prg. Cost to Fund:** Displays the total program cost to be funded.
- □ **Federal Share/Ratio:** Displays the federal reimbursement amount and ratio for each program.
- State Share/Ratio: Displays the state reimbursement amount and ratio for each program.
- Health Share/Ratio: Displays the health reimbursement amount and ratio for each program.
- County Share/Ratio: Displays the county share amount and ratio for each program.

Note: This is a CDSS generated report and can not be printed from the CEC Template. Once available, this report will be sent to each County through U.S. Mail.

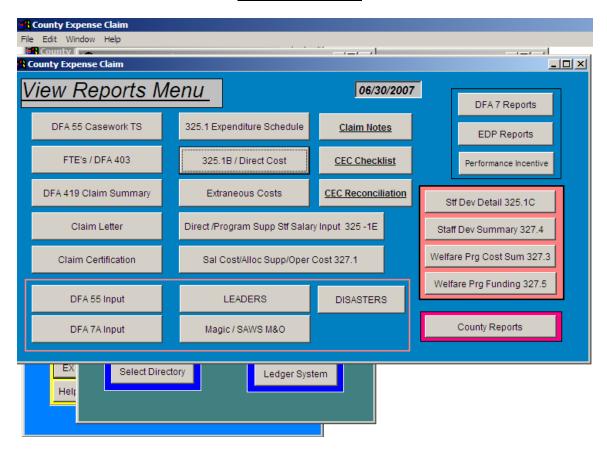
County Expense Claim Reconciliation

Export / Copy Menu Screen

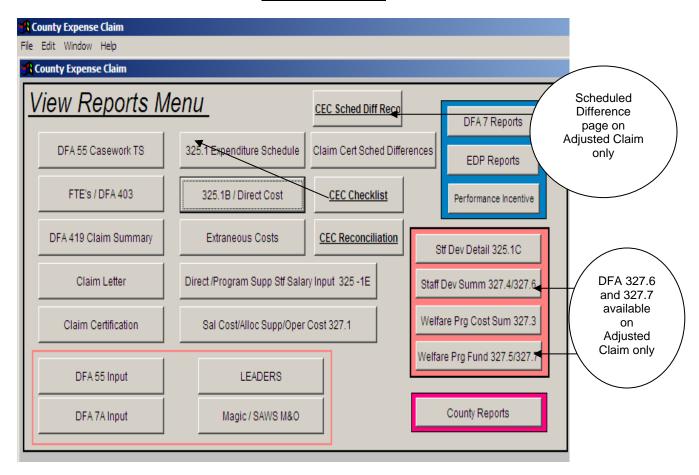


*Hint: Do this process twice.

Original CEC Reports Menu



Adjusted CEC Reports Menu



*Hint: On adjusted claims, Claim Cert Sched Differences should be run first prior to reconciliation.

County Expense Claim Reconciliation

The CEC Reconciliation report determines if the input and the output pages of the CEC balance.

After all data has been input into the CEC, go to the Export/View/Print (EX) to have the claim calculate the data.

The reconciliation page is found on the Reports menu. Click on the CEC Reconciliation button and view the totals. If the variance is more than \$35.00 on the first line, the claim is out of balance. If the other variances are more than \$10.00, the claim is out of balance.

Check the Reconciliation totals against the source documents to ensure that the claim balances to the source document totals.

The first section is Total Allowable Welfare Cost "from DFA 325.1":

If the claim is off in this section, look at the input pages on the expenditure schedule main menu (Support Operating Costs/POS, Direct Cost Input, and Itemized Extraneous Costs).

The second section is Staff Development "from DFA 325.1c":

If the claim is off in this section, look at the input pages on the staff development main menu (Staff Development Costs to Function, Staff Development Direct-to-Program, and Staff Development Personal Services).

The third section is Support Staff "from the DFA 7A and 7B":

Check the input to the Support Staff Time Studies and Salaries.

The last section is EDP "EDP reports":

If the claim is off in this section, look at the input pages on the Electronic Data Processing Main Menu (M&O by Functions, M&O Functions Allocation, M&O Direct to Program, Single & Multi-Function Development, Multiple Dev. Projects Charged to a Single Program Code, Development Direct to Program, and Personal Services/Direct Billed/Allocated).

Submitting the CEC

Below are instructions for uploading completed CEC Claim files to the CDSS Extranet. This procedure requires Microsoft's WinZip software.

- Using Windows Explore, create a new folder and name it St_Files_Mo_YY (for example St_Files_Mar_07).
- 2. Using the CEC Claiming System Template, click on the "EX" button from the main menu and go through the system update process. Do not use Explore to determine which files to copy to the St_Files_Mo_YY folder.
- 3. Updating the CEC System Ledgers is optional.
- 4. Click the "Select Directory" button and the system will then allow you to select a folder to copy the required CEC files to.
- 5. Using the "Select Directory" dialogue box, locate and select the St_Files_Mo_YY folder. The system will now copy the files to the selected folder.
- 6. Close the CEC Claiming System Template
- 7. Using Windows Explore, locate and open the St_Files_Mo_YY folder.
- 8. Highlight any one of the files within the folder, and then hold down the control key (Ctrl) and press the letter "A" key. This will highlight all of the files within the folder.
- 9. Right click on any one of the highlighted files. A dialogue menu box will appear. Select "Add to Zip" option from the menu.
- 10. A new dialogue box will appear prompting a name for the zip file to be entered. Name the file cec.YY-YY.Mo.xx.zip; with the xx representing your County Number (for example cec.06-07.Mar.33.zip).
- * NOTE: Do not type the zip filename over the path displayed in the dialogue box. If the path is overwritten, the zip file will be stored in a location on the hard drive other than the folder where the highlighted files reside.
 - 11. While still in the WinZip dialogue box, create a self-extracting executable file by selecting "Actions" from the options at the top of the WinZip dialog box.
 - 12. From the "Actions" submenu, select the "Make...Exe File" option.

- 13. Once the process is complete, WinZip will provide a prompt asking the following question: "Do you want to test it now?". Select "No".
- 14. Close all of the WinZip dialogue boxes.
- 15. In your internet browser type in the following link and press enter:

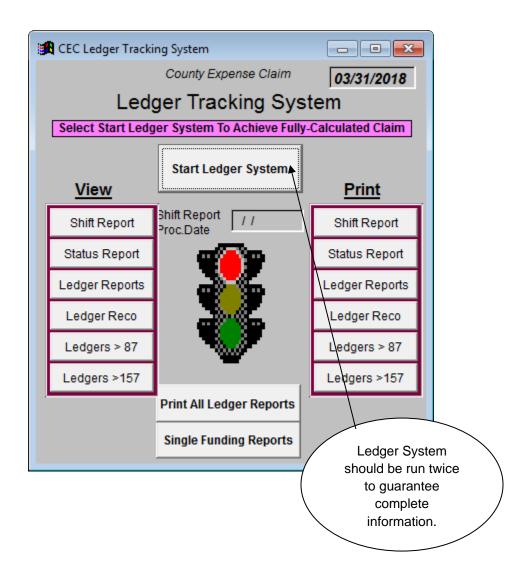
https://secure.dss.cahwnet.gov/admin/finance/cec/

- 16. In the drop-down menu that is displays "ALAMEDA", find your county's name and click on it so that the name stays visible.
- 17. In the input field directly above the drop-down field, type your county's name (this field is case sensitive and must be typed exactly as displayed in the field below).
- 18. Click the "Submit Query" button.
- 19. Click the "Upload" button on the right-hand side of the screen.
- 20. A County Uploads screen should appear. Working your way from the first input field to the last; input the following:

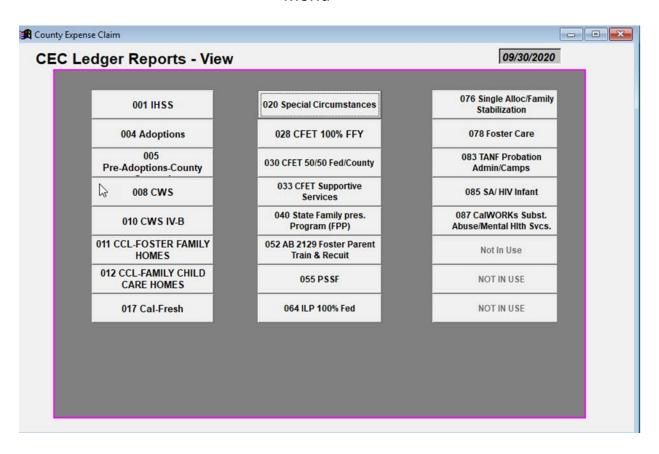
| Where it says "Please enter your full name", enter your name. |
|---|
| Where it says "Please enter your Phone", enter 9166541084 (no |
| parenthesis, period, or spaces) |
| Where it says "Enter password", enter eric (lower case) |

- * NOTE: The questions provided in step 20 are not examples. The entries for phone number and password must be performed exactly as stated.
 - 21. Click the button named "Browse". Use the "Choose File" window that appears to locate the file named cec.YY-YY.Mo.xx.exe from the folder named St Files Mo YY.
 - 22. Click on the file to highlight it, click "Open", and then click "submit file". If the system then indicates that the process is complete, you have successfully uploaded your claim and can now exit from the Extranet.
 - 23. Send an e-mail message to the csystems@dss.ca.gov and cec@dss.ca.gov address advising the County Support Section staff that you have uploaded your claim to the CDSS Extranet. Include in this e-mail a scanned copy of your CEC Certification page, the completed AFDC Foster Care Federal and Non-Federal Persons Count Form, and the completed Adoptions Federal and Non-Federal Persons Count Form.

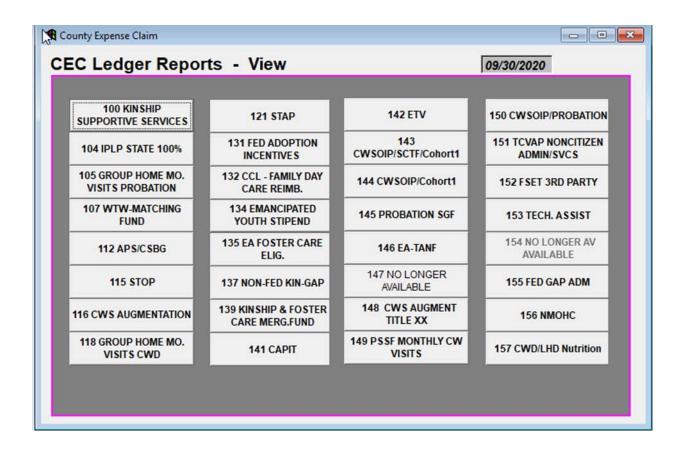
<u>Ledgers Tracking System</u> Menu Screen



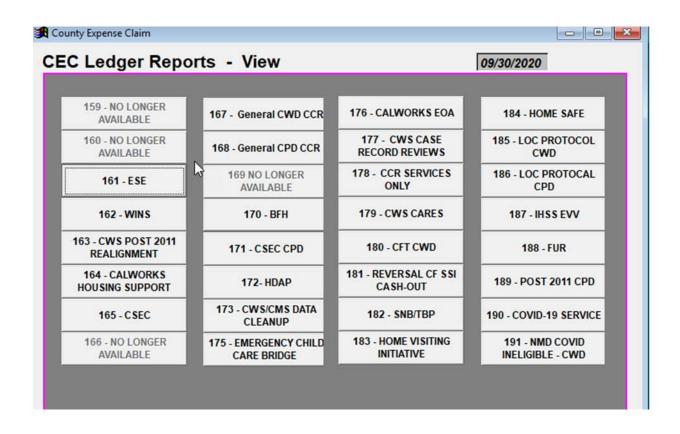
Ledger Reports #001 - 087 Menu



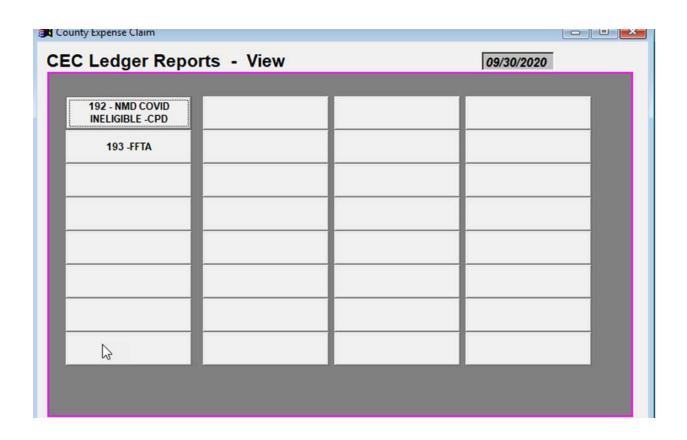
Ledger Reports Greater than #087 Menu



Ledger Reports Greater than #157 Menu



Ledger Reports Greater than #191 Menu



CEC Ledgers

The ledger pages within the CEC are used to track allocations that the County Agency receives to operate the welfare programs. Allocation amounts are transmitted to County Agency via CFL's from the **C**ounty **F**inancial **A**nalysis **B**ureau (CFAB) and entered into the ledgers by CDSS County Systems Unit. Total expenditures flow through the CEC from program codes utilized by the County Agency for a particular program.

Purpose of the Ledgers

The purpose of the ledgers is to track expenditures against allocations. It is important to remember the following about the CEC ledgers:

- □ Not all expenditures are tracked on the ledger system (for example Medi-Cal).
- □ The ledger system is set up to address CDSS needs.
- The ledger system can assist the counties in tracking allocations.
- Counties are cautioned not to entirely depend on the ledger system to track their allocations.
- Counties should maintain their own ledger tracking systems to capture their federal/state/county expenditures.
- □ Federal programs can have a state fiscal year.
- Please note that allocation letters are updated each fiscal year and through out the year. You should always refer to the most recent CFL.
- SUO codes are used when programs exceed their allocations to shift over runs to the appropriate funding source.
- CDSS, if necessary, will transfer funds at close out.

Description of Ledger by Column

- Program Name: Displays the program name of the allocation.
- Allocation: Displays the County Agency allocation for the program.
- □ **Total Exp:** Displays the total federal or state expenditures for the program based on the ledger type.
- Bal/OM: Displays the remaining balance of the allocation. If the allocation has been exceeded the program is in overmatch status.
- Ledger Number: Displays the number associated with the program and is assigned by the County Systems Unit.
- Ledger Type: Displays whether the allocation is a federal or a state allocation.

- Reporting Period: Displays the reporting period of the allocation. The reporting period may be a federal fiscal year (FFY) which runs from October 1 through September 30, or a state fiscal year (SFY) which runs from July 1 through June 30.
- Proc Dte: Displays the date the Quarterly Claim is processed.
- Quarter: Displays the Quarter when the transaction is processed.
- □ **Tran Type:** Displays the type of transaction. Transaction types include the following:
 - **OC** Original Claim
 - A1 Adjustment Claim (1 represents a first Adjustment Claim, 2 the second, etc.)
 - C1 Closeout Claim (Round 1, etc.)
 - **SF** Shift
 - **JE** Journal Entry
 - **MO** Maintenance of Effort
 - **OS** Other shift
- □ **Prgcode:** Displays the three digit program number.
- □ **Fed:** Displays the federal reimbursement amount of the expenditures.
- State: Displays the state reimbursement amount of the expenditures.
- □ **County:** Displays the county share of the expenditures.

Limitations of the Ledgers

Some of the CWS related costs are not displayed in the CWS Basic Ledger (#008). The only codes whose costs will be displayed in this ledger are those for which there is a state share of costs, since this ledger is only concerned with controlling the state share of costs such as SUO codes. This is true for all ledgers that have a share of costs to be controlled to a specific capped allocation.

Allocations not Tracked by a Ledger

All ledgers capture expenditures from the Funding Pages (DFA 327.4's and DFA 327.5's for Original Claims and DFA 327.6's and DFA 327.7's for Adjustment Claims) after the Sharing Ratios have been applied.

Since Performance Incentives

are backed out prior to the application of Sharing Ratios, the performance incentives will not appear on the CEC Ledger System.

Medi-Cal has an allocation that is developed and controlled by the California Department of Health Services; and while these costs are reported on the CEC, there is no ledger to track Medi-Cal.

CEC Ledger Tracking System Shift Report

The Shift Report is part of the Ledger Tracking System of the County Expense Claim. This report displays the shifts that have occurred for a particular quarter.

- Allocation #/Program #/Title: Displays the allocation/ledger number where the shift occurs, the type of shift that occurred (see CEC-Ledger page for reference), the program code, and the program title that the shift was applied to.
- Note: Explains the various types of shifts (i.e., SF, OS, etc.).
- □ **Federal:** Displays the amount of expenditures shifted to or from federal funds.
- □ **State:** Displays the amount of expenditures shifted to or from state funds.
- Health: Displays the amount of expenditures shifted to or from health funds.
- County: Displays the amount of expenditures shifted to or from county funds.

CEC Ledger Tracking System Status Report

The Status Report displays each County Agency's allocations and the expenditures to date against these allocations. The report also displays the expended percentage of the allocations. This report contains year-to-date information.

- Allocation #/Title: Displays the allocation/ledger number where the expenditures are charged, the claim type, and the program title.
- □ **Note:** Explain the various claim types (i.e. A1=adjustment claim).
- Allocation: Displays the allocation amount by ledger.
- □ **Federal:** Displays the amount of federal dollars expended for the allocation/ledger.
- State: Displays the amount of state dollars expended for the allocation/ledger.
- Health: Displays the amount of health reimbursement dollars expended for the allocation/ledger.
- □ **Balance:** Displays the balance remaining for the allocation.
- Expend %: Displays the percentage of the allocation expended.

Single Shift Ledgers

The County Expense Claim Ledger System for the single shift ledgers are as follows:

| , | |
|----------|---|
| Ledger # | Program |
| 004 | Adoptions * |
| 005 | Pre-Adoption County Counsel |
| 040 | State Family Preservation Program (FPP) * |
| 052 | AB 2129-Foster Parent Training & Recruitment * |
| 055 | Promoting Safe & Stable Families (PSSF) |
| 078 | Foster Care * |
| 085 | Substance Abuse / HIV Infant Program * |
| 087 | CalWORKs Substance Abuse (SA) & Mental Health (MH) |
| 100 | Kinship Support Services * |
| 105 | Group Home Monthly Visits – Probation * |
| 115 | Supportive & Therapeutic Options Program (STOP) * |
| 121 | Specialized Training for Adoptive Parents Program (STAP) * |
| 131 | Fed Adoption Incentives |
| 134 | Emancipated Youth Stipends (EYS) * |
| 135 | Foster Care Emergency Assistance (EA) TANF * |
| 137 | Non-Fed Kin-GAP |
| 139 | Kinship & Foster Care Emergency Funds * |
| 141 | Child Abuse Prevention, Intervention, and Treatment (CAPIT) * |
| 142 | Chafee Post Secondary Education and Training Vouchers (ETV) |
| 144 | CWSOIP/Cohort1 |
| 150 | CWSOIP/Probation * |
| 151 | TCVAP Non-Citizen Admin/Services |
| 152 | CFET 3 rd Party Reimbursement |
| 153 | Technical Assistance Pilot |
| 154 | IHSS Fraud & Integrity Program |
| 155 | Fed-GAP Administration * |
| 156 | Non-Medical Out of Home Care (NMOHC) |
| 160 | CalFresh Nutrition Education (Get Fresh) |
| 161 | Expanded Subsidized Employment (ESE) |
| 164 | CalWORKs Housing Support ** |
| 165 | CSEC |
| 166 | CalFresh E&T Fresno Pilot |
| 167 | General CWD CCR *** |
| 168 | General CPD CCR (Probation) *** |
| 170 | Bringing Families Home (BFH) ** |
| 171 | CSEC CPD (Probation) |
| 172 | Housing and Disability Advocacy Program (HDAP) |
| 173 | CWS/CMS Data Cleanup |
| 175 | Emergency Child Care Bridge |
| 176 | CalWORKs Educational Opportunity and Attainment (EOA) |

| gram |
|------|
| |
| |
| |
| |
| |
| |
| |
| |
| |

Please refer to your most recent Allocation CFL for specific information pertaining to the allocation of each program.

For all programs that are classified as a single shift ledger, SUO codes are only used when a county exceeds their allocation. If or when a county exceeds their allocation, over-expenditures will be shifted to county share using a single SUO code specific to each program.

- * Effective July 1, 2011, AB 118 realigns the funding for these single shift ledgers from the State to local governments and redirects specified tax revenues to fund this effort. Please note that the ledgers for these programs will no longer work as originally intended since the allocation for these programs have been set to zero. Effective with the September 2011 quarter claim, all costs to be covered by the county using the realignment funding will identified in the CEC using the SUO overmatch codes. External tracking of these costs will be required by the counties to ensure the appropriate level of realignment funds is being utilized.
- ** CalWORKs Housing Support and Bringing Families Home is available to participating counties only and funds awarded are treated as an allocation.
- *** While separate allocations are provided for Foster Parent Recruitment, Retention, and Support (FPRRS) and Resource Family Approval (RFA); both programs are tracked on one single ledger titled General CWD CCR (#167). During close-out the costs exceeding the individual allocations for each program will be adjusted accordingly and any overmatch will be shifted to the counties.

Note: The funding allocated to counties for the BFH and HDAP programs were awarded effective in FY 17/18 for a three year period (FY 17/18 through 19/20). Unlike other ledgers, all expenditures claimed during this three year period will be tracked to the same ledger.

Programs Tracked on each Ledger:

#004 Adoptions

- 117 Adoptions Case Management
- 118 Adoptions Independent
- 123 Adoptions Federal Direct Costs
- 191 SUO Adoptions

#005 Pre-Adoption County Counsel

- 512 Pre-Adoption County Counsel OVM
- 567 Pre-Adoptions County Counsel Non-Federal
- 568 Pre-Adoptions County Counsel Federal

#040 State Family Preservation Program (FPP)

- 159 FPP SPMP
- 168 FPP HR
- 174 FPP Training
- 175 FPP Services/Non-federal
- 177 FPP CM: Preventive Services (PS)
- 179 FPP CM: Foster Care
- 501 SUO FPP 0/70/0/30

#052 AB 2129-Foster Parent Training & Recruitment

- 504 AB 2129 Foster Parent Training
- 505 AB 2129 Foster Parent Training/Non-federal
- 506 AB 2129 Foster Parent Recruitment
- 507 AB 2129 Foster Parent Recruit/Non-federal
- 508 SUO Foster Parent 504-507

#055 Promoting Safe & Stable Families (PSSF)

- 515 PSSF Family Preservation Service
- 516 PSSF Family Support Services
- 521 SUO PSSF
- 675 PSSF Adoption Promotion & Support
- 676 PSSF Family Reunification

#078 Foster Care

- 029 Rosales v. Thompson
- 230 Adoption Assistance Program
- 300 STEP Eligibility
- 345 AFDC Foster Care Eligibility
- 612 SUO Foster Care Overmatch (including AAP)
- 613 AFDC Foster Care Eligibility Voluntary

#085 Substance Abuse / HIV Infant Program

137 – Options for Recovery/Foster Parent Training

- 172 Options for Recovery
- 195 SUO Options for Recovery/FPT Nonfed
- 523 Options for Recovery Recruitment
- 561 SUO Options for Recovery/Rec Nonfed

#087 CalWORKs Substance Abuse (SA) & Mental Health (MH) Programs:

- 625 CalWORKs MH Services
- 628 CalWORKs SA Treatment
- 632 SUO CalWORKs SA/MH Treatment

#100 Kinship Support Services

- 328 SUO Kinship Support Services
- 582 Kinship Support Services

#105 Group Home Monthly Visits – Probation

- 004 Probation Peer Review
- 042 SUO Group Home Visits (Probation)
- 329 SUO Group Home Visits/Peer Review (Probation)
- 579 Monthly Visits for Group Home (Prob)
- 581 Nfed Monthly Visits/Grp Homes/Prob.

#115 Supportive & Therapeutic Options Program (STOP)

- 549 SUO STOP
- 588 Supportive and Therapeutic Options (STOP)

#121 Specialized Training for Adoptive Parents Program (STAP)

- 005 STAP Case Management
- 006 STAP Respite Care
- 050 SUO STAP

#131 Fed Adoption Incentives

- 151 Fed Adopt Guardianship Incentives
- 152 SUO Adopt Guardianship Incentives

#134 Emancipated Youth Stipends

- 111 Emancipated Youth Stipends
- 112 SUO Emancipated Youth ILP

#135 Foster Care Emergency Assistance (EA) TANF

- 199 SUO EA (FC)
- 223 EA Foster Care Eligibility

#137 Non-Fed Kin-GAP

- 031 Non-Federal Kin-GAP Program Eligibility
- 044 SUO Non-Fed Kin-GAP

#139 Kinship & Foster Care Emergency Funds

493 – SUO – Kinship/FC Emergency Funds (Non-Fed Discount Code)

562 – Kinship & Foster Care Emergency

563 – SUO – Kinship/Foster Care Emergency

#141 Child Abuse Prevention, Intervention, and Treatment (CAPIT)

167 - CAPIT

696 - SUO - CAPIT

#142 Chafee Post Secondary Education and Training Vouchers (ETV)

067 - Education and Training Voucher

068 - SUO - Education and Training Voucher

#144 CWSOIP/Cohort1

037 - CWSOIP/Cohort1

039 - SUO NFED CWSOIP/Cohort1

059 - CWSOIP Non-Fed SGF/Cohort1

060 - SUO Cohort 1A Adm/Trg

#150 CWSOIP/Probation

703 – CWSOIP/Probation (A 12/07)

704 – CWSOIP/Probation Nonfed (A 12/07)

705 – SUO – CWSOIP/Probation (C 12/07)

#151 TCVAP Non-Citizen Admin/Services

713 - TCVAP Noncitizen - Admin

714 – TCVAP Noncitizen – Services

715 - SUO - TCVAP Noncitizen ADM/SVCS

#152 CFET 3rd Party Reimbursement

339 - SUO - CFET 3rd Party Reimb. O/M

#153 Technical Assistance Pilot

668 - Technical Assistance Pilot (A 6/09)

669 - SUO - Technical Assistance Pilot

#154 IHSS Fraud & Integrity Program

742 – SUO – IHSS Fraud & Program Integrity

#155 Fed-GAP Administration

747 - KinGAP Title IV-E Eligible (A 03/11)

815 - SUO - KinGAP Title IV-E Elig (A 03/11)

#156 Non Medical Out of Home Care (NMOHC)

135 - SSI-SSP / OHC

833 - SUO - SSI-SSP / OHC (A 09/11)

975 - CCWIS-EDP M&O State Only

#161 Expanded Subsidized Employment (ESE)

372 - ESE Administration/Services Federal

373 - SUO ESE Overmatch

374 – ESE Non-Administration Federal

376 – ESE Administration/Services Non-Federal

378 – ESE Non-Administration Non-Federal

949 – ESE Administration Non-MOE

950 – ESE Non-Administration Non-MOE

#164 CalWORKs Housing Support

893 - CalWORKs Housing Support Non-MOE Case Management

894 - CalWORKs Housing Support Non-Fed

895 – CalWORKs Housing Support Federal

896 – SUO CalWORKs Housing Support

#165 Commercially Sexually Exploited Children (CSEC)

915 - CSEC Non-Federal Discount

918 - CSEC Youth Training and Services

919 - SUO Overmatch CSEC

920 - CSEC Protocol and Development

928 – Fed Preventing Sex Trafficking and Runaway Activities

951 - Fed Preventing Sex Trafficking and Runaway Activities - Pre-Placement

#166 CalFresh E&T Fresno Pilot

930 – Fresno E&T Pilot

931 – SUO Fresno E&T Pilot

#167 General CWD CCR

888 - Resource Family Approval

898 – Resource Family Approval Non-Federal

932 - FPRRS Federal

933 – SUO CWD CCR Overmatch

934 - FPRRS Non-Federal

935 – FPRRS Foster Parent Training Federal

#168 General CPD CCR (Probation)

889 - Resource Family Approval Proj

897 – Resource Family Approval Probation Non-Federal

939 – Probation FPRRS Federal

940 – Probation FPRRS Staff Dev

941 – Probation FPRRS NonFed

942 – SUO CPD CCR OVM

943 – Probation FP FPRRS Training

- 947 Probation Child & Family Team
- 948 Probation Child & Family Team Non-Federal
- 955 Probation Child & Family Team Non-Federal Detention

#170 Bringing Families Home (BFH)

- 484 O/M SUO BFH
- 496 Bringing Families Home

#171 CSEC CPD (Probation)

- 929 PROB FED PREV SEX TRF & RUNAWAY(C9/17)
- 952 PROB PREV SEX TRAF ACT-CAND (C9/17)
- 958 SUO CPD CSEC O/M (A9/17)

#172 HDAP

- 956 HDAP Administration
- 957 SUO HDAP Admin O/M

#173 CWS/CMS Data Cleanup

365 - CWS/CMS Data Clean Up

#175 Emergency Child Care Bridge

- 381 Emergency Child Care Bridge
- 382 Emergency Child Care Bridge Training
- 387 SUO Non-Fed ECCB
- 388 ECCB O/M

#176 CalWORKs EOA

- 961 CalWORKs EOA Federal
- 962 CalWORKs EOA Non-Federal
- 963 SUO CalWORKs EOA O/M

#177 CWS Case Record Reviews

- 476 Contracted Case Reviews
- 922 CWS CASE REVIEW (A12/14)
- 765 SUO O/M CWS CASE RECORD REVIEWS(A3/18)

#179 CWS Cares

- 528 CWS-NS Develop & Implement
- 672 CWS CARES Financial Management
- 673 CWS CARES Resource Management
- 674 CWS CARES Eligibility
- 965 CWS Cares Intake
- 966 CWS Cares Case Management
- 967 CWS Cares Courts
- 968 CWS Cares CALS
- 969 SUO CWS CARES Non-Federal

410 - SUO O/M CWS Cares

#180 Child Family Teams

438 – SUO CFT O/M

944 – CFT Federal

945 - CFT Non-Federal

#182 Supplemental Nutrition Benefit & Transitional Benefit Program

442 – SNB and TNB (A6/19)

444 – SUO SNB/TNB (A6/19)

#183 Home Visiting Program (HVP)

422 – Home Visiting Program-Fed (A3/19)

424 – Home Visiting Program-NonFed (A3/19)

426 – Home Visiting Program-NF/NM (A3/19)

436 – SUO Home Visiting Program-O/M (A3/19)

#184 Home Safe

766 - Home Safe (A3/19)

767 - SUO Home Safe O/M (A3/19)

#185 Level of Care Program CWD

414 – HBFC LOCP CWD (A3/19)

416 – SUO HBFC LOCP CWD Non-Federal (A3/19)

462 – AAP LOCP CWD (A3/19)

472 - SUO AAP LOCP CWD Non-Federal (A3/19)

768 – SUO LOCP CWD O/M (A3/19)

#186 Level of Care Program PROB

418 – HBFC LOCP CPD (A3/19)

420 - HBFC LOCP CPD Non-Federal (A3/19)

769 – SUO LOCP CPD O/M (A3/19)

#187 IHSS Electronic Visit Verification (EVV) Program

979 - IHSS Electronic Visit Verification PCSP/Plus

980 - IHSS Electronic Visit Verification Non-PCSP/Plus

981 - SUO IHSS EVV

#188 FURS Protocol & Development

985 - FURS Protocol & Development

994 – FURS Mobile Response

986 - SUO OM FURS

#191 NMD COVID-19 Ineligible – CWD

794 - Shift GF% to NMD COVID Ineligible-CWD

795 – SUO O/M NMD COVID Ineligible-CWD

#193 Family First Transaction Act (FFTA)

798 – FFTA Admin and Planning

799 - SUO FFTA O/M

Example: #142 Chafee Post Secondary Education and Training Vouchers (ETV)

For Ledger 142, if a county exceeds their allocation, over-expenditures will be transferred to county share using SUO code 068 (SUO – ETV). For example, if a county's allocation for the fiscal year is \$100,000 and their total expenditures are \$150,000; \$50,000 will be shifted to the county using SUO code 068.

Ledger: 142

| | Total | Federal | State | County |
|---------|-----------|------------|-------|----------|
| SUO 067 | \$150,000 | \$150,000 | \$0 | \$0 |
| SUO 068 | \$0 | (\$50,000) | \$0 | \$50,000 |

In Home Supportive Services Ledger

The County Expense Claim Ledger System for In Home Supportive Services (IHSS) is ledger number 001.

Effective FY 19/20, the IHSS administration will no longer be a component of the IHSS MOE. Instead, counites will receive a GF allocation for the IHSS administration activities which will be used as match to draw down federal Title XIX funds for eligible costs. County expenditures for IHSS administration will be reimbursed using 100 percent GF for the nonfederal share. Once a county's allocation is fully expended, the GF share will shift to 100 percent county only for the nonfederal share of costs.

Effective FY 17/18, CDSS will reimburse the counties for the federal and state shares of the IHSS county administration expenditures. The state share will be reimbursed up to the GF allocation for county IHSS administration. The county share of these expenditures will count towards the IHSS county administration component of the county IHSS MOE. Any expenditures that exceed the administration GF allocation will be shifted to county only via SUO 193 and while these county expenditures will continue to be eligible to draw down federal Title XIX funds, they will not count towards the services portion of the IHSS MOE.

Effective FY 17/18, an allocation was instated for the IHSS Administrative program and new SUO codes were established to ensure each county maximizes the GF available and meets their county MOE requirements. Examples of the new SUO codes, 792 and 366, are provided below. SUO Code 193 will continue to shift all general fund overmatch to county.

Between FY 12/13 and FY 16/17, counties had an IHSS MOE requirement in lieu of paying a fixed share of the nonfederal IHSS costs. SUO Code 792 has been established to shift the county share of the IHSS administrative expenditures to the State General Fund. CDSS will be billing the counties for the MOE requirement outside of the CEC.

Prior to FY 12/13, IHSS was considered a single shift ledger, meaning an SUO code was only used when a county exceeded their allocation. If or when a county exceeds their IHSS allocation, over-expenditures were shifted to county share using a SUO 193. Currently, the IHSS ledger on the Original Submitted Claim is still tracking county expenditures as if there was no MOE in place. However, all county expenditures appearing on the IHSS Ledger is being shifted to State on the DFA 327.5's pages of the CEC.

Programs Tracked on IHSS Ledger:

003 – IHSS Quality Assurance 023 – IHSS Advisory Committee 102 – IHSS – Skilled Professional Medical Personnel

103 - IHSS - Pers Care Svc Program (PCSP) HR

104 – IHSS – IHSS-Non HR/PCSP/Plus Option

193 - SUO - IHSS

272 - IHSS - Conlan v Bonta PCSP

330 - IHSS Fraud

739 - IHSS Anti-Fraud Background Checks

743 - IHSS Anti-Fraud Initiative

836 - IHSS Provider Exclusion

990 - IHSS Outreach COVID-19 HR/PCSP

991 - IHSS Outreach COVID-19 Non-HR/Non-PCSP

982 - SUO O/M IHSS EVV to IHSS Admin

Note: The following examples are only relevant for FY 17/18 and FY 18/19. Effective September 2019 SUO codes 792 and 366 were deleted and the sharing ratios for PC 003 and PC 104 changed.

Example #1

The example below demonstrates the shift that will occur if counties have met their MOE and still have general fund available within their allocation.

Allocation = \$500,000 MOE = \$150,000

The county share calculated within the CEC for all expenditures claimed to the IHSS programs in excess of the county's MOE is shifted to general fund using SUO 792 on ledger 001 provided the County is within their allocation.

DFA 327.5 (Funding Pages)

| | Total | Federal | State | County | |
|---------|-----------|-----------|-----------|------------|--|
| PC 003 | \$100,000 | \$50,000 | \$35,000 | \$15,000 | |
| PC 103 | \$600,000 | \$300,000 | \$210,000 | \$90,000 | |
| PC 104 | \$200,000 | \$0 | \$140,000 | \$60,000 | |
| PC 739 | \$50,000 | \$25,000 | \$25,000 | \$0 | |
| SUO 792 | \$0 | \$0 | \$15,000 | (\$15,000) | |

Example #2

The example below demonstrates the shift that will occur if counties have not met their MOE by the end of the fiscal year.

Allocation = \$500,000 MOE = \$150,000 The county share calculated within the CEC for all expenditures claimed to the IHSS programs in excess of the county's MOE is shifted to general fund using SUO 792 on the ledger 001 provided the County is within their allocation.

DFA 327.5 (Funding Pages)

| , , | Total | Federal | State | County |
|---------|-----------|-----------|------------|----------|
| PC 003 | \$100,000 | \$50,000 | \$35,000 | \$15,000 |
| PC 103 | \$400,000 | \$200,000 | \$140,000 | \$60,000 |
| PC 104 | \$150,000 | \$0 | \$105,000 | \$45,000 |
| PC 739 | \$50,000 | \$25,000 | \$25,000 | \$0 |
| SUO 366 | \$0 | \$0 | (\$30,000) | \$30,000 |

Example #3

The example below demonstrates the shift that will occur if counties have exceeded their allocation and have met their MOE by the end of the fiscal year.

Allocation = \$250,000 MOE = \$100,000

The county share calculated within the CEC for all expenditures claimed to the IHSS programs in excess of the county's allocation is shifted to general fund using SUO 193 on the ledger 001.

DFA 327.5 (Funding Pages)

| | Total | Federal | State | County |
|---------|-----------|-----------|------------|----------|
| PC 003 | \$100,000 | \$50,000 | \$35,000 | \$15,000 |
| PC 103 | \$400,000 | \$200,000 | \$140,000 | \$60,000 |
| PC 104 | \$150,000 | \$0 | \$105,000 | \$45,000 |
| PC 739 | \$50,000 | \$25,000 | \$25,000 | \$0 |
| SUO 366 | \$0 | \$0 | (\$55,000) | \$55,000 |

Child Welfare Services Ledgers

The County Expense Claim Ledger System for Child Welfare Services (CWS) is ledger numbers 008, 010, 116, 146 and 148.

The CWS allocation consists of Federal Title IV-B, Title IV-E, Title XIX, Title XX, Temporary Assistance for Needy Families (TANF) funds, and SGF. All of these funding streams have different constraints as to their utilization and because of the complexities of the program; they are not tracked in a consistent manner. The shifts that occur between these ledgers are further explained in the FAQ section.

The allocation has the following components.

- CWS Basic Allocation
- EA-TANF
- EA Title IV-E
- Special Care Incen & Asst Program (SCIAP)
- CWS/CMS System Support Staff
- CWS/CMS Staff Development
- Kin-Gap Savings
- Minor Parent Investigations
- Minor Parent Services (MPS)
- □ Livescan / Background Checks
- Relative Home Approvals
- Multiple Relative Home Approvals
- Grievance Review for Relative Home Approvals
- County Self Assessment & SIP
- Data Requirements for New Activities
- Peer Quality Case Review
- □ AB-408 Child Relationships

Effective July 1, 2011, AB 118 realigns the funding for CWS from the State to local governments and redirects specified tax revenues to fund this effort. Please note that the ledgers for the CWS programs will no longer work as originally intended since the allocations for CWS have been set to zero. Effective with the September 2011 quarter claim, all costs to be covered by the county using the realignment funding will identified in the CEC using the SUO overmatch codes. External tracking of these costs will be required by the counties to ensure the appropriate level of realignment funds is being utilized.

Children Welfare Services (#008)

Only state funds for all of the above components are tracked in this ledger. In effect, all of the components of the state funds are rolled together.

CWS IV-B (#010)

Only Federal Title IV-B funds are tracked here. This is a small allocation and these funds are generally expended in the first quarter. Costs are claimed to PC 146. Through the use of SUO codes, funding will be shifted from SGF to Federal IV-B. This requires no input by the County. SUO code 164 funds those claimed costs at 75/17.5/7.5 (federal/state/county) to utilize the IV-B Funds. Expenditures exceeding the IV-B allocation are then moved to SUO code 596 and funds the overmatch at 70/30 (state/county). SUO code 596 is tracked in both the IV-B Ledger (010) and the CWS Basic Ledger (008). The federal costs of SUO code 596 is tracked to Ledger 010, and the SGF costs are tracked to Ledger 008.

CWS Augmentation (#116)

State funds, which are a portion of the CWS Augmentation, are tracked here. This allocation also includes federal funds, which are not tracked in a ledger. These funds are available after the state CWS funds are expended and require no county match. The system also includes SUO code 808 (the overmatch code for the CWS Basic allocation) and SUO code 122 (which funds the CWS Augment).

Group Home Monthly Visits (#118)

Group home monthly visits are conducted by social workers. Fifty percent of the allocation was distributed based on each county's percent to the statewide total of actual Group Home Monthly Visits Welfare expenditures as claimed on the CEC for the four most recent quarters. The remaining fifty percent of funds were distributed based on each county's percent to the statewide total welfare supervised group home placements extracted from the CWS/CMS for calendar year. The out-of-state portion of the allocation was distributed based on each county's percent to the statewide total of welfare supervised children in out-of-state group home placements extracted from the CWS/CMS for the calendar year. Funds were adjusted to ensure counties a minimum floor of \$1,000.

The non-federal discount ratio is automatically applied to PC 577 and the non-federal portion is shifted via PC 586 which is funded at 100 percent of the SGF. Expenditures exceeding the Group Home Monthly Visits allocation, overmatch costs are shifted out of ledger 118 using SUO 045 and into the CWS Basic allocation using SUO 051.

EA-TANF (#146)

Only Federal EA-TANF funds are tracked here.

CWS Augment Title XX (#148)

CWS Augment Title XX funds are tracked here. SUO code 809 funds the Title XX Augment expenditures. SUO code 120 is used for the overmatch code. A shift will occur to Ledger 116 when the allocation is exceeded by the use of SUO code 122.

Federal Title XX

These are alternative federal funds, which are available to the state. A SUO shift utilizes these funds using SUO codes 171 and 173.

Federal Title IV-E

These are the main federal funds available for CWS. These funds are not capped but have the restriction that they cannot be used for services.

Program Tracked on the CWS Ledgers:

#008 Child Welfare Services

- 007 Relative/Non-Relative Home Approvals
- 008 SUO Relative/Non-Relative Home
- 009 Extended Voluntary Court-Related
- 024 Shasta's Children's Prog. Consortia NF
- 051 SUO Group Home Monthly Visits
- 057 SUO Emergency Hotline IV-E to TANF
- 058 SUO Emergency Hotline TANF
- 088 Peer Quality Case Review
- 089 SUO Peer Quality Case Review
- 100 Special Care Incen. & Assist Program
- 106 EA-CO OP-ESC (1-30 Days)
- 107 EA-CO OP-ESC (Over 30 Days)
- 126 Shasta's Children's Program Consortia
- 134 EA-Contracted ESC (1-30 Days)
- 136 EA-Contracted ESC (Over 30 Days)
- 138 CWS-SPMP
- 143 CWS-Eligibility Determination
- 144 CWS-Health Related
- 145 CWS-Training
- 147 CWS-Court Related Activities
- 148 CWS-Case Management
- 164 SUO CWS IV-B 146
- 171 SUO CWS Title XX to Ledgers
- 176 Title IV-E CAP Develop
- 196 SUO EA/IV-E Cost Shift (Pull Costs)
- 197 SUO EA/IV-E Cost Shift (Funding)
- 198 SUO EA CWS Non-Fed Basic
- 358 SUO CWS/Background Check
- 359 CWS Livescan/CLETS Background Checks
- 513 EA Emergency Response (ER)
- 520 EA Crisis Resolution (CR)
- 531 SUO EA-Case Management TANF
- 536 CCWIS-EDP M&O IV-E
- 544 CWS Minor Parent Investigations (AB 908)
- 556 CWS MPS (AB 908)

- 557 CWS/CMS Staff Development
- 558 CWS/CMS Staff Development NF
- 575 CWS Training Admin
- 596 SUO CWS IV-B Non-Fed
- 707 Gomez Grievance Hearings
- 709 State Mandated Activities
- 732 Family Case Planning for Better Outcomes
- 734 SUO CWS Case Management (A 9/09)
- 793 Reduce GF% NMD COVID Ineligible-CWD
- 828 Peer Review Non-Title IV-E
- 841 EFC Court Related
- 842 EFC Case Management
- 808 SUO CWS Emergency Relief 70-30
- 971 CCWIS-EDP M&O-TANF 50
- 972 CCWIS-EDP M&O-Title XIX-HR
- 973 CCWIS-EDP M&O-Title XIX
- 976 CCWIS-EDP M&O-State 70
- 977 CCWIS-EDP M&O-State 50
- 978 CCWIS-EDP M&O-County Only

#010 CWS IV-B

- 164 SUO CWS IV-B 146
- 596 SUO CWS IV-B Non-Fed

#116 CWS Augmentation

- 122 SUO CWS Augment SGF
- 166 SUO CWS 146

#118 Group Home Monthly Visits

- 577 Monthly Visits for Group Home Placements/CWD
- 586 Non-Federal Monthly Visits for Group Home Placements

#146 EA-TANF

- 106 EA-CO OP-ESC (1-30 Days)
- 107 EA-CO OP-ESC (Over 30 Days)
- 134 EA-Contracted ESC (1-30 Days)
- 136 EA-Contracted ESC (Over 30 Days)
- 513 EA Emergency Response (ER)
- 520 EA Crisis Resolution (CR)
- 970 CCWIS-EDP M&O TANF 85

#148 CWS Augment Title XX

- 120 SUO CWS AUG Title XX O/M
- 809 SUO CWS AUG Title XX Fund

Federal Title XX

171 – SUO CWS – Title XX to Ledgers 173 – SUO CWS – Title XX Funding

The following examples demonstrate how the ledgers worked prior to the implementation of Realignment 2011.

Example #1: Ledger 010

Example of Ledger 010: All expenditures are claimed to PC 146 – CWS Services/Non-federal on the DFA 327.3's and then carried forward to the DFA 327.5s P1 page to SUO code 164. Once the federal allocation has been exceeded, the overmatch expenditures are shifted to ledger 008 using SUO code 596 on the DFA 327.5s P1 page.

IV-B Allocation = \$5,000

Ledger: 010

| | Total | Federal | State | County |
|---------|----------|-----------|---------|---------|
| SUO 164 | \$15,000 | \$11,250 | \$2,625 | \$1,125 |
| SUO 596 | \$0 | (\$6,250) | \$4,375 | \$1,875 |

In this example, the federal allocation is exceeded by \$6,250 and shifted from the federal code by using PC 596. This SUO code ensures that the State does not overcharge the IV-B allocation. SUO codes 164 and 596 are then shifted from Ledger 010 to Ledger 008 – CWS Basic and the state portion is tracked against that allocation.

Example #2: Ledger 008

CWS IV-B (Ledger 010) Allocation = \$5,000 Group Home Monthly Visits (Ledger 018) Allocation = \$2,000 CWS Basic (Ledger 008) Allocation = \$700

Ledger: 010

| _ | Total | Federal | State | County |
|---------|----------|-----------|---------|---------|
| SUO 164 | \$15,000 | \$11,250 | \$2,625 | \$1,125 |
| SUO 596 | \$0 | (\$6,250) | \$4,375 | \$1,875 |

Ledger: 118

| | Total | Federal | State | County |
|---------|-----------|---------|-----------|--------|
| PC 577 | \$4,000 | \$2,000 | \$2,000 | \$0 |
| PC 586 | \$1,000 | \$0 | \$1,000 | \$0 |
| SUO 045 | (\$1,000) | \$0 | (\$1,000) | \$0 |

Ledger: 008

| | Total | Federal | State | County |
|---------|----------|-----------|---------|---------|
| SUO 164 | \$15,000 | \$11,250 | \$2,625 | \$1,125 |
| SUO 596 | \$0 | (\$6,250) | \$4,375 | \$1,875 |
| SUO 051 | \$1,000 | \$0 | \$700 | \$300 |

This example depicts the overmatch codes from ledgers 010 and 118 that are tracked against the State portion of the CWS Basic ledger (008). Overmatches to ledger 010 are shifted to ledger 008 using SUO code 596. In additional, expenditures reported to SUO 164 are also carried over to ledger 008 for tracking purposes.

Overmatches to ledger 118 are shifted out using SUO code 045 to ledger 008 using SUO code 051.

Example #3: Ledger 116

CWS Augment Title XX Allocation = \$1,000 CWS Augmentation Allocation = \$5,000

Ledger: 148

| | Total | Federal | State | County |
|---------|------------|------------|-------|--------|
| SUO 809 | \$11,000 | \$11,000 | \$0 | \$0 |
| SUO 120 | (\$10,000) | (\$10,000) | \$0 | \$0 |

Ledger: 116

| | Total | Federal | State | County |
|---------|----------|---------|-----------|---------|
| SUO 122 | \$10,000 | \$0 | \$10,000 | \$0 |
| SUO 166 | \$0 | \$0 | (\$5,000) | \$5,000 |

In this example, the allocation for ledger 148 has been exceeded by \$10,000. The overmatch expenditures are shifted out of ledger 148 using SUO code 120 to ledger 116 using SUO code 122 to be funded by the state. The allocation for ledger 116 is \$5,000 in this example. Therefore, the state portion of the allocation was exceeded by \$5,000 and the overmatch was shifted to county share via SUO code 166 leaving the county to pay \$5,000.

Example #4: Ledger 118, Group Home Monthly Visits

The Nonfed/CFAP – Families Ratio from the DFA 325.1 (line AH; column AFDC FC) is applied to the total of all Casework & Allocable Support Costs, Total EDP Costs, EA Eligible Costs, and Direct Costs reported on the DFA 327.3's to PC 577. The resulting costs are shifted to PC 586 on DFA 327.3's as Non Fed Costs. For the example given below a Nonfed/CFAP – Families Ratio of 0.250000 was applied to the total costs for PC 577 of \$4,000.

DFA 327.3

| Program Code | Casework & Allocable Support | EDP | EA Eligible | Direct | Total | Non Fed Costs |
|-----------------|---------------------------------------|---------|----------------|---------|---------|------------------|
| PC 577 | \$3,000 | \$1,000 | | \$4,000 | \$8,000 | (\$2,000) |
| PC 586 | | | | | | \$2,000 |

DFA 327.5 (Funding Pages)

| | Total | Federal | State | County |
|--------|---------|---------|---------|--------|
| PC 577 | \$6,000 | \$3,000 | \$3,000 | \$0 |
| PC 586 | \$2,000 | \$0 | \$2,000 | \$0 |

Example of Ledger 118: Group Home Monthly Visits allocation = \$4,000

(Allocation is exceeded by \$1,000)

Ledger: 118

| | Total | Federal | State | County |
|---------|-----------|---------|-----------|--------|
| SUO 045 | (\$1,000) | \$0 | (\$1,000) | \$0 |

Ledger: 008

| | Total | Federal | State | County |
|---------|---------|---------|-------|--------|
| SUO 051 | \$1,000 | \$0 | \$700 | \$300 |

(Overmatch costs on ledger 118 are reported to SUO 045 and shift out to ledger 008 using SUO 051.)

In this example, the state allocation is exceeded by \$1,000 and shifted from the state and federal codes by the same amount (since they were funded 50/50/0 with PC 577). SUO code 051 then funds the exceeded amount at 0/70/30 on ledger 008: CWS Basic and the federal share will continue to be funded. The state share of SUO code 051 is tracked against the CWS Basic allocation on ledger 008.

Example #5: Ledger 148, CWS Augment Title XX

CWS Basic SGF Allocation = \$200 CWS Augment Title XX Fed Allocation = \$100 CWS Augment SGF Allocation = \$100 Expenditures SGF = \$500

Ledger: 008

| | Total | Federal | State | County |
|---------------------|---------|---------|-------|--------|
| Cumulative CWS Exp. | \$1,429 | \$714 | \$500 | \$215 |

| SUO 808 | (\$428) | \$0 | (\$300) | (\$128) |
|---------|---------|-----|---------|---------|
|---------|---------|-----|---------|---------|

Ledger: 148

| | Total | Federal | State | County |
|---------|---------|---------|-------|--------|
| SUO 809 | \$428 | \$428 | \$0 | \$0 |
| SUO 120 | (\$328) | (\$328) | \$0 | \$0 |

Ledger: 116

| | Total | Federal | State | County |
|---------|-------|---------|---------|--------|
| SUO 122 | \$328 | \$0 | \$328 | \$0 |
| SUO 166 | \$0 | \$0 | (\$228) | \$228 |

Note: A flowchart that depicts how these ledgers works in conjunction with Ledger 118 can be found under the section titled "Ledger Flowcharts".

Example #6: Ledger 008 (CWS Basic Title XX Shift) Pre-Realignment 2011

CWS Title XX Allocation = \$2,000,000

DFA 327.5 (Funding Pages) – (Audited Sept Qtr Claim)

| | Total | Federal | State | County |
|---------|---------------|-------------|---------------|-----------|
| PC 143 | \$500,000 | \$250,000 | \$175,000 | \$75,000 |
| PC 147 | \$1,000,000 | \$500,000 | \$350,000 | \$150,000 |
| PC 148 | \$1,500,000 | \$750,000 | \$525,000 | \$225,000 |
| SUO 171 | (\$1,000,000) | \$0 | (\$1,000,000) | \$0 |
| SUO 173 | \$1,000,000 | \$1,000,000 | \$0 | \$0 |

Ledger: 008 (Sept Qtr Claim)

| | Total | Federal | State | County |
|---------|---------------|---------|---------------|--------|
| SUO 171 | (\$1,000,000) | \$0 | (\$1,000,000) | \$0 |

SUO code 171 and SUO code 173 were established to ensure counties are funded within the CWS Title XX allocation in lieu of CWS State General Fund allocation.

In this example SUO code 171 credits the state share of expenditures in CWS basic and SUO code 173 charges these expenditures against the County's Title XX allocation. **33%** of each County's Title XX allocation is used in the September and December quarter claims and the **remaining 34%** is used in the March quarter claim.

Please note that the federal shift of expenditures to SUO code 173 can only be seen on the DFA 327.5 Funding Pages on Audited Claims.

Example #7: Ledger 008 (CWS Augment Title XX and CWS Basic Title XX Shift) Post-Realignment 2011

CWS Augment Title XX Fed Allocation = \$100 CWS Title XX Allocation = \$2,000,000

DFA 327.5 (Funding Pages) – (Audited Sept Qtr Claim)

| | Total | Federal | Realign | County |
|---------|-------------|-----------|-------------|-----------|
| | | | 2011 | |
| PC 143 | \$500,000 | \$250,000 | \$175,000 | \$75,000 |
| PC 147 | \$1,000,000 | \$500,000 | \$350,000 | \$150,000 |
| PC 148 | \$1,500,000 | \$750,000 | \$525,000 | \$225,000 |
| SUO 171 | (\$500,025) | \$0 | (\$500,025) | \$0 |
| SUO 173 | \$500,025 | \$500,025 | \$0 | \$0 |

Ledger: 008 (Sept Qtr Claim)

| | Total | Federal | State | County |
|---------|-------------|---------|-------------|--------|
| SUO 171 | (\$500,025) | \$0 | (\$500,025) | \$0 |

SUO code 171 and SUO code 173 were established to ensure counties are funded within the CWS Title XX allocation in lieu of CWS Realignment 2011 funding.

In this example SUO code 171 credits the Realignment 2011 share of expenditures in CWS basic and SUO code 173 charges these expenditures against the County's Title XX allocation. One-fourth of each County's combined CWS Augment Title XX and CWS Basic Title XX allocation is shifted each quarter.

Please note that the federal shift of expenditures to SUO code 173 can only be seen on the DFA 327.5 Funding Pages on Audited Claims.

<u>Community Care Licensing – Foster Family Homes Ledger</u>

The County Expense Claim Ledger System for Community Care Licensing – Foster Family Homes (CCL – FFH) is ledger number 011.

Counties performing FFH Licensing activities have funds allocated using a formula for each county's average monthly FFH caseload for a calendar year and divided by the workload standards of 133 facilities per month per full-time equivalent (FTE). The result was the number of justified staff required to license this category of facility. A worker to supervisor ratio of 6.35:1 was applied to the justified staffing level and the total staffing level was then multiplied by the individual county's actual FFH unit cost.

Additional monies from the SGF were allocated to those counties performing FFH licensing activities for the <u>Gresher v. Anderson</u> premise. This premise covers costs for additional time necessary for the issuance of exemption needed notices and exemption denied notices to individuals with criminal convictions requiring exemptions.

For counties not participating in the licensing program, the FFH Recruitment allocation funds were distributed based on each county's average monthly cases in Family Reunification and Permanent Placement and the number of children under 18 years of age using the most recent data from the U.S. Census Bureau.

The FFH Licensing and Recruitment administrative costs, including staff development, are charged to PC 155, PC 156, and PC 158. Expenditures exceeding the SGF CCL/FFH allocation will be transferred to county share using SUO code 192. Through the use of SUO codes, funding will be shifted from SGF CCL/FFH to Federal Title XX. This requires no input by the County. Expenditures reported to PC 156 are shifted from state ledger 011 to federal ledger 147. For this shift to occur, expenditures are shifted out of ledger 011 using SUO code 336 and shifted to ledger 147 using SUO code 337. All remaining expenditures to SUO code 337 will then be funded with Federal Title XX monies and will be tracked against the Title XX Licensing Ledger.

Expenditures exceeding the ledger 147 allocation will be transferred back to ledger 011 using SUO code 338.

Programs Tracked on CCL – FFH Ledger:

155 – Licensing / Foster Family Home

156 - Foster Family Licensing Non-Federal

158 - Foster Family Licensing -Training

192 - SUO CCL/FFH - 155

Example

All expenditures come in on PC 155,156, and 158. SUO code 192 will be used for expenditures exceeding the SGF CCL/FFH allocation which will be transferred to county share.

Ledger: 011

| | Total | Federal | State | County | |
|---------|-----------|-----------|-------|---------|--|
| PC 155 | \$25,000 | \$30,000 | \$0 | \$0 | |
| PC 155 | (\$5,000) | (\$5,000) | \$0 | \$0 | |
| SUO 192 | \$5,000 | \$0 | \$0 | \$5,000 | |

Note: A flowchart that depicts how this ledger works in conjunction with Ledger 147 can be found under the section titled "Ledger Flowcharts".

Community Care Licensing – Family Child Care Home Ledger

The County Expense Claim Ledger System for Community Care Licensing – Family Child Care Home (CCL – FCCH) is ledger number 012.

The FCCH Licensing administrative costs, including staff development are charged to PC 157 – Licensing Day Care, on the CEC. Expenditures reported to PC 157 on ledger 012 are shift to ledger 132 using SUO code 062 to ensure that 100 percent of the reimbursement funds are expended before counties can access their SGF allocation. Once the federal allocation for ledger 147 has been exceeded, the overmatch expenditures are shifted back to ledger 012 using SUO code 061. Expenditures exceeding the SGF allocation will be transferred to county share using SUO code 153.

<u>Programs Tracked on CCL – FCCH Ledger:</u>

061 – SUO – CCL/FDC Overmatch To 062 062 – SUO – CCL/FDC – CDE Reimburse 153 – SUO – CCL/FDC – 157

157 - Licensing Day Care

Note: A flowchart that depicts how this ledger works in conjunction with Ledger 132 can be found under the section titled "Ledger Flowcharts".

CalFresh Ledger

The County Expense Claim Ledger System for CalFresh is ledger number 017.

If a county exceeds their state share allocation, over-expenditures will be transferred to county share using SUO code 284. All CalFresh county expenditures, except the 284 overmatch, are transferred to the federal share using SUO code 321, which is then part of the CalWORKs Single Allocation. Thus, expenditures in the CalFresh program ultimately impact the CalWORKs Single Allocation.

Programs Tracked on CalFresh Ledger:

```
211 - EBT Issuance
214 - FSOLIS
218 - NACF - IEVS
234 - Fraud - NACF AFIRM (LA County)
262 – U.S. Residency Project – NACF
268 - SAVE Program - NACF
275 - EFD/P - NACF
284 - SUO - NACF
310 - NACF - Fraud
312 – Fraud – PA CalFresh
334 – Fraud – NACF AFIRM (LA County)
341 - EFD/P - NACF (WFI)
343 – NACF Eligibility
344 – NACF Program Integrity
347 – NACF Quality Control
393 – PACF AFIRM (LA County)
606 - CFAP - Families
609 - CFAP - Singles
611 - NACF - Jail Match (SB 1556)
```

Example – Shared CW & CalFresh Program Code Shifts

These shifts occur before the costs go to the ledgers.

Costs claimed to PC 315, PC 320, and PC 342 will not currently be displayed on any ledger. Costs claimed to these program codes are shared between CalWORKs and CalFresh as follows:

- Costs to PC 315 gets shifted to PC 301 and 312
- Costs to PC 320 gets shifted to PC 310 and 305
- Costs to PC 342 gets shifted to PC 340 and 341

As a result the shifted costs are controlled in either ledger #076 or #017, based on their respective program titles.

Total costs from the DFA 327.3 Pages for Casework & Allocable Support, EDP, EA Eligible, and Direct Costs are added together and then split 50/50 between the respective program codes identified above.

CalWORKs

| Program Code | Casework & Allocable Support | EDP | EA Eligible | Direct | Total | AFDC / TANF Adj. |
|-----------------|---------------------------------------|----------|----------------|-----------|-----------|---------------------|
| PC 301 | | | | | | \$150,000 |
| PC 305 | | | | | | \$7,500 |
| PC 312 | | | | | | \$150,000 |
| PC 315 | \$100,000 | \$50,000 | | \$150,000 | \$300,000 | (\$300,000) |
| PC 320 | | | | \$15,000 | \$15,000 | (\$15,000) |
| PC 340 | | | | | | \$10,000 |
| PC 342 | \$5,000 | \$5.000 | | \$10,000 | \$20,000 | (\$20,000) |

OPW

| Program Code | Casework & Allocable Support | EDP | EA Eligible | Direct | Total | AFDC / TANF Adj. |
|-----------------|---------------------------------------|-----|----------------|--------|-------|------------------------|
| PC 310 | | | | | | \$7,500 |
| PC 341 | | | | | | \$10,000 |

CalFresh Employment and Training (CFET) Ledger

The County Expense Claim Ledger System for CalFresh Employment and Training (CFET) programs is ledger numbers 028, 030, and 033.

CFET 100% FFY (#028) & CFET 50/50 Fed/County (#030)

If a county exceeds its federal share allocation for ledger #028, over-expenditures will be shifted to county share using SUO code 475. The county half of the overmatched amount will then be applied to SUO code 303 on ledger #030, transferring money from the County share to the federal share. This federal share is then applied to Ledger 030, CFET 50/50 federal/county, and any remaining overmatch is applied to the County as code 304.

CFET Participant Reimb. Fed (#033)

If a county exceeds its federal share allocation, over-expenditures will be transferred to county share using SUO code 071.

SUO code 070 (SUO - CalFresh Grant Reduction) was established to back fill the loss of Federal CalFresh funds with State General Fund. The loss of this Federal funding was the result of a Federal Public Law 105-185 (signed June 23, 1998O. This shift does not impact individual county allocations and the amount shifted from Federal to State for each county is determined by the State. It should also be noted that this shift occurs only on the DFA 327.5's CEC Report.

Program Tracked on the CFET Ledgers:

CFET 100% FFY (#028)

306 – CFET ABAWDS – Workfare

307 - CFET ABAWDS - Education/Training

311 – SUO – CFET MOE County

464 - Other CFET Activities

475 - SUO - CFET 100% O/M

CFET 50/50 Fed/County (#030)

303 - SUO - CFET 50/50

304 - SUO - CFET 50/50 O/M

364 - CFET 50 Percent Reimbursement - Additional Administrative Activities

CFET Participant Reimb. Fed (#033)

071 – SUO CFET Supportive Services Fed

468 - CFET Supportive Services

Example:

A County has an allocation of \$2,000 for Ledger #028. Total expenditures claimed to this Ledger for the FY equaled \$15,000. The \$13,000 overmatch was

applied using PC 475 with a federal / county share of -\$13,000 / \$13,000. In addition, PC 303 was activated with a federal / county share of \$6,500 / -\$6,500.

The federal share of SUO code 303 is now applied against Ledger #030 allocation of \$6,000. The resulting overmatch of \$500 appears using SUO code 304 with a federal / county share of -\$500 / \$500.

Ledger: 028

| | Total | Federal | State | County |
|---------|---------|------------|-------|----------|
| PC 306 | \$5,000 | \$5,000 | \$0 | \$0 |
| PC 307 | \$5,000 | \$5,000 | \$0 | \$0 |
| PC 464 | \$5,000 | \$5,000 | \$0 | \$0 |
| SUO 475 | \$0 | (\$13,000) | \$0 | \$13,000 |

Ledger: 030

| | Total | Federal | State | County |
|---------|-------|---------|-------|-----------|
| SUO 303 | \$0 | \$6,500 | \$0 | (\$6,500) |
| SUO 304 | \$0 | (\$500) | \$0 | \$500 |

Independent Living Program Ledgers

The County Expense Claim Ledger System for the Independent Living Program (ILP) 100% Federal ledger is number 064.

The County Expense Claim Ledger System for the ILP State 100% ledger is number 104.

A revision was made to align the ILP ledgers. It allows the ILP federal ledger to have the same reporting period as the ILP state ledger. It also enables all ILP expenditures to be posted to the federal ILP ledger, and any overages to the federal ledger's allocation to be shifted to the ILP state ledger.

ILP Federal Ledger

The cost of personnel to provide ILP services should be claimed to PC 184. ILP Administrative/Case Management costs should be claimed to PC 182. The Administrative costs of ILP are limited to 20% of the allocation. Counties that exceed this may see a shift at close out.

Programs Tracked on the ILP Federal Ledger:

182 – ILP – Case Management

184 - ILP - Services

237 - SUO - ILP Fed/State

974 - CCWIS-EDP M&O-ILP

Example: Ledger #064

All expenditures for ILP come in on PC 182 and PC 184

Allocation = \$300,000

Ledger: 064

| | Total | Federal | State | County |
|---------|-----------|-------------|-----------|--------|
| PC 182 | \$50,000 | \$50,000 | \$0 | \$0 |
| PC 184 | \$400,000 | \$400,000 | \$0 | \$0 |
| SUO 237 | \$0 | (\$150,000) | \$150,000 | \$0 |

In this example, the federal allocation is exceeded by \$150,000 and shifted from the federal to state ledger by the use of SUO code 237.

ILP State Ledger

Costs that exceed the federal allocation will be moved to state funds using SUO code 237. This ledger also captures costs associated with state funded ILP

services pursuant to SB 654. Once the state allocation is expended, SUO code 810 is used for the overmatch code.

Effective July 1, 2011, AB 118 realigns the funding for State ILP from the State to local governments and redirects specified tax revenues to fund this effort. Please note that the ledgers for State ILP will no longer work as originally intended since the allocations for this program have been set to zero. Effective with the September 2011 quarter claim, all costs to be covered by the county using the realignment funding will identified in the CEC using the SUO overmatch codes. External tracking of these costs will be required by the counties to ensure the appropriate level of realignment funds is being utilized.

Programs Tracked on the ILP State Ledger:

237 - SUO - ILP Fed/State

745 – ILP NonFed-Case Management

746 – ILP NonFed-Services

810 - SUO - ILP State 100% O/M

Example: Ledger #104

Allocation = \$100,000

Ledger: 104

| | Total | Federal | State | County |
|---------|----------|-------------|------------|----------|
| SUO 237 | \$0 | (\$150,000) | \$150,000 | \$0 |
| SUO 810 | \$50,000 | \$0 | (\$50,000) | \$50,000 |

In this example, the state allocation is exceeded by \$50,000 and shifted from the state funds to overmatch by the use of SUO code 810.

CalWORKs Single / Family Stabilization Allocation Ledger

The County Expense Claim Ledger System for the California Work Opportunity and Responsibility to Kids (CalWorks) Single & Family Stabilization (FS) Allocation ledger is number 076.

The CalWORKs Single & FS Allocation is a block grant consisting of Federal Temporary Assistance for Needy Families (TANF) Funds and SGF. Counties presently have the flexibility of using the funds within the Allocation interchangeably for any CalWORKs family. The ledger's Balance and Overage (B/O) column reflects the impact of both the federal and state funds.

Family Stabilization is a new component of the CalWORKs program that provides intensive case management and services to address immediate crisis situations and needs. As indicated in Welfare and Institutions Code section 11325.24, effective January 1, 2014, CalWORKs recipients shall be eligible to participate in family stabilization if a county determines that a family is experiencing an identified situation or crisis that is destabilizing the family and would interfere with participation in Welfare-to-Work (WTW) activities and services. Funds allocated for FS shall be in addition to and independent of the county Single Allocation. County Welfare Departments may, at their discretion, supplement FS with Single Allocation funds. Costs claimed in excess of the county's FS allocation will be funded by the CalWORKs Single Allocation.

Shifts that occur in the CEC

Some shifts to the CalWORKs Single & FS Allocation are not seen in the ledgers. They are seen in the County Expense Claim (CEC) DFA 327.3 and the DFA 327.5'sP1 pages.

The DFA327.3 columns that show the CalWORKs shifts are: AFDC/TANF Adj., PACF,CFAP/2 Parent Families, and CFAP Singles. For a detailed explanation of these shifts, refer to the CEC Manual's DFA 327.3's Program Cost Summary pages.

The DFA 327.5P1 Misc. Adj. column shows the shift from CalWORKs PC 615 to Other Public Welfare (OPW) PCs 215 and 343.

Shifts that occur in the Ledgers

SUO code 321 (SUO-CalFresh County Share Reduction) is used to ensure the county share of costs will not be overstated by shifting costs from county to federal.

SUO code 639 (SUO-CalWORKs MOE Adjustment) is used to ensure each county meets their individual Maintenance of Effort (MOE) obligation by shifting costs from the federal share to the county share on a quarterly basis.

SUO code 666 (SUO-Administrative CAP Adjustment) is used to ensure that the State does not use more than 15% of federal money on administrative costs. Therefore, anything greater than 15% of administrative costs is shifted from the federal share to the state share. This shift does not impact individual county allocations and the amount shifted from Federal to State for each county is determined by the State.

Other Ledgers that have an impact on the CalWORKs Single & FS Allocation during close out are: CalFresh Ledger 017.

Programs Tracked on the CalWORKs Single & FS Allocation Ledger:

CalWORKs Eligibility Programs:

- 030 State Only Kin-GAP
- 040 CSA Demonstration Project
- 065 2 Parent Family State-Only CalWORKs Eligibility, Admin.
- 066 2 Parent Family State-Only CalWORKs Case Management
- 204 CalWORKs IEVS
- 226 Child Spousal Support Disregards
- 238 Program Income San Diego Only
- 263 U.S. Residency Project CalWORKs
- 269 CalWORKs SAVE Program
- 278 CalWORKs Overpayment Collections
- 293 CalWORKs AFIRM Los Angeles County
- 301 CalWORKs Fraud
- 305 Non-Federal CalWORKs Fraud
- 340 EFD/P Federal CalWORKs
- 392 Fraud CalWORKs AFIRM Los Angeles County
- 394 Fraud CalWORKs AFIRM Evaluation
- 434 CalWORKs Outcome & Accountability Review
- 610 CalWORKs Jail Match (SB 1556)
- 614 CalWORKs Eligibility
- 615 Initial Eligibility Determination CalWORKs/CF/Medi-Cal
- 616 Non-Federal CalWORKs Eligibility
- 618 CalWORKs Program Integrity
- 643 San Mateo SUCCESS Evaluation
- 663 CalWORKs Case Management
- 664 Information & Referral
- 665 Non-Federal CalWORKs Case Management: Legal Aliens

CalWORKs Cal-Learn Programs:

026 – State Only Cal Learn Eligibility

- 027 State Only Cal Learn Case Management
- 028 State Only Cal Learn Support Services
- 432 Cal Learn Support Services, Transportation & Ancillary
- 617 Cal Learn Case Management
- 630 Cal Learn Eligibility
- 640 Non-Federal Cal Learn Eligibility
- 641 Non-Federal Cal Learn Case Management
- 649 Non-Federal Cal Learn Support Services

CalWORKs Welfare-to-Work (WTW) – Employment Services Programs:

- 055 Safety Net Employment Services Non-Assistance
- 056 Safety Net Employment Services Assistance
- 109 WTW 2 Parent Family General
- 233 CalWORKs-Support Svcs: Grants & Loans
- 257 Supportive Services Outreach
- 370 Employment Services Case Management Employed Non-MOE
- 371 Employment Services Case Management Unemployed Non-MOE
- 451 Non-Federal WTW
- 620 WTW Pre-Assessment
- 621 WTW Post-Assessment: Community Service
- 622 WTW Post-Assessment: Other
- 623 WTW Post-Assessment: Vocational Education
- 624 WTW Assessment
- 631 CalWORKs Transitional Services
- 633 WTW General
- 648 Non-Federal CalWORKs Transitional Services
- 678 WTW 2 Parent Family Pre-Assessment: Non-Admin.
- 679 WTW 2 Parent Family Post-Assessment: Non-Admin.
- 680 WTW 2 Parent Family Post-Assessment: Voc. Ed., Non-Admin.
- 681 WTW 2 Parent Family Assessment: Non-Admin.
- 682 WTW 2 Parent Family Post-Assessment: Other, Non-Admin.
- 683 2 Parent Recipient Child Care Training
- 685 CalWORKs Domestic Violence Services
- 686 Recipient Child Care Training
- 689 TANF Timed-Out Employment Services

CalWORKs Child Care Programs:

- 036 2 Parent Family State-Only Stage One Child Care
- 053 Safety Net Child Care Non-Assistance
- 054 Safety Net Child Care Assistance
- 368 Child Care Case Management Employed Non-MOE
- 369 Child Care Case Management Unemployed Non-MOE
- 453 Stage One Child Care
- 811 State-Only Cal Learn Child Care
- 900 Unable to Transfer Stage 1 to 2
- 901 Child Care Health & Safety Requirements Self-Certification

- 902 Child Care Health & Safety Requirements Trustline
- 903 Non-Federal Child Care
- 906 Child Care Capacity Building Program
- 909 Cal-Learn Child Care
- 910 SUO Title XX Stage One Costs
- 912 Non-Federal Cal Learn Child Care
- 914 SUO TANF / Title XX Transfer

CalWORKs Family Stabilization Programs:

- 884 Family Stabilization Fed
- 885 Family Stabilization NonFed
- 886 SUO FS Overmatch
- 926 Family Stabilization Non-MOE Case Management

State Use Only Codes:

- 052 SUO ISAWS CF M&O Abatement
- 086 SUO Merit System Contract CalFresh
- 087 SUO A-87 Contract CalFresh
- 298 SUO NACF SB90 CalWORKs County MOE
- 321 SUO CalFresh County Share Reduction
- 401 SUO Merit System Contract County Only
- 402 SUO A-87 Contract County Only
- 639 SUO CalWORKs MOE Adjustment
- 657 SUO CalWORKs Single Allocation
- 666 SUO Administrative CAP Adjustment

Example #1 – Shared CW & CalFresh Program Code Shifts

These shifts occur before the costs go to the ledgers.

Costs claimed to PC 315, PC 320, and PC 342 will not currently be displayed on any ledger. Costs claimed to these program codes are shared between CalWORKs and CalFresh as follows:

- Costs to PC 315 gets shifted to PC 301 and 312
- Costs to PC 320 gets shifted to PC 310 and 305
- Costs to PC 342 gets shifted to PC 340 and 341

As a result the shifted costs are controlled in either ledger #076 or #017, based on their respective program titles.

Total costs from the DFA 327.3 Pages for Casework & Allocable Support, EDP, EA Eligible, and Direct Costs are added together and then split 50/50 between the respective program codes identified above.

CalWORKs

| Program Code | Casework & Allocable Support | EDP | EA Eligible | Direct | Total | AFDC / TANF Adj. |
|-----------------|---------------------------------------|----------|----------------|-----------|-----------|---------------------|
| PC 301 | | | | | | \$150,000 |
| PC 305 | | | | | | \$7,500 |
| PC 312 | | | | | | \$150,000 |
| PC 315 | \$100,000 | \$50,000 | | \$150,000 | \$300,000 | (\$300,000) |
| PC 320 | | | | \$15,000 | \$15,000 | (\$15,000) |
| PC 340 | | | | | | \$10,000 |
| PC 342 | \$5,000 | \$5.000 | | \$10,000 | \$20,000 | (\$20,000) |

OPW

| Program Code | Casework & Allocable Support | EDP | EA Eligible | Direct | Total | AFDC / TANF Adj. |
|-----------------|---------------------------------------|-----|----------------|--------|-------|------------------------|
| PC 310 | | | | | | \$7,500 |
| PC 341 | | | | | | \$10,000 |

Example #2 – PACF Shift

These shifts occur before the costs go to the ledgers.

Total costs from the DFA 327.3 Pages for Casework & Allocable Support and EDP Costs for PC 614 are added together. The PACF ratio found on the DFA 325.1, line AQ/AR is then applied to the total amount. Half of the resulting expenditures are shifted to PC 343. You follow these same steps for PC 663 and 618 with the resulting expenditures being shifted to PC 343 and PC 344 respectively.

Total Casework/Allocable Support & EDP PC 614= 1,100,000 PACF Ratio = .600000

1,100,000 * .600000 = 660,000 / 2 = 330,000

CalWORKs

| Program Code | Casework & Allocable Support | EDP | Total | PACF Shifts |
|-----------------|------------------------------------|-----------|-------------|-------------|
| PC 614 | \$1,000,000 | \$100,000 | \$1,100,000 | (\$330,000) |

| PC 618 | \$320,229 | \$17,713 | \$337,942 | (\$101,383) |
|--------|-----------|-----------|-------------|-------------|
| PC 663 | \$900,000 | \$100,000 | \$1,000,000 | (\$300,000) |

OPW

| Program Code | Casework & Allocable Support | EDP | Total | PACF Shifts |
|-----------------|------------------------------------|-----|-------|-------------|
| PC 343 | | | | \$630,000 |
| PC 344 | | | | \$101,383 |

Example #3 – 2 Parent Shift

Total costs from the DFA 327.3 Pages for Casework & Allocable Support, EDP, and PACF Shift Costs for PC 614 are added together. The 2 Parent ratio found on the DFA 325.1, line AP is then applied to the total amount. The resulting expenditures are shifted to PC 065. You follow these same steps for PC 663 and then shift the resulting expenditures to PC 066.

Total Casework/Allocable Support, EDP, & PACF PC 614= 770,000 2 Parent Families Ratio = .1

770,000 * .100000 = 77,000

CalWORKs

| Program Code | Casework & Allocable Support | EDP | PACF Shift | Direct | Total | CFAP / 2 Parent Families |
|-----------------|------------------------------------|-----------|---------------|--------|-----------|--------------------------------|
| PC 065 | | | | | | \$77,000 |
| PC 066 | | | | | | \$70,000 |
| PC 614 | \$1,000,000 | \$100,000 | (\$330,000) | | \$770,000 | (\$77,000) |
| PC 663 | \$900,000 | \$100,000 | (\$300,000) | | \$700,000 | (\$70,000) |

Example #4 – CFAP and Single Shift

Total costs from the DFA 327.3 Pages for Casework & Allocable Support, EDP, EA Eligible, Direct, AFDC/TANF Adj., Non Fed, and PACF Shift Costs for PC 312 are added together. The Nonfed/CFAP – Families ratio for CalFresh found on the DFA 325.1, line AH is then applied to the total amount. The resulting expenditures are shifted to PC 606. You follow these same steps for PC's 211, 218, 268, 275, 310, 312, 341, 343, 344, and 347. The resulting expenditures for all program codes are then shifted to PC 606.

To calculate the Single Shift you follow these same steps using the CFAP – Singles ratio for CalFresh found on the DFA 325.1, line AI and shifting the costs to PC **609**. For the example given below a ratio of .001000 was used.

Numerical Example for PC 606 Shift: Total Costs PC 312= 150,000 Nonfed/CFAP Ratio = .010000

150,000 * .010000 = 1,500

CalWORKs

| Program Code | Casewo rk & Allocabl e Support | EDP | EA Eligible | Direct | AFDC / TANF Adj. | PACF Shifts | Total | CFAP/ 2 Parent Families | CFAP Singles |
|-----------------|--|-----|----------------|--------|------------------------|----------------|---------|-------------------------------|-----------------|
| PC 312 | | | | | | 150,000 | 150,000 | (1,500) | (150) |

OPW

| Program Code | Casewo rk & Allocabl e Support | EDP | EA Eligible | Direct | AFDC / TANF Adj. | PACF Shifts | Total | CFAP/ 2 Parent Families | CFAP Singles |
|-----------------|--|--------|----------------|--------|------------------------|----------------|---------|-------------------------------|-----------------|
| PC 211 | 160,000 | | | | | | 160,000 | (1,600) | (160) |
| PC 218 | 114,000 | 15,000 | | 7,000 | | | 136,000 | (1,360) | (136) |
| PC 268 | 78,000 | 10,000 | | 5,000 | | | 93,000 | (930) | (93) |
| PC 275 | 207,000 | 26,000 | | 17,000 | | | 250,000 | (2,500) | (250) |
| PC 310 | 114,000 | 10,000 | | 6,000 | | | 130,000 | (1,300) | (130) |
| PC 343 | 300,000 | 25,000 | | 25,000 | | 630,000 | 980,000 | (9,800) | (980) |
| PC 347 | 81,000 | 10,000 | | 5,000 | | | 96,000 | (960) | (96) |
| PC 341 | | | | | 10,000 | | 10,000 | (100) | (10) |
| PC 344 | | | | | | 110,476 | 110,476 | (1,105) | (110) |
| PC 606 | | · | | | | | | 21,155 | |
| PC 609 | | | | | | | | | 2,115 |

Example #5 – PC 615 Shift

Total costs from the DFA 327.5 P1 PC 615 is divided evenly between PC 615, PC 215, and PC 343. Therefore, two-thirds of the total costs are subtracted from PC 615 and then divided evenly between PC 215 and 343.

CalWORKs

| Program | Program | | Total | |
|---------|-------------|---------------|-----------|--|
| Code | Costs from | Misc. Adj. | Program | |
| | DFA 327.3 | | Costs | |
| PC 615 | \$1,500,000 | (\$1,000,000) | \$500,000 | |

OPW

| Drogram | Program | | Total | |
|-----------------|-------------|------------|-------------|--|
| Program Code | Costs from | Misc. Adj. | Program | |
| | DFA 327.3 | | Costs | |
| PC 215 | \$2,700,000 | \$500,000 | \$3,200,000 | |

| PC 343 \$3,500,000 \$500,000 \$4,000 |
|--|
|--|

Example #6: Ledger 076 (Title XX Shift)

CW Child Care Title XX State Allocation = \$1,000,000

Ledger: 076 (Audited March Qtr Claim)

| | Total | Federal | State | County |
|---------|-------------|-------------|-------|--------|
| PC 453 | \$3,000,000 | \$3,000,000 | \$0 | \$0 |
| SUO 910 | \$500,000 | \$500,000 | \$0 | \$0 |
| SUO 914 | (\$500,000) | (\$500,000) | \$0 | \$0 |

SUO code 910 and SUO code 914 were established to ensure the State utilizes the annual Title XX allocation for CW Child Care given at the State level. Counties do not receive individual allocations for this funding. The State identifies which counties have the highest CW Child Care expenditures and shift the CW Child Care TANF funding from these counties to Title XX. These shifts typically occur on the March and June audited quarter claims.

In this example SUO code 914 credits the federal share of expenditures to CW Child Care (PC 453) and SUO code 914 charges these expenditures against the State's Title XX allocation.

Please note that the federal shift of expenditures from SUO code 914 to SUO code 910 can only be seen on the DFA 327.5 Funding Pages on Audited Claims.

APS / CSBG Ledger

The County Expense Claim Ledger System for APS/CSBG is ledger number 112.

On a quarterly basis, SUO codes 589 (SUO-APS/CSBG/MOE) and 597 (SUO-CSBG/APS County Share) will be used to ensure that each county meets their individual MOE obligation by moving the county share of costs associated with the program codes outlined below for APS and CSBG, from county share to state share and moving one-fourth of the county's annual MOE from state share back to county share. If a county exceeds their allocation, over-expenditures will be transferred to county share using SUO code 656. Effective July 1, 2011, this shift is no longer required; as AB 118 realigns the State funds to local governments.

As stated in CFL 05/06-03, "Although CSBG and APS are combined for control purposes; appropriate adjustments will be made during the year-end closeout to ensure that surplus APS funds are not used to cover CSBG over-expenditures. Over-expenditures will be transferred to county share." However, CSBG can fund APS activities.

Effective July 1, 2011, AB 118 realigns the funding for APS/CSBG from the State to local governments and redirects specified tax revenues to fund this effort. Please note that the ledger for this program will no longer work as originally intended since the allocation for this program have been set to zero. Effective with the September 2011 quarter claim, all costs to be covered by the county using the realignment funding will identified in the CEC using the SUO overmatch codes. External tracking of these costs will be required by the counties to ensure the appropriate level of realignment funds is being utilized.

Programs Tracked on APS/CSBG Ledger:

APS Programs:

569 - Emergency Response

570 - Case Management

571 - SPMP Response

572 - SPMP Case Management

573 – HR Response

574 – HR Case Management

992 - APS Outreach COVID-19

CSBG Programs:

113 - SPMP

114 – Health Related

115 – CSBG

State Use Only Codes:

589 - SUO-APS/CSBG/MOE

597 - SUO-CSBG/APS County Share

656 - SUO-NMOHC

The following examples demonstrate how the ledgers worked prior to the implementation of Realignment 2011.

Examples:

PC 589 (SUO – APS/ CSBG/MOE) is used to ensure counties meet their MOE by shifting one-fourth of their total MOE from the state to the county. For example, if a county's MOE for one fiscal year is \$100,000; \$25,000 will be shifted from the state share and shifted to the county share on a quarterly basis.

Ledger: 112

| | Total | Federal | State | County |
|---------|-------|---------|------------|----------|
| SUO 589 | \$0 | \$0 | (\$25,000) | \$25,000 |

PC 597 (SUO-CSBG/APS County Share) is used to transfer 100% of each quarter's expenditures that are reported as county share from the county to the state. For example, the sharing ratio for PC 115 is 00/70/30 (federal/state/county). If in the first quarter a county expends \$70,000 for PC 115; the state share is \$49,000 and the county share is \$21,000. SUO code 597 would then be utilized to transfer the \$21,000 from county to state.

Ledger: 112

| | Total | Federal | State | County |
|---------|----------|---------|----------|------------|
| PC 115 | \$70,000 | \$0 | \$49,000 | \$21,000 |
| SUO 597 | \$0 | \$0 | \$21,000 | (\$21,000) |

PC 656 (SUO – NMOHC) is used to ensure counties do not exceed their allocation for APS/CSBG. For example, if a county's allocation for the fiscal year is \$500,000 and their total expenditures are \$525,000; \$25,000 will be shifted from the state share back to the county share once they have exceeded the allocation.

Ledger: 112

| - | Total | Federal | State | County |
|---------|-----------|---------|------------|----------|
| PC 569 | \$200,000 | \$0 | \$140,000 | \$60,000 |
| PC 570 | \$125,000 | \$0 | \$87,500 | \$37,500 |
| PC 115 | \$200,000 | \$0 | \$140,000 | \$60,000 |
| SUO 656 | \$0 | \$0 | (\$25,000) | \$25,000 |

<u>Community Care Licensing – Family Day Care Ledger</u>

The County Expense Claim Ledger System for Community Care Licensing – Family Day Care (CCL – FDC) is ledger number 132.

FDC administrative costs, including staff development are charged to PC 157, on the CEC. Expenditures reported to PC 157 on ledger 012 are shift to ledger 132 using SUO code 062 to ensure that 100 percent of the reimbursement funds are expended before counties can access their SGF allocation. Once the federal allocation for ledger 147 has been exceeded, the overmatch expenditures are shifted back to ledger 012 using SUO code 061.

Programs Tracked on CCL – FDC Ledger:

062 - SUO - CCL/FDC CDE Reimburse

Note: A flowchart that depicts how this ledger works in conjunction with Ledger 012 can be found under the section titled "Ledger Flowcharts".

<u>Community Care Licensing – Title XX Ledger</u>

Effective with 2011 Realignment, The CCL Title XX Ledger is no longer available, and the shift associated with this funding occurs on the audited CECs.

The County Expense Claim Ledger System for CCL – Title XX is ledger number 147.

This ledger tracks the Federal Title XX allocation funds. These funds are distributed based on a percentage of the total of each county's Foster Family Home (FFH) Licensing allocation.

Through the use of SUO codes, funding will be shifted from SGF CCL/FFH to Federal Title XX. This requires no input by the County. Expenditures reported to PC 156 are shifted from state ledger 011 to federal ledger 147. For this shift to occur, expenditures are shifted out of ledger 011 using SUO code 336 and shifted to ledger 147 using SUO code 337. All remaining expenditures to SUO code 337 will then be funded with Federal Title XX monies and will be tracked against the Title XX Licensing Ledger. Expenditures exceeding the Title XX Licensing Allocation will be transferred back to ledger 011 using SUO code 338.

SUO code 336 was not designed to be displayed in any of the numerous CEC ledgers. This code is used by the CEC as a mechanism to shift costs claimed to PC 156, which is funded with 100% SGF, to SUO code 337 in order to utilize Title XX funding.

Programs Tracked on CCL – Title XX Ledger:

337 – SUO – CCL Title XX

Example

All expenditures come in on PC 155 and are shifted to SUO code 156 on the DFA 327.3's page.

CCL Title XX Allocation = \$5,000

Ledger: 147

| | Total | Federal | State | County |
|---------|----------|------------|----------|--------|
| SUO 337 | \$15,000 | \$5,000 | \$0 | \$0 |
| SUO 338 | \$0 | (\$10,000) | \$10,000 | \$0 |

Ledger: 011

| | Total | Federal | State | County |
|---------|----------|------------|----------|--------|
| SUO 338 | \$10,000 | (\$10,000) | \$10,000 | \$0 |

In this example, the federal allocation is exceeded by \$10,000 and shifted from the federal code by using PC 338. This SUO ensures that the State does not overcharge the CCL Title XX allocation. SUO 338 is then shifted from Ledger 147 to Ledger 011 – CCL - Foster Family Homes and the state portion is tracked against that allocation.

Note: A flowchart that depicts how this ledger works in conjunction with Ledger 011 can be found under the section titled "Ledger Flowcharts".

PSSF – Monthly Casework Visits Grant (CVG) Ledger

The County Expense Claim Ledger System for PSSF – Monthly Casework Visits is ledger number 149.

The PSSF grant was established under Title IV-B to provide funding for community-based family support and preservation services to promote better outcomes for children. In keeping with this goal, additional funding has been added to the PSSF grant for the purpose of increasing monthly visits to children in foster care. The federal grant stipulates that funding is to be used only for monthly caseworker visits and for activities to support caseworker retention, recruitment training, and ability to access the benefits of technology.

Administrative costs associated with increase funding for Caseworker Visits can be captured using existing PC 677 (PSSF Monthly Caseworker Visits). Once a county exceeds their PSSF Caseworker Visits allocation, SUO Code 684 will be utilized to shift the overmatch costs. Since these activities are also eligible CWS activities, the overmatch amount shifted to SUO Code 684 will be shifted to SUO 734, funded at 50/35/15 (fed/state/county), and tracked against the counties CWS Allocation (Ledger 008). The non-fed costs will be shifted to SUO Code 146.

<u>Programs Tracked on PSSF – Monthly Casework Visits Ledger:</u>

677 – PSSF – Monthly Casework Visits (A9/07) 684 – SUO – PSSF – Monthly CW Visits

Example

PSSF – Monthly Casework Visits Allocation = \$1,000

Ledger: 149

| | Total | Federal | State | County |
|---------|---------|---------|-------|--------|
| PC 677 | \$1,100 | \$1,100 | \$0 | \$0 |
| SUO 684 | (\$100) | (\$100) | \$0 | \$0 |

Ledger: 008

| | Total | Federal | State | County |
|---------|-------|---------|-------|--------|
| SUO 734 | \$100 | \$50 | \$35 | \$15 |

In this example, the allocation for ledger 149 has been exceeded by \$100. The overmatch expenditures are shifted out of ledger 149 using SUO code 684 to ledger 008 using SUO code 734 to be funded by the state.

Note: A flowchart that depicts how this ledger works in conjunction with Ledger 008 can be found under the section titled "Ledger Flowcharts".

Work Incentive Nutritional Supplement (WINS) Ledger

The County Expense Claim Ledger System for Work Incentive Nutritional Supplement (WINS) is ledger number 162.

The purpose of the WINS program is to promote self-sufficiency through work by providing additional support to eligible working families in the form of a supplemental CalFresh or California Food Assistance Program (CFAP) food benefit. Working families who are receiving CalFresh or CFAP, but not receiving CalWORKs assistance, may be eligible for the WINS benefit if they are working sufficient hours in paid employment to meet Temporary Assistance for Needy Families (TANF) work participation requirements. Each CalFresh or CFAP household may be eligible for one \$10 WINS benefit per month, which will be applied to the recipient's Electronic Benefit Transfer card. The benefit will not count as income in the CalFresh or CFAP benefit determination and will not be subject to child support assignment. Recipients must provide documentation to verify paid work hours to be eligible for the benefit.

One time study code has been established to capture caseworker time for WINS activities. Additional calculations outside of the CEC will need to be taken to manually allocate the WINS administration costs for the CFAP cases to a second TSC. CFL 17/18-25 provides instructions on how the CFAP shift ratio should be computed on a quarterly basis.

Costs claimed in excess of the county's WINS allocation will be shifted to county share via SUO code 455.

Programs Tracked on WINS Ledger:

456 – Work Incentive Nutritional Supplement (WINS) Administration

887 - Work Incentive Nutritional Supplement (WINS) CFAP & 2 Parent Admin

455 - SUO - WINS Overmatch

Example

WINS Allocation = \$2,000

Total Casework/Allocable Support & Direct Costs PC 456= \$3,000 WINS CFAP Ratio = .036007

\$3,000 * .036007 = \$108

Ledger: 162

| | Total | Federal | State | County |
|--------|---------|---------|---------|--------|
| PC 456 | \$2,892 | \$0 | \$2,892 | \$0 |
| PC 885 | \$108 | \$0 | \$108 | \$0 |

| SUO 455 | (\$1,000) | \$0 | (\$1,000) | \$1,000 |
|---------|-----------|-----|-----------|---------|
| | (+ - , / | T - | (+ - , / | T ., |

In this example, the state allocation is exceeded by \$1,000 and shifted from the state funds to overmatch by the use of SUO code 455.

Post Realignment CWS Programs Ledger

The County Expense Claim Ledger System for Post Realignment CWS Programs is ledger number 163.

This ledger will include all allocations for CWS premises resulting from new legislation, regulations, executive orders, administrative directives, plans, and/or waivers.

The allocation includes several premise items such as:

- After 18 Terminated Guardianship and Adoption
- After 18 Supervised Independent Living Placement Infant Payment
- Sibling Visitations
- Strengthening Families Act
 - Another Planned Permanent Living Arrangement
 - Case Plans
 - Notification of Relatives
 - Pregnant Minors and Non-minor Dependents
 - Reasonable and Prudent Parent Standard
- Child Near Fatality and Fatality Reporting
- FR Extension for Dependent Parents
- Medi-Cal Verification Documentation
- Preventing Unplanned Pregnancy
- □ Interagency Child Abuse & Neglect Reporting (ICAN)

CDSS collaborated with CWDA to assess the claiming methods appropriate for new CWS premises and determined percentages that will be applied to existing codes to shift the appropriate amount of expenditures to Ledger 163 – Post 2011 Realignment CWS (formerly CWS Case Reviews), consistent with the CWS program and premises established in FY 2017-18.

Program Tracked on the Post Realignment CWS Ledgers:

CWS Case Record Reviews

924 – SUO CWS Post 2011 Realign Overmatch

938 - SUO Move GF% to Post 2011

Example

CWS Post Realignment Allocation = \$100,000

Costs claimed directly to the following program codes are shifted to the Post Realignment based on percentages calculated by CDSS each fiscal year: PC 147, PC 148, PC 841, PC 842, PC 513, and PC 544.

SUO code 937 will be used to reduce the state portion of expenses claimed to the program codes identified above. SUO code 938 will shift these costs to Ledger 163 to access the GF allocation. Below is a sample chart identifying the percentages that were used to shift costs to the Post Realignment Ledger in FY 17/18:

| | Assumed Percentage for Each Activity | | | | | |
|---|--------------------------------------|-----|--------|--------|--------|-----------------|
| Component | PC 14 | 7 | PC 148 | PC 841 | PC 842 | PC 513 & 544 |
| Strengthening Families | | | | | | |
| APPLA | 0. | 28% | 3.20% | 9.88% | 38.88% | 0.00% |
| Case Plans | 0. | 00% | 0.50% | 0.00% | 7.76% | 0.00% |
| Sibling Visitations | 0. | 00% | 8.64% | 0.00% | 0.00% | 0.00% |
| Notification of Relatives | 0. | 00% | 0.61% | 0.00% | 0.00% | 0.00% |
| Pregnant/Minor Parents & NMDS | 0. | 00% | 0.04% | 0.00% | 0.78% | 0.00% |
| Reasonable Prudent parent Standard | 0. | 00% | 1.92% | 0.00% | 0.00% | 0.00% |
| After 18 Terminated Guardian & Adopt. | 0. | 00% | 0.00% | 0.00% | 1.41% | 0.00% |
| After 18 SILP Infant Payment | 0. | 00% | 0.00% | 0.00% | 1.01% | 0.00% |
| FR Extension for Dependent Parents | 0. | 00% | 0.15% | 0.00% | 0.00% | 0.00% |
| Child Near Fatality & Fatality Reporting | 0. | 00% | 1.46% | 0.00% | 0.00% | 0.00% |
| Medi-Cal Verification Documentation | 0. | 00% | 0.03% | 0.00% | 0.00% | 0.00% |
| Preventing Unplanned Pregnancy | 0. | 00% | 4.16% | 0.00% | 0.00% | 0.00% |
| ICAN | 0. | 00% | 0.00% | 0.00% | 0.00% | 5.46% |
| Total Percentage Shifted per Program Code | 0. | 28% | 20.71% | 9.88% | 49.84% | 5.46% |

Each fiscal year the percentage for each code identified in the chart above is applied to the state general fund costs reported on the DFA 327.5. Total costs are shifted out of state using SUO 937 (CWS Ledger) and into state using SUO 938 (Post Realignment Ledger).

DFA 327.5

| | Total | Federal | State | County |
|---------|-------------|-----------|------------|------------|
| | | | | |
| PC 147 | \$1,000,000 | \$500,000 | \$350,000 | \$150,000 |
| PC 148 | \$1,000,000 | \$500,000 | \$350,000 | \$150,000 |
| PC 841 | \$15,000 | \$7,500 | \$5,250 | \$2,250 |
| PC 842 | \$10,000 | \$5,000 | \$3,500 | \$1,500 |
| PC 513 | \$50,000 | \$42,500 | \$0 | \$7,500 |
| PC 544 | \$50,000 | \$25,000 | \$17,500 | \$7,500 |
| SUO 937 | \$0 | \$0 | (\$76,684) | \$76,684 |
| SUO 938 | \$0 | \$0 | \$76,684 | (\$76,684) |

| Post |
|----------|
| Realign |
| Calc. |
| \$980 |
| \$72,485 |
| \$519 |
| \$1,744 |
| \$0 |
| \$956 |

Note: The "Post Realign Calc." column displays the costs that will be shifted for each program using the program specific ratios. The calculation occurs by running the CEC and is not shown on the DFA 327.5 Report.

The DFA 327.5 shows the shift that will occur between ledger 008 and 163.

Ledger: 008

| | Total | Federal | State | County |
|---------|-------|---------|------------|----------|
| SUO 937 | \$0 | \$0 | (\$76,684) | \$76,684 |

Ledger: 163

| | Total | Federal | State | County |
|---------|-------|---------|----------|------------|
| SUO 938 | \$0 | \$0 | \$76,684 | (\$76,684) |

Discontinued Ledgers

The following ledgers have been discontinued:

```
#020 Special Circumstances
```

- #083 TANF Probation Admin/Camps
- #107 Welfare to Work (WtW) Matching Funds
- #133 Kin-GAP
- #143 CWSOIP/SCTF/Cohort1 (inactive as of 9/30/2008)
- #147 Community Care Licensing Title XX
- #157 CWD/LHD Expansion for Community Nutrition
- #158 IHSS Adult Day Health Care (ADHC)
- #159 CalFresh Innovative Projects
- #160 CalFresh Nutrition Education (inactive as of 12/31/15)
- #169 CWS Cares (discontinued 3/30/2019)

Ledger Flowcharts

This section provides Counties with flowcharts of some of the more complicated shifts that happen between the CEC ledgers.

Community Care Licensing Ledgers 011 & 147 Shifts

Ledger 011

Community Care Licensing - Foster Family Homes

Expenditures are reported to PC 155, PC 156, and PC 158.

Expenditures exceeding the SGF CCL/FFH allocation are shifted to county share using SUO 192.

Expenditures reported to PC 156 are shifted from State ledger 011 to Federal ledger 147. For this shift to occur, expenditures are shifted out of ledger 011 using SUO 336 and shifted to ledger 147 using SUO 337.

<u>Ledger 147</u> Community Care Licensing - Title XX

Expenditures reported to PC 156 on ledger 011 are shifted from ledger 011, SUO 336 to ledger 147 using SUO 337.

Once the Federal allocation for ledger 147 has been exceeded, the overmatch expenditures are shifted back to ledger 011 using SUO 338.

Ledger 011

Community Care Licensing - Foster Family Homes

Overmatch expenditures from ledger 147 are shifted back to ledger 011 using SUO 338.

Community Care Licensing Ledgers 012 & 0132 Shifts

Ledger 012

Community Care Licensing - Family Child Care Home

Expenditures are reported to PC 157.

Expenditures reported to PC 157 are shifted from State ledger 012 to Federal ledger 132 using SUO 062.

<u>Ledger 132</u>

Community Care Licensing - Family Day Care

Expenditures reported to PC 157 on ledger 012 are shifted to ledger 132 using SUO 062.

Once the Federal allocation for ledger 132 has been exceeded, the overmatch expenditures are shifted back to ledger 012 using SUO 061.

Ledger 012

Community Care Licensing - Family Child Care Home

Overmatch expenditures from ledger 132 are shifted back to ledger 012 using SUO 061.

Expenditures exceeding the State allocation are shifted to county share using SUO 153.

Child Welfare Services Ledgers 008, 010, 116, 118, 146, 148, and 149 Shifts

(Depicts how the CWS Ledgers worked prior to Realignment 2011)

Flowchart of Child Welfare Services Ledgers

Ledger 010 CWS IV-B

Expenditures are claimed to PC 146 and reported in the CEC to SUOC 164

Once the Federal allocation has been exceeded, the overmatch expenditures are shifted to ledger 008 using SUO 596.

Ledger 118 Group Homes Monthly Visits

Expenditures are reported to PC 577 and PC 586.

Overmatch expenditures are reported on ledger 118 to SUO 045 and shifted to ledger 008 using SUO 051.

Ledger 146 EA TANF

Expenditures are reported to PC 134 and PC 513.

Once the Federal allocation has been exceeded, overmatch expenditures are reported on ledger 146 to SUO 196 and shifted to ledger 008 using SUO

<u>Ledger 149</u> <u>PSSF – Monthly</u> <u>Caseworker Visits</u>

Expenditures are reported to PC 677.

Once the Federal allocation has been exceeded, overmatch expenditures are reported on ledger 149 to SUO 684 and shifted to ledger 008 using SUO 734

Ledger 008 CWS Basic

Expenditures are reported to various PC's.

The State portion of the overmatches from ledgers 010, 118, and 146 are shifted and tracked to ledger 008 using SUO codes 596, 051, and 198 respectively.

Overmatch expenditures for this ledger are reported on ledger 008 to SUO code 808 and shifted to ledger 148 using SUO 809.

Ledger 148 CWS Augment Title XX

Overmatch expenditures from ledger 008 (SUO code 808) are shifted to ledger 148 using SUO code 809.

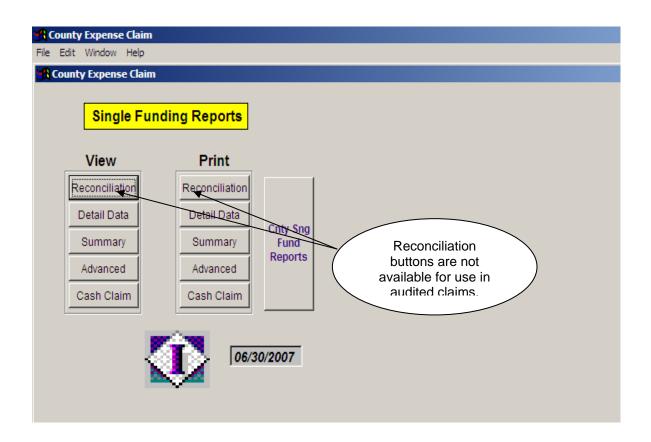
Overmatch Expenditures for this ledger are reported on ledger 148 to SUO code 120 and shifted to ledger 116 using SUO code 122.

Ledger 116 CWS Augment

Overmatch expenditures from ledger 148 (SUO code 120) are shifted to ledger 116 using SUO code 122.

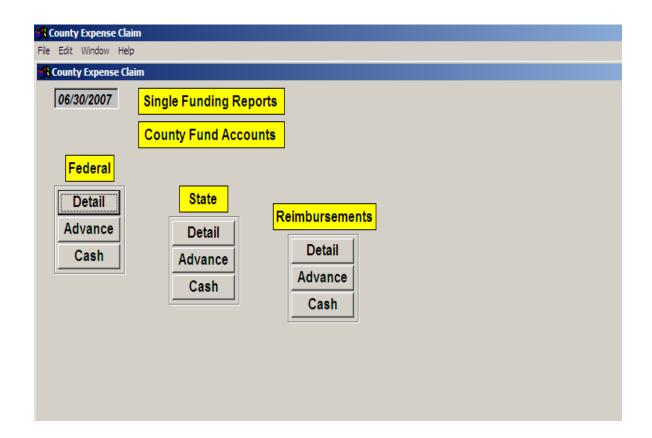
Overmatch expenditures for ledger 116 are reported here and are shifted to County Funds using SUO code 166.

Single Funding Reports Menu



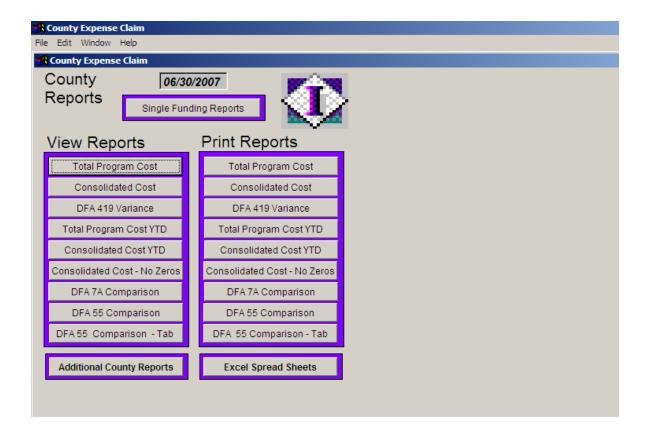
For County Information Only

Single Funding Reports County Accounts Menu



For County Information Only

County Reports Menu



For County Information Only

Additional County Reports Menu



For County Information Only

CEC County Reports

The CEC produces many County Reports. These reports are located in the view/print claim reports. Click on the County report button. In this section, you will find the following reports:

- 1. <u>Total Program Cost</u> (DFA C-420) This report combines the DFA 327.4's and DFA 327.5's.).
- 2. Consolidated Cost (DFA 427.45) This report is a funding summary of all costs for the current quarter by claiming category.
- 3. <u>DFA 419 Variance</u> (DFA 419A) This report compares the current quarter costs to the prior quarter costs and states the variance.
- 4. <u>Total Program Cost YTD</u> (DFA C-420 YTD) This report combines the DFA 327.4's and DFA 327.5's for all quarters.
- 5. Consolidated Cost YTD (DFA 427.45 YTD) This report displays the same information as report #2, but this one combines all quarters in the fiscal year.
- 6. Consolidated Cost No Zeros (DFA 427.45) Same as above except without the zeros.
- 7. <u>DFA 7A Comparison</u> (DFA C7A) This report compares the current quarter costs and hours for the Support Staff to the prior quarter costs and hours of the Support Staff.
- 8. <u>DFA 55 Comparison</u> (C 55) This report compares the current quarter Caseworker Staff costs and hours to the prior quarter Casework Staff costs and hours.
- 9. DFA 55 Comparison Tab (C 55 T) Same as above.

Additional County Reports:

- 1. Allocation Program Codes
- 2. Admin/Non-Admin Exp. (DFA C 450)
- 3. <u>Sharing Ratios</u> (SR1)
- 4. Assist/Non-Assist Exp (DFA 325.1B)
- 5. CMSP (Code 217) Certify
- 6. FTE'S by Program Code (DFA 453)
- 7. <u>FTE'S by Allocation</u> (DFA 453)
- 8. <u>Direct Cost Comparison</u> (DFA 325.1cc)
- 9. <u>Allocation Report</u>

Excel Spread Sheets

- 1. Consolidated Cost to Excel (DFA 427.45)
- Consolidated Cost YTD to Excel (DFA 427.45 YTD)
- 3. DFA 327.4 to Excel
- 4. <u>DFA 327.5 to Excel</u>

- 5. DFA 55 to Excel
- 6. FTE DFA 453 to Excel
- 7. <u>Total Program Cost to Excel</u> (Tot_Prg_Excel)
- 8. Total Program Cost YTD to Excel (Tot_Prg_YTD)

Additional Excel Options

- 1. Single Funding Page (C-430) to Excel
- 2. DFA 327.6 to Excel (Adj Claims Only)
- 3. DFA 327.7 to Excel (Adj Claims Only)
- 4. DFA 325.1B Direct Cost Detail to Excel
- 5. Allocation Table to Excel
- 6. Allocation Status Report to Excel
- 7. Program Code Table to Excel
- 8. Allocation Name & Number to Excel

Ledger Tracking System Single Funding Reports

- 1. Detail Data (DFA C-430)
- 2. <u>Summary</u> (DFA C-431)
- 3. Advanced (DFA C-433)
- 4. <u>Cash Claim</u> (DFA C-434)

Program Code List "ProCodes"

ProCodes is a "reports only database" included with the original quarter claim and represents two of the five Quarterly CEC files received through the extranet from CDSS County Systems Unit. Each individual user of this database needs to create the icon, once only, on their desktop in order to access the information. Unzipping the two attachments automatically updates the ProCodes information for that quarter.

The reports that are available, quarter specific, through this icon are as follows:

- □ **Sharing Ratio Report**: Displays the sharing ratio percentage for federal/welfare/health by function and program code number.
- □ **County Program Code Reports:** Five options are available.
 - County Program Code Report (All Codes by Function)
 - County Program Code Report (without deleted codes)
 - County Program Code Report (Deleted Codes Only)
 - County Program Code Report (All Codes in Code Order)
 - County PIN Report (Prints all valid 6 digit PINs)
- □ Single Funding Crosswalk Reports: Two options are available.
 - Single Funding Crosswalk (All Quarters)
 - Single Funding Crosswalk (by Appropriate # order and Allocation #s)
- □ **Type of Expense Code Report:** Displays all the two-digit Program Identifier Numbers and their descriptions.
- Program Codes by Allocation Reports: Displays the allocation numbers and the associated program codes. This report is available by fiscal years.

Additional information on the Single Funding Crosswalk Report can be found in the Revenue section of this Manual.

County Expense Claim

CEC Other References

Section III - Additional Reference Information



Quick Reference Guide – Summary of CEC Reports

Report Title Expenditure Certification for the County Welfare Dept. Expense Claim (CEC)

Report # DFA 325.5

Menu Options Print Reports-Claim Certification

Contents This report summarizes the CEC expenditures, classified as Allowable and

Extraneous. This report also contains the signature and date of the County Welfare Director and the County Auditor, certifying that the amounts reported have been expended in accordance with all provisions of the Welfare and

Institutions Code and rules and regulations of CDSS.

Report Title Claim Letter

Report # N/A

Menu Options Print Reports-Claim Letter

Contents The claim letter transmits information to CDSS regarding the quarter's

expenditures. This letter is <u>required</u> for the first quarter original claim and when submitting an adjustment claim to explain the changes reported in the

adjustment claim vs. the original claim.

Report Title County Expense Claim (CEC) Expenditure Schedule

Report # DFA 325.1

Menu Options Print Reports-325.1 Expenditure Schedule

Contents This report summarizes the County Agency's expenditures for the claiming

period (quarter).

Report Title Itemized Extraneous Costs
Report # DFA 325.1 Attachment

Menu Options Print Reports-Extraneous Costs

Contents This report displays all Extraneous costs by description.

Input

Report Title EDP-Cost Detail Schedule (M & O by function)

Report # DFA 325.1A

Menu Options Print Reports-EDP Reports- EDP M & O by Function 325.1A

Contents This report displays EDP maintenance and operations costs by function and

reallocates Generic cost by case counts and time study hours.

Report Title EDP-Cost Detail Schedule (M & O Direct Cost)

Report # DFA 325.1A

Menu Options Print Reports-EDP Reports- EDP M & O Direct 325.1A

Contents This report displays EDP maintenance and operations costs by program.

Report Title EDP Cost Detail Schedule Developmental Projects/Direct Cost (including

SACWIS)

Report # DFA 325.1A

Menu Options Print Reports-EDP Reports- EDP DevDirect 325.1A

Contents This report displays direct-to-program developmental projects by program

and project number.

Report Title EDP-Cost Detail Schedule Developmental Project/Single and Multi-

Functions

Report # DFA 325.1A

Menu Options Print Reports-EDP Reports- EDP Dev by Function 325.1A

Contents This report displays the developmental projects that have been entered as

single and multi-function.

Report Title Multiple Developmental Projects Charged to a Single Program Code

Report # DFA 325.1A

Menu Options Print Reports-EDP Reports- EDP Dev Dir Multi-Proj 325.1A

Contents This report displays the developmental projects that are charged to a single

program code.

Report Title County Expense Claim Direct Cost Input Schedule

Report # DFA 325.1B

Menu Options Print Reports-325.1B/Direct Cost

Contents This report displays the costs claimed directly to a specific program by PIN

number.

Additional Info This report can be exported to Excel.

Report Title Staff Development Detail Schedule

Report # DFA 325.1C

Menu Options Print Reports-Stf Dev Detail 325.1C

Contents This report displays Staff Development costs by function and direct-to-

program.

Report Title Direct to Program Support Staff Salary Input

Report # DFA 325.1E

Menu Options Print Reports-Direct/Program Support Staff Salary Input 325-1E

Contents This report displays the costs of Support staff salaries that are charged

direct-to-program.

Report Title Support Staff Summary DFA 7A

Report # DFA 7A Page 1

Menu Options Print Reports-DFA 7 Reports-Support Staff Summary DFA 7A

Contents This report displays Support Staff hours and salaries by program code.

Report Title DFA 7A Input Data

Report # DFA 7A

Menu Options Print Reports-DFA 7A Input

Contents This report displays the Support Staff time study hours as they have been

input into the DFA 7 section of the CEC.

Report Title DFA 7A Distribution of Multi-Function Salaries

Report # DFA 7A

Menu Options Print Reports-DFA 7 Reports-DFA 7A Input

Contents This report displays how the Multi-function Support Staff salaries are

distributed to the appropriate functions and direct-to-program.

Report Title Reconciliation of General Administration; Program Administration; & Clerical

Support Staff Salaries and FTE's

Report # DFA 7B

Menu Options Print Reports-DFA 7 Reports-DFA 7 Reconciliation

Contents This report displays Support Staff salary costs and FTE's by function and

direct-to-program.

Report Title Support Staff Salary Distribution to Program

Report # DFA 7B2

Menu Options Print Reports-DFA 7 Reports-Support Staff Salary Dist-DFA 7B

Contents This report displays the Support Staff salaries that have been distributed to

the program.

Report Title Distribution if Generic Support Staff Costs to General Admin: Program

Admin: and Clerical Support Staff

Report # DFA 7B3

Menu Options Print Reports-DFA 7 Reports-DFA 7 Generic Cost Distribution

Contents This report displays the distribution of Generic Support Staff costs to the

function level.

Report Title Caseworker Time Study and Salary Distribution Summary Time Study

Hours/Observations by Salary Pool/Program

Report # DFA 55

Menu Options Print Reports-DFA 55 Caseworker TS

Contents This report displays the Caseworker time study hours by cost pool and time

study program code.

Additional Info This report can be exported to Excel.

Report Title Caseworker Time Study and Salary Distribution Summary Time Study

Hours/Observations by Salary Pool/Program

Report # DFA 55A

Menu Options Print Reports-DFA 55 Caseworker TS

Contents This report displays the distribution of salary costs by pool / program, total

hours / observation / ratios, and the generic distribution by time study code.

Report Title DFA 55 Time Study Input

Report # DFA 55

Menu Options Print Reports-DFA 55 Input

Contents This report displays the caseworker time study hours as they have been

input into the DFA 55 section of the CEC.

Report Title Full Time Equivalents Calculation

Report # DFA 403

Menu Options Print Reports-FTE's/DFA 403

Contents This report displays FTE's by cost pool.

Report Title Claim Summary Sheet

Report # DFA 419

Menu Options Print Reports-DFA 419 Claim Summary

Contents This report specifies reasons for substantial variances of 15% or more in the

total costs by function from the prior quarter.

<u>Output</u>

Report Title Distribution of Salary Cost and Allocable Support Staff and Operating Costs

Report # DFA 327.1

Menu Options Print Reports-Sal Cost/ Alloc Supp/ Oper Cost 327.1

Contents This report displays caseworker salary costs, time study hours, generic

salary costs, allocable and direct-to-program support staff costs, allocable

support operating costs, and adjustments by program codes.

Report Title EDP - Cost Schedule

Report # DFA 327.2

Menu Options Print Reports-EDP Reports- EDP Total Cost 327.2 Contents This report displays the total of all EDP costs.

Report Title Allocation of M & O EDP Costs and M & O Direct Cost

Report # DFA 327.2

Menu Options Print Reports-EDP Reports- M & O Alloc/Direct 327.2

Contents This report displays the total M & O costs allocated to function and direct-to-

program.

Report Title EDP Multi-Function Developmental Projects

Report # DFA 327.2 (1-4) (5-8) (9-12) (13-16) (17-20) (21-24)

Menu Options Print Reports-EDP Reports- EDP EDP Dev Multi-Function 327.2 **Contents** This report displays multi-function project costs by program code.

Report Title DFA 327.3 Program Cost Summary

Report # DFA 327.3

Menu Options Print Reports-Welfare Program Cost Sum 327.3

Contents This report displays Casework and allocable Support costs, EDP costs, EA

costs, direct costs, AFDC/TANF adjustments, and the Non-Fed, PACF and

CFAP shifts for each program.

Report Title CEC Staff Development Cost Summary and Funding

Report # DFA 327.4 A-E

Menu Options Print Reports-Staff Dev Summary 327.4

Contents This report first displays, by program, allocable general staff development

and direct-to-program staff development costs, then displays by funding

source, federal/state/health/county shares.

Additional Info This report can be exported to Excel.

Report Title DFA 327.5.P1's Welfare Program Adjustments and Fiscal Incentives

Report # DFA 327.5's P1

Menu Options Print Reports-Welfare Program Funding 327.5

Contents This report displays Performance Incentive shifts and miscellaneous

adjustments to total program costs.

Report Title DFA 327.5 Welfare Program Funding

Report # DFA 327.5's

Menu Options Print Reports-Welfare Program Funding 327.5

Contents This report displays the total program costs to fund and the distribution by

funding source - federal/state/health/county.

Additional Info This report can be exported to Excel.

Report Title CEC Staff Development Cost Summary and Funding Scheduled Differences

Report # DFA 327.6

Menu Options Print Reports-Staff Dev Summary 327.4/327.6

Contents This report displays the differences between an audited original claim and

the adjustment claim for staff development costs.

Additional Info This report can be exported to Excel.

Report Title Welfare Program Funding Scheduled Differences

Report # DFA 327.7

Menu Options Print Reports-Welfare Program Funding 327.5/327.7

Contents This report displays the differences between an audited original claim and

the adjustment claim for the program costs reported on the DFA 327.5.

Additional Info This report can be exported to Excel.

Report Title DFA 327.8 Close Out Payment Report

Report # DFA 327.8

Menu Options This report is not available through the CEC Template.

Contents This report displays all Closeout related CEC Ledger System shifts and any

journal entries (manually adjustments entered by the CEC Administrator) that

are determined and provided by other CDSS stakeholders to include in the Closeout "rounds".

Report Title Performance/Fraud Incentives

Report # DFA 329

Menu Options Print Reports-Performance Incentive-Incentives

Contents This report displays the total amount of Performance Incentives charged to

each Program.

Report Title TANF Incentive Funds Expenditures

Report # DFA 335

Menu Options Print Reports-Performance Incentive-Addendum

Contents This report displays Performance Incentive amounts by claiming category.

County Reports

For County Use Only: Data is Unofficial and is NOT Maintained By CSU

Report Title Assist/Non-Assist Expenditures

Report # DFA 325.1B

Menu Options Print Reports-County Reports-Additional County Reports-Assist/Non-Assist

Exp

Contents This report displays Assistance and Non-Assistance Direct costs by PIN

number.

Report Title Direct Cost Comparison

Report # DFA 325.1CC

Menu Options Print Reports-County Reports-Additional County Reports-Direct Cost

Comparison

Contents This report compares current quarter Direct costs to prior quarter Direct costs

by PIN number.

Report Title DFA 419 Variance. Claim Summary Sheet

Report # DFA 419A

Menu Options Print Reports-County Reports-DFA 419 Variance

Contents This report categorizes costs by function into Caseworker costs, Support

Staff costs, Support Operating costs, EDP costs, Staff Development costs, Direct costs, and Caseworker Hours. It compares current quarter costs to

prior quarter costs.

Report Title Consolidated Cost/Funding Summary

Report # DFA 427.45

Menu Options Print Reports-County Reports-Consolidated Cost No Zeros

Contents This report displays total current quarter costs by Caseworker costs, Support

Staff costs, Allocable Operating costs, Adjustments, EDP costs, Direct costs, Costs Shifts & Adjustments, Staff Development costs, and Fiscal Incentives

for each program. The total program cost is then displayed by

federal/state/health/county funding.

Additional Info This report can be exported to Excel.

Report Title Consolidated Cost/Funding Summary - No Zeros

Report # DFA 427.45 YTD

Menu Options Print Reports-County Reports-Consolidated Cost No Zeros

Contents This report summarizes each quarter's cost for year-to-date expenditures by

Caseworker costs, Supports Staff costs, Allocable Operating costs, Adjustments, EDP costs, Direct costs, Costs Shifts & Adjustments, Staff Development costs, and Fiscal Incentives for each program. The total program cost is then displayed by federal/state/health/county funding.

Report Title Consolidated Cost YTD

Report # DFA 427.45 YTD

Menu Options Print Reports-County Reports-Consolidated Cost YTD

Contents This report summarizes each quarter's cost for year-to-date expenditures by

Caseworker costs, Supports Staff costs, Allocable Operating costs, Adjustments, EDP costs, Direct costs, Costs Shifts & Adjustments, Staff Development costs, and Fiscal Incentives for each program. The total program cost is then displayed by federal/state/health/county funding.

Additional Info This report can be exported to Excel.

Report Title FTE's By Allocation & Program Code

Report # DFA 453

Menu Options Print Reports-County Reports-Additional County Reports-FTE's by Allocation

and Program Code

Contents This report displays total hours, salaries, and FTE's by allocation and time

study code.

Report Title FTE's By Program Code

Report # DFA 453

Menu Options Print Reports-County Reports-Additional County Reports-FTE's by Program

Code

Contents This report displays FTE's, hours, and salaries by time study code.

Additional Info This report can be exported to Excel.

Report Title DFA 7A Comparison

Report # DFA C7A

Menu Options Print Reports-County Reports-DFA 7A Comparison

Contents This report compares the current quarter's Support Staff hours and costs to

the prior guarter's Support Staff hours and costs.

Report Title DFA 55 Comparison

Report # C55

Menu Options Print Reports-County Reports-DFA 55 Comparison

Contents This report compares current quarter and prior quarter Caseworker salaries

and hours by program code for each cost pool.

Report Title Total Program Cost (Welfare and Staff Development)

Report # DFA C-420

Menu Options Print Reports-County Reports-Total Program Cost

Contents This report first displays the total Welfare and Staff Development costs by

Program. Then it displays the federal/state/health/county funding shares,

subtotaled by function.

Additional Info This report can be exported to Excel.

Report Title Total Program Costs - YTD

Report # DFA C-420 YTD

Menu Options Print Reports-County Reports-Total Program Costs YTD

Contents This report first displays the total Welfare and Staff Development costs by

Program by each quarter for the year-to-date expenditures. Then it displays

the federal/state/health/county funding shares, subtotaled by function.

Additional Info This report can be exported to Excel.

Report Title County Funding - Summary Detail Data by Program Code

Report # DFA C 430

Menu Options Print Reports-County Reports-Single Funding Reports-Detail Data

Contents This report displays the Allocation costs by program code and by

federal/state/health/county funding shares.

Additional Info This report can be exported to Excel.

Report Title County Funding Summary - Detail Data by Program Code

Report # DFA C 430F

Menu Options Print Reports-County Reports-Single Funding Reports-County Single Fund

Reports-Federal Detail

Contents This report displays all federal costs by Program and by federal catalog

number.

Report Title County Funding - Summary Detail Data by Program Code ADVANCED

Funds Only

Report # DFA C 430 FADV

Menu Options Print Reports-County Reports-Single Funding Reports-County Single Fund

Reports-Federal Advance

Contents This report displays all federal costs by programs that are advanced.

Report Title County Funding - Summary Detail Data by Program Code CASH Claim

Funding Only

Report # DFA C 430_FCC

Menu Options Print Reports-County Reports-Single Funding Reports- County Single Fund

Reports-Federal Cash

Contents This report displays all federal costs by programs that are cash claimed.

Report Title County Funding - Summary Detail Data by Program Code

Report # DFA C 430 R

Menu Options Print Reports-County Reports-Single Funding Reports-County Single Fund

Reports-Reimbursements-Detail

Contents This report displays all Health/Reimbursement Funds by Program.

Report Title County Funding - Summary Detail Data by Program Code Advanced Funded

ONLY

Report # DFA C 430_RADV

Menu Options Print Reports-County Reports-Single Funding Reports-County Single Fund

Reports-Reimbursements-Advance

Contents This report displays all Health Reimbursement funds by programs that are

advanced.

Report Title County Funding - Summary Detail Data by Program Code Cash Claim Funds

ONLY

Report # DFA C 430_RCC

Menu Options Print Reports-County Reports-Single Funding Reports- County Single Fund

Reports-Reimbursements-Cash

Contents This report displays all Health Reimbursement funds by programs that are

cash claimed.

Report Title County Funding - Summary Detail Data by Program Code

Report # DFA C 430_S

Menu Options Print Reports-County Reports-Single Funding Reports-County Single Fund

Reports-State-Detail

Contents This report displays all state costs by program and federal catalog numbers.

Report Title County Funding - Summary Detail Data by Program Code Advanced Funds

ONLY

Report # DFA C 430 SADV

Menu Options Print Reports-County Reports-Single Funding Reports-County Single Fund

Reports-State-Advance

Contents This report displays all state costs by programs that are advanced.

Report Title County Funding - Summary Detail Data by Program Code Cash Claimed

Funds ONLY

Report # DFA C 430 SCC

Menu Options Print Reports-County Reports-Single Funding Reports- County Single Fund

Reports-State-Cash

Contents This report displays all state costs by programs that are cash claimed.

Report Title County Funding - Summary Summarized by Funding Source

Report # DFA C 431

Menu Options Print Reports-County Reports-Single Funding Reports-Summary **Contents** This report displays all costs categorized by funding source, i.e.,

federal/state/health/county fund.

Report Title County Funding - Summary Detail Data by Program Code Advanced

Funding ONLY

Report # DFA C 433

Menu Options Print Reports-County Reports-Single Funding Reports-Advanced

Contents This report displays all costs for programs that are advanced by funding

source, federal/state/health/county.

Report Title County Funding Summary / Detail Data by Program Code-Cash Claim

Funding Only

Report # DFA C 434

Menu Options Print Reports-County Reports-Single Funding Reports-Cash Claim

Contents This report displays all costs by programs that are cash claimed by funding

source.

Report Title Admin/Non-Admin Expenditures

Report # DFA C 450

Menu Options Print Reports-County Reports-Additional County Reports-Admin/Non-Admin

Expenditures

Contents This report displays programs by Admin and Non-Admin costs. Then the

costs are displayed by Welfare Program costs and Staff Development costs,

by funding source.

Report Title Claim Notes

Report # N/A

Menu Options Print Reports-Claim Notes

Contents This report displays the area supplied in claim to make any notes for use by

the County only.

Miscellaneous Reports

Report Title Allocations and Associated Programs Codes

Report # N/A

Menu Options Print Reports-County Reports-Additional County Reports-Allocation

Programs Codes

Contents This report displays each allocation ledger number and all of the Programs

that are tracked to that allocation.

Report Title

CEC-Ledger Tracking System Allocation Report - Current State Fiscal Year

Report #

N/A

Menu Options Contents

Print Reports-County Reports-Additional County Reports-Allocation Reports This report displays the programs that have either a federal or state

allocation. The allocation number is the ledger number that is used for tracking purposes. The Report displays the current allocation amount for

tracking purposes (SFY or FFY).

Report Title

County Medical Services Program Eligibility Expenditure Report

Report #

Menu Options

Print Reports-County Reports-Additional County Reports-CMSP (Code 217)

Certify

Contents

This report is to be submitted quarterly for Staff Development costs (DFA 327.4) and Welfare Program costs (DFA 327.5) associated with Program

217.

Report Title

Sharing Ratios

Report #

Menu Options Print Reports-County Reports-Additional County Reports- Sharing Ratios

Contents

This report displays funding by federal/state/health/county ratios.

Reconciliation Reports

Report Title

(CEC) System Reconciliation

Report #

N/A

Menu Options Print Reports-CEC Reconciliation

Contents

This report determines if the CEC inputs and outputs balance.

Report Title

Expenditure Reconciliation for the County Welfare Department Expense

Claim (CEC) After Ledger Processing

Report #

N/A

Menu Options Contents

Print Reports-County Reports-Single Funding Reports-Reconciliation

This report displays the Total Allowable Welfare costs and Staff

Development costs by federal/state/health/county funding and the variance

between the inputs and the outputs.

CEC Definitions

Abatement – A reduction of expenditures, refund, to a program, i.e., a negative input.

Adjustment Claims – An adjustment to an original claim filed within nine (9) months of the original quarter.

Aid – See cash aid/cash grant.

All County Information Notice (ACIN) – Disseminates statewide information and does not need to be retained for future reference.

All County Letter (ACL) – Provides specific direction on matters requiring statewide compliance, i.e., implementation of court orders, changes or additions to department policy, and new reporting requirements. Also, provides instructions or information requiring response or action by all counties.

Allocable, Allocate, Allocation – Spreading a cost among programs on an equitable basis; to spread the cost among programs; and, the equitable basis methodology for spreading costs to benefiting programs.

Assistance – A cash grant payment to a recipient (public assistance). Also, under TANF, Welfare to Work, refers to the unemployed public assistance client.

CalFresh – Population served receives food assistance only. Formerly referred to as NAFS.

California County Welfare Department (CWD) Cost Allocation Plan (CAP) — A state developed, federally approved written description of the methodology that will be used to allocate costs to the appropriate benefiting level in the administration of public assistance programs administered by the County Welfare Departments.

California Department of Health Services (CDHS) – Cognizant State agency for Medi-Cal programs.

California Department of Social Services (CDSS) – Cognizant State agency for the administration of public assistance programs.

California Work Opportunity and Responsibility to Kids (CalWORKs) – Program that replaced Aid to Families with Dependent Children (AFDC) under federal welfare reform. Provides cash assistance and services to California's needy families.

Case Counts – Counts of active cases used to allocate costs between programs.

Caseload – The number of clients in a program.

Caseworkers – The County Agency staff that work directly with the client.

Cash Grant/Aid – The funds a public assistance client receives for daily living expenses.

Child Care – Child care assistance for needy families.

Child Welfare Services/Case Management System (CWS/CMS) – A statewide, state administered EDP case management system dedicated to the Child Welfare Services programs.

Claim Auditor – The state staff person who performs a desk audit of the CEC.

Client – A resident of the County who receives services that are provided by the County Agency.

Code of Federal Regulations (CFR) – General rules and regulations for the administration of federal funds.

Compensating Time Off (CTO) – Time taken in lieu of salary.

Continuous Time Study – The daily recording of time spent on a job activity during each month of the report quarter.

Contract – A mutually binding legal relationship obligating the seller to furnish the supplies or services and the buyer to pay for them.

Cost Pools – The type of expenditure reported to the function or program level, i.e., salary and benefits.

County Agency – See County Welfare Department definition.

County Allocations Unit (formerly CFAB) – The CDSS organization that prepares and transmits program allocation information to the County Agencies for the operation of programs.

County Cost Allocation Plan (CCAP) – A yearly county central service plan, approved by the State Controller's Office, that includes all central service costs that will be claimed, allocated or direct billed, under federal awards.

County Expense Claim (CEC) – An automated quarterly reporting document for County Agencies to enter program expenditures for reimbursement of federal and state shares.

County Expense Claim Manual Workgroup – This workgroup reports to Fiscal. The workgroup is responsible for writing and updating the CEC Manual.

County Expense Claim Users (CEC Users) – This is a subcommittee of Fiscal. This committee maintains and updates information related to the CEC.

County Fiscal Letter (CFL) – A letter that transmits quarterly, or on an as needed basis, instructions for County Agency staff on time studying activities and claiming of expenditures for reimbursement and allocation of federal and state program funds to County Agencies.

County Welfare Department (CWD) – The cognizant agency to administer public assistance programs in California, supervised by the California Department of Social Services. Could also be known as Health and Human Services Agency, Human Services Department, Social Services, or Public Social Services.

County Welfare Director's Association (CWDA) – Consists of the directors from the human services or social services agencies from each of the 58 counties, who collaborate as a single body to promote the goals of human services programs throughout the state.

County Share – The percent of cost reimbursement a county will contribute for the provision of programs they operate.

Developmental Projects – Represents the development of a new Electronic Data Processing System that benefits the delivery of program activities.

Direct Billed – CCAP "billed central services" means central services that are billed to benefiting agencies and/or programs on an individual fee-for-service or similar basis. Non-CCAP administrative services performed for the County Agency under some type of agreement, i.e., **M**emorandum **o**f **U**nderstanding (MOU).

Direct Charge –Overhead costs of the County Agency that can be identified to a function or program level as opposed to generic.

Direct Cost – A service delivery cost that can be identified specifically with a particular final cost objective.

Direct Deposit – An aid payment directly deposited to a bank account for the recipient. No warrant issued.

Direct Service Delivery – Time spent by support staff providing a service directly to a recipient, i.e., transportation to appointments, etc. Caseworkers do not use this identifier.

Direct-to-Function – For use by support staff who only support one function.

Direct-to-Program – For use by support staff who can identify their activities directly to the program level.

Electronic Benefit Transfer (EBT) – An ATM system for recipients to access their eligible benefits. Developed for CalFresh but cash assistance programs can be added.

Electronic Data Processing (EDP) – A computer/system used by the County Agency to process and track recipients, expenditures and/or daily work. Can be specific to a program or generic.

Extraneous – A cost that is not a part of federal and state funded programs and/or cannot be allocated through the CEC. This cost must be reported by the County Agency as an expenditure of their department.

Federal – The departments within the United States of America's government that provide grants for public assistance programs.

Federal Fiscal Year (FFY) – A 12 month period which begins in October and ends in September.

Federal Funds – The dollars allocated to a state for the administration of public assistance programs that must be matched by state and/or county funds.

Federal Share – The percent of cost reimbursement the Federal government will contribute for the provision of public assistance programs.

Financial Analysis and Data Systems (FAADS) – County agency fiscal staff analyze technical aspects of human services program funding, allocations, and cost allocation methodologies in conjunction with State oversight agency fiscal staff, and develop policy recommendations as directed by the CWDA Fiscal Committee.

Fiscal Committee – Consists of senior financial officers from the county agencies to identify, analyze, and develop recommendations regarding the financial policies of human services programs for the Board of Directors.

Fiscal Policy Bureau (FPB) – The CDSS organization that prepares and transmits time study and claiming instructions to the County Agencies for the operation of program administration and services.

Fiscal Year – See state fiscal year definition.

Foster Care – The placement of a child removed from their home based on an investigation of abuse, neglect or exploitation.

FoxPro – An automated database system, template, for the County Expense Claim.

Fraud – A dishonest act by a recipient with the intent to defraud.

Fraud Investigator – A County Agency or District Attorney staff who is a licensed peace officer who investigates suspected fraud activities.

Function – One of the major roles performed by the County Agencies. All programs relate to a function.

Funding Ratios – Relates to the percent of cost reimbursement that each entity (federal, state, or county) will contribute toward expenditures for programs. (See county, federal, or state share.)

Generic – Refers to costs that are general administrative in nature, have department-wide benefit, or costs that cannot be reasonably identified as benefiting a specific program or group of programs.

Generic Casework – Refers to casework staff that spend some of their time on generic administrative duties or attend some type of generic meeting, not program specific.

Health Funds – Refers to Title XIX, Medi-Cal funds. Cognizant agency is the California Department of Health Services.

Health and Human Services Data Center (HHSDC) – The State organization that manages State level EDP projects for CDSS and approves the purchase of EDP equipment for County Agency's.

Health Related – Refers to activities for CDSS programs that are funded with Title XIX Health funds.

Indirect Cost Rate (ICR) – A ratio to calculate overhead cost for specific activities that cannot be calculated through the CEC.

Indirect Cost Rate Proposal (ICRP) – A request for approval of a methodology that calculates an indirect cost rate.

Interim Statewide Automated Welfare System (ISAWS) – One of the four county consortia welfare systems within the Statewide Automated Welfare System Project.

Maintenance and Operations (M&O) – Activities/costs for an EDP system to keep the system operational, i.e., purchase software, printers, new PC's, etc.

Maintenance of Effort (MOE) – A specific dollar amount the state and/or counties must spend as a match to receive federal and/or state funds.

Manual of Policy and Procedures (MPP) – The State regulations that governs public assistance programs. Division 25 is the Financial Management and Control section.

Medi-Cal – Health related funds distributed through the Department of Health Services.

Memorandum of Understanding (MOU) – A short, written statement outlining the terms of an agreement, transaction or contract.

Non-Assistance – Refers to the eligible client population who is employed and receives some services.

Non-CCAP – Administrative costs that are not part of the central support services of the county.

Non-federal – Refers to an activity or population served that is not eligible for federal financial participation.

Non-welfare – Programs administered by a County Agency where funds are provided from another source, i.e., veteran's affairs.

Office of Management and Budgets (OMB) – The federal organization that issues OMB Circulars which establishes principles and standards to provide a uniform approach for determining costs and to promote effective program delivery, efficiency, and better relationships between governmental units and the federal government. The principles are for determining allowable costs only.

On-the Job Training (OJT) – A training activity where a recipient learns the work process while employed.

Operating Costs – The overhead expenditures of the County Agency; the cost of doing business.

Original Quarter – The CEC counties file within 30 days of the end of a quarter.

Other County Only Program (OCOP) – Refers to programs administered by a County Agency that are funded with county only funds, i.e., General Relief.

Other Shift (OS) – An other shift occurs when one ledger's overmatch is another ledger's expenditure. For example the overmatch for Ledger 008-SUO code 808 is reflected on Ledger 148-SUO code 809.

Overmatch – A County Agency receives an allocation of federal and/or state funds to administer a program and expends more than they are allocated.

Participant – See Client definition.

Performance Incentive – A financial incentive earned by counties for assisting recipients in finding and retaining work.

Person Count – Counts of active people in a case that are used to allocate costs between programs.

Program Identifier Number (PIN) – A six-digit number that determines the program, program component, and the type of expense to which the cost is directly identified.

Programs – Contained within the functions and are the activities/services used to assist clients.

Public Agencies – A Federal, State, or County government entity.

Public Assistance – A means to assist needy families with a cash grant and/or services.

Public Assistance CalFresh (PACF) – Clients served who receive food stamps <u>and</u> cash grant assistance, formerly referred to as Public Assistance Food Stamps (previously referred to as PAFS).

Public Authority – An organization, separate and apart from the County Agency, that works with the providers of services for the In-Home Supportive Services program.

Purchase of Service (POS) – Refers to the County Agency obtaining specific services from either another County Department or the private sector in the administration of programs.

Random Moment Time Study – The caseworker time recorded for an activity being performed at a given point in time.

Reallocation – A process usually implemented at the close-out of a fiscal year for those program allocations that have unspent funds. Unspent funds may be reallocated to counties that are in an overmatch situation.

Request for Proposals (RFP) – A description, in document form, of a specific problem or need to which a vendor describes an approach to a solution or solutions. Also contains other contract requirements.

Salary Pool – The way of collecting the salary and benefits of specific groups of staff.

Shift – A movement in the CEC and/or ledgers that shifts expenditures captured in a specific program to a connected program funded in a different manner. Example: A shift occurs to expenditures recorded to PC 148 to capture a non-federally eligible share of cost.

Single Shift (SF) – A single shift occurs when your total expenditures for a specific program exceed (overmatch) its fiscal year allocation.

Space – The building/facility used by the County Agency to house staff in the operation of the programs.

Staff Development – A training program for County Agency staff.

State Controller's Office – The State agency who issues payments and is the cognizant agency, for the federal government, of the 58 County Cost Allocation Plans.

State Fiscal Year (SFY) – A 12 month period which begins in July and ends in June.

Statewide Automated Child Welfare Information System (SACWIS) – Refer to Child Welfare Services/Case Management System.

Statewide Automated Welfare System (SAWS) – The automation of county welfare business processes that includes four county consortia welfare systems and a state level database to track time on aid.

State of California Automated Template (SOCAT) – Refer to Foxpro.

State Use Only (SUO) – A program code generated by CDSS that performs a shift occurring on the CEC, i.e., from fed to state, for allocation control, or used at year-end close out.

State Welfare Funds – Refers to the state share of cost reimbursement for public assistance programs.

Support Staff – Staff who performs generic or direct-to-program activities, e.g., personnel, administration, or direct support of the caseworker.

Support Staff Time Reporting Plan (SSTRP) – A plan that details the benefiting level (generic, function, or program) of the salaries and benefits of support staff, non- casework carrying employees.

Temporary Assistance to Needy Families (TANF) – The federal government program that provides assistance and work opportunity for needy families by granting states the federal funds and wide flexibility to develop and implement their own public assistance programs. Replaced the Aid to Families with Dependent Children program.

Time Certify – The reporting of total time worked for the month, when work activities benefit only one level (generic, function, or a single program).

Time Study – Refers to County Agency staff accounting for their work activities daily during a specified period of time.

Time Study Hours – Refers to the total time study hours of the County Agency caseworker that are used as the basis for distribution of costs through the CEC.

Transportation – This identifier pertains to transporting the County Agency clients to various types of appointments.

Travel – This identifier pertains to the County Agency staff as they travel in the performance of their job duties or attend off site training.

Type of Expense (TOE) – An activity or service provided, generally, directly to a recipient represented by a two-digit number used in conjunction with a program code.

Welfare & Institution Code (WIC) – State regulations that governs organizations that administer programs for various State departments and use SGF dollars.

Welfare-To-Work (WTW) – The federal program administered by Employment Development Department, Private Industry Councils, which requires a mandated state match to the federal funds.

Welfare-to-Work (WtW) – Employment services under CalWORKs, the State TANF program.

Acronym List

A1 Adjustment Claim No. 1

Adjustment Claim No. 2 - i.e., funding ratio changed at state level

A-87 OMB Circular - Cost Principles for State and Local Governments

OMB Circular - Uniform Administrative Requirement for Grants and

Cooperative Agreements with State and Local Governments

A-122 Cost Principles for Non-Profit Organizations

A-128 OMB Circular – Single Audit Act – federally mandated financial

audit performed annually to States and Counties to verify sound

financial practices

AAP Adoption Assistance Program

AB Assembly Bill

ABAWD Able-Bodied Adults Without Dependents

ABD Aged, Blind, and Disabled

ABD-MN Aged, Blind, and Disabled – Medical Needy ACF Administration for Children and Families

ACIN All County Information Notice

ACL All County Letter

AFIRM Automated Fingerprint Image Reporting and Match (LA only)

APD Advance Planning Document
APS Adult Protective Services
ARC Approved Relative Caregiver

AU Assistance Unit

AUD Audited

BCP Budget Change Proposal
C1 Close Out Claim No. 1
C2 Close Out Claim No. 2

CalWORKs California Work Opportunity and Responsibility to Kids

CA-CPI California Consumer Price Index
CalWIN California Welfare Integrated Network

CAP Cost Allocation Plan

CAPI Cash Assistance Program for Immigrants

CAPIT Child Abuse Prevention, Intervention, and Treatment (Grant)

CCAP Countywide Cost Allocation Plan

CCDBG Child Care and Development Block Grant

CCL Community Care Licensing CCR Continuum of Care Reform

CDE California Department of Education
CDHS California Department of Health Services
CDSS California Department of Social Services

CEC County Expense Claim

CECD County Expense Claim Database

CF CalFresh

CFAB County Financial Analysis Bureau
CFAP California Food Assistance Program
CFET CalFresh Employment and Training

CFL County Fiscal Letter

CFR Code of Federal Regulations

CFT Child & Family Teams

CMIPS Case Management Information and Payrolling System

CMS Case Management System

CMSP County Medical Services Program

CNI California Necessities Index
 CODB Cost of Doing Business
 COLA Cost of Living Adjustment
 CPD County Probation Departments

CPI Consumer Price Index
CSBG County Service Block Grant

CSEC Commercially Sexually Exploited Children

CSU County Systems Unit
CTO Compensating Time Off
CWD County Welfare Department

CWDA County Welfare Directors' Association

CWS Child Welfare Services

CWS/CMS Child Welfare Services/Case Management System

CY Calendar Year (January through December)

CYA California Youth Authority

DA District Attorney

DADP Department of Alcohol and Drug Program

DCA Division of Cost Allocation

DGS Department of General Services

DHHS (U.S.) Department of Health and Human Services

DHS Department of Health Services
DMS Department of Mental Health

DSD Direct Service DeliveryEA Emergency AssistanceEBT Electronic Benefit Transfer

EDD Employment Development Department **ED/PP** Early Detection and Prevention Program

EDP Electronic Data Processing
EFD/P Early Fraud Detection/Prevention

EFT Electronic Fund Transfer

EPSDT Early Periodic Screening & Diagnostic Treatment

ER Emergency Response

ERAS Employment Retention and Advancement Services
ERDP Employment Readiness Demonstration Project

ESC Emergency Shelter Care

ESE Expanded Subsidized Employment ESL English as a Second Language

EW Eligibility Worker

FAADS Financial Analysis And Data Systems

FC Foster Care

FCCH Family Child Care Homes

FDC Family Dare Care
FFA Foster Family Agency
FFH Foster Family Home
FFM Fleeing Felon Match

FFP Federal Financial Participation

FFY Federal Fiscal Year (October through September)

FMAP Federal Medi-Cal Assistance Percentage

FPB Fiscal Policy Bureau

FPP Family Preservation Program

FPPRS Foster Parent Recruitment, Retention, and Support

FS Food Stamp

FSET Food Stamp Employment and Training

FTE Full Time Equivalent
FY Fiscal Year (July – June)
GA General Assistance

GAIN Greater Avenues for Independence
GDSA Guide Dog Special Allowance

GH Group Home (See FC)

GR General Relief

HAP Homeless Assistance Payment

HHSDC Health and Human Services Data Center

HR Health Related

IAR Interim Assistance Reimbursement

ICR Indirect Cost Rate

ICRP Indirect Cost Rate Proposal

IEC Incentive Expenditure by Assistance and Non-Assistance

Categories

IEVS Income and Eligibility Verification System

IHSS In-Home Supportive Services ILP Independent Living Program

IP Individual Provider

IPC Incentive Expenditure by Program Category

IRCA Immigration Reform and Control Act

ISAWS Interim Statewide Automated Welfare System

ISF Internal Service Fund

ISM In-kind Support and Maintenance

JE Journal Entry

KinGAP Kinship Guardianship Assistance Payment Local Area Network System (linked PCs)

LEADER Los Angeles Eligibility, Automated Determination, Evaluation, and

Reporting System

MAO Medi-Cal Assistance Only

M&O or M/O Maintenance and Operations

MAGIC Merced Automated Global Information and Control System

Medi-Cal California Medical Assistance Program/Medicaid

MEDS Medi-Cal Eligibility Data Systems

MNO Medical Needy Only
MO Maintenance Of Effort
MOE Maintenance Of Effort

MOU Memorandum of Understanding MPI Minor Parent Investigation

MPP Manual of Policy and Procedures

NACF Non-Assistance CalFresh

NAFS Non-Assistance Food Stamp Program

NCP Non-Custodial Parent

NMOHC Non-Medical Out of Home Care
NNR Non-Needy Caretaker Relative
NPM Nationwide Prisoner Match
NPRM Notice of Proposed Rule Making

NREFM Nonrelative Extended Family Members

OC Original Claim

OCOP Other County Only Program

OHC Out-of-Home Care
OJT On-the-Job Training

OM Overmatch

OMB Office of Management and Budget

OS Other Shift

PA Public Assistance

PACF Public Assistance CalFresh
PAFS Public Assistance Food Stamps

PC Program Code

PCA Program Cost Accounts

PCAB Proposed County Administrative Budget

PCD Program Code Description

PCSP Personal Care Services Program

PCU Program Code Update
PI Performance Incentives
PIN Program Identifier Number

PL Public Law

PP Permanent Placement
PRF Program Request Form

PRUCOL Permanently Residing (in the U.S.) Under Color of Law

PSSF Promoting Safe and Stable Families

QA Quality Assurance QC Quality Control

RCA Refugee Cash Assistance

RESS Refugee Employment Social Services

RFA Resource Family Approval

RFP Request For Proposal

RISP Reduced Income Supplemental Program

RMR Regional Market Rate

RMTS Random Moments Time Study RRP Refugee Resettlement Program

SAVE Systematic Alien Verification for Entitlement

SAWS Statewide Automated Welfare System

SB Senate Bill

SCC Supplemental Child Care

SCIAP Specialized Care Incentives and Assistance Program

SCO State Controller's Office

SCP Special Circumstances Program

SDI State Disability Income

SED Seriously Emotionally Disturbed

SF Shift

SFIS Statewide Fingerprint Imaging System
SFY State Fiscal Year (July through June)

SGF State General Fund

SLIAG State Legalization Impact Assistance Grant

SOC Share of Costs

SOCAT State Of California Automated Template
SPMP Skilled Professional Medical Personnel

SRT Sharing Ratio Table
SSC Support Staff Code

SSI/SSP Supplemental Security Income/State Supplementary Payment

SSP Separate State Programs

SSTRP Support Staff Time Reporting Plan

STAP Specialized Training for Adoptive Parents
 STEP Supportive Transitional Emancipation Program
 STOP Supportive Therapeutic Options Program

SUO State Use Only codes

TANF Temporary Assistance for Needy Families

T/C Time Certify
TOE Type of Expense

TPD Teen Pregnancy Disincentive

TS Time Study

TSC Time Study Code

VACS Ventura Automated Collection System

WCDS Welfare Case Data System
WFI Welfare Fraud Investigator
WIA Workforce Investment Act
W&IC Welfare and Institution Code

WTW Welfare To Work (TANF, Federal Grant)
WtW Welfare to Work (State match grant)

TOE Code Definition List

Please refer to the Quarterly Program Description file found on the CDSS website under the Letters and Notices section for the most up to date information on TOE codes and their definitions. It is important to note that not every TOE code is associated with every program code. The "County Program Identifier Number List" Report that is accessed through the ProCodes application is the best reference for identifying the PIN codes available for each program code.

| TOE | Description | Definition |
|-----|--------------------------------|--|
| 02 | Emergency Shelter Care | Contract costs associated with emergency shelter care services. This TOE can be used to track emergency shelter care regardless of the duration of the services, including but not limited to: Retainer fees paid to a home or homes for a specific number of beds for the purpose of providing emergency shelter during an emergency situation. Payment for actual use of contracted emergency shelter care facilities. |
| 03 | Transportation – Unemployed | Costs associated with providing client transportation. Transporting children to and from court proceedings, medical appointments or services, or parental/relative visitation. Transportation costs for unemployed (assistance) eligible participants (i.e., lodging and mileage). |
| 04 | Health Related Non-Medical | Costs associated with providing health-related activities/services/classes. Health insurance, medical emergencies, home health and safety management. Also includes: nutrition, family planning, parenting skills, sexuality and sexual behavior, drug/alcohol/smoking use, prenatal drug/alcohol exposure, eating disorders, hygiene and personal care. |
| 05 | Housing Assistance | Costs associated with providing housing assistance services for recipients, including but not limited to: • Monthly rent, rental or utility deposits, monthly utility charges and emergency assistance. • Food for Independent Living Program (ILP) youth recipients only. |

| 06 | Aftercare | Costs associated with providing aftercare support services, including but not limited to: • Education assistance and counseling job placement, and retention training, vocational training, crisis counseling, and legal assistance. |
|----|--|---|
| 07 | Third Party Provider | Fifty percent reimbursement for eligible administrative costs of third party providers operating a CalFresh Employment & Training program. |
| 11 | Emergency Hotline | Contracted costs associated with retaining an answering service to receive emergency calls 24 hours a day, seven days a week. |
| 14 | Medical Related | Costs associated with medical/mental/health examinations related to a program. Medical examinations conducted for clients to determine if they should be exempt from participating in employment training programs, medical incapacity examinations. Psychological evaluations for determination of eligibility for public assistance programs and any and/or all costs associated with providing client-focused psychological evaluations. |
| 15 | Incentive Payments | Costs associated with incentive payments made to ILP participants. These incentives are given based on the participant's successful completion of various elements of the ILP. |
| 16 | Ancillary- Education – Employed | Costs associated with the education for a program participant providing a professional aid (work boots, uniform). Also, educational activities that are directly related to employment, vocational education training, post-secondary education, adult education, General Education Development and English as a Second Language classes (e.g., books, fees, etc.) for employed eligible participants. |
| 18 | Child Care Services – Unemployed | Costs associated with placing a child in the care of a contracted service provider for unemployed participants. • Services for children who are alcohol or drug exposed, or who test positive for human immunodeficiency virus (HIV), and who are placed in a specialized foster family home. • Registration fees related to placement in child care services. |
| 21 | Adoption Fees Collected | The collection of fees (an abatement) related to the Independent Adoption Program. This program collects revenues that are returned to the county for continued |

| | | funding of the county adoption program. |
|----|--|--|
| 24 | Investigations | Contracted costs associated with County District Attorney staff performing fraud investigations, including but not limited to: • Welfare fraud investigation, preparing investigative and statistical reports (i.e., activities directly related to clarifying an allegation of fraud or contracted activities performed by the District Attorney's Office). |
| 25 | Issuance | Salary and benefits of staff issuing EBT benefits, including but not limited to: Cost associated with EBT issuance. |
| 26 | Overtime/ Standby | Salary and benefits of staff who respond to the emergency services related to hotline calls. |
| 27 | Other County Only | Costs for other county only programs. |
| 28 | Work-Related Activities and Expenses - Employed | Costs of work uniforms, training, and tools, and parental travel cost for under-aged, unemployed participants attending training including but are not limited to: • Work activities not reported as education or work subsidies. • Related services such as employment counseling, coaching, job development, information and referral, and outreach to business and nonprofit community groups. |
| 29 | Other Supportive Services - Unemployed | Costs for participants that are not employed but need supportive services to participate in other work activities such as job search, community services, education, or training, or for respite purposes. Do not include transportation, child care or other supports provided as a nonrecurring, short-term benefit (e.g., applicant job search). |
| 30 | CalFresh Third Party Consultant | Access to this TOE code for the reimbursement of third party consultant costs associated with the CalFresh Program is permitted, after notification and approval from CDSS, that all activities and deliverables adhere to Federal regulations and policy outlined in the All County Welfare Directors Letter dated May 9, 2016: • On the first day of the quarter prior to the effective quarter, contracts have been submitted to CDSS and Food and Nutrition Services for review of vendor deliverables. • The county will notify CDSS at least 10 days prior to trainings led by the vendor, including the date, time, and location. |

| 31 | Contracted Activities - Unemployed | Contracted activities (svcs/admin) performed in support of a program, including but not limited to: Contracted recruitment activities, maintaining provider listings, referrals, providing payments to child care providers and participants, tracking, and reporting. Conducting focus groups, public hearings, orientation meetings, etc. Completion of on-going plan review, updates, annual reports, fiscal reports, and evaluations. |
|----|--|--|
| 32 | Contracted Activities – Employed | Contracted activities (svcs/admin) performed in support of a program for employed participants, including but not limited to: Contracted recruitment activities, maintaining provider listings, referrals, providing payments to child care providers and participants, tracking, and reporting. Conducting focus groups, public hearings, orientation meetings, etc. Completion of on-going plan review, updates, annual reports, fiscal reports, and evaluations. |
| 33 | Non-SSTRP Direct Costs | Description pending. |
| 38 | Grants and Loans – Unemployed | Cost of grants and loans to California Work Opportunity and Responsibility to Kids (CalWORKs) eligible recipients receiving aid. Must be used for supportive services that are within the parameters established by Temporary Assistance for Needy Families (TANF) and CalWORKs and that comply with cost principles in Office of Management and Budget (OMB) A-87, OMB A-122, and OMB A-21. |
| 39 | Grants and Loans – Employed | Cost of grants and loans to CalWORKs eligible recipients not receiving aid. Must be used for supportive services that are within the parameters established by TANF and CalWORKs and that comply with cost principles in OMB A-87, OMB A-122, and OMB A-21. |
| 41 | Prosecution | Costs associated with prosecutions related to a program. • Fraud prosecution. • Contracted activities performed by the District Attorney's Office. |
| 42 | Recipient Share of Cost Collection | The revenues collected (an abatement) from income eligible recipients for their share of the costs of any services rendered. |
| | Dependent Care | Costs associated with the reimbursement of dependent |

| | | some (shild some) for the ColUmbak Commissions and an all | | |
|----|---|---|--|--|
| | | care (child care) for the CalFresh Employment and Training program participants. | | |
| 48 | Timed-Out Child Care Pmts/Cntr | Costs associated with the CalWORKs timed-out population. | | |
| 50 | Foster Parent Respite Care | Costs associated with the purchase of respite care services and for development and maintenance of a Specialized Care Incentives and Assistance Program respite care program. | | |
| 52 | County Counsel Cost – Adoptions | Costs associated with the termination of parental rights for children in foster care in order to free them for adoption. | | |
| 54 | Nonrecurring Adoption Expenses | Costs associated with nonrecurring adoption expenses for children with special needs, including but not limited to: Court costs. Attorney fees and other expenses which are directly related to the legal adoption. | | |
| 57 | Separate Service Center | Costs associated with county established Separate Service Centers. • Space that is located separate and apart from the County Welfare Department (CWD) complex, supplies and required equipment. | | |
| 59 | Probation Expense | Costs associated with probation department administration and expenditures. Administrative costs related to probation foster care training. Probation costs associated with monthly visitation. All statewide Title IV-A Consortium related costs. | | |
| 60 | Direct Service Delivery | Salaries and benefits of support staff transporting children to and from the following, including but not limited to: • Proceedings, adjudication, detention hearings. • Visitations, medical appointments or other service related appointments. | | |
| 64 | Non-Recurring KinGap Expenses | Costs associated with obtaining legal guardianship of the child to the extent the total costs does not exceed \$2,000. | | |
| 66 | Personal Service: ESC- County Operated | Costs associated with the salaries and benefits of social work staff working in the shelter. | | |
| 67 | Operating Cost: ESC-County Operated | Costs associated with the salaries and benefits of non- social work staff and costs of running the shelter (space, utilities, supplies, furniture, etc.). | | |
| 68 | Direct Costs - Unemployed | A wide variety of program-related items and services, including but not limited to: | | |

| | | Teaching and demonstrating homemakers. Parenting training. Non-mandated services costs. "Campership" program costs. Costs associated with the return of a runaway child. |
|----|----------------------------|--|
| | | (This TOE may be used to capture other direct costs associated with a specific program, only if there is no other TOE under that program to capture that cost.) |
| 69 | Federal Pass Through | Costs associated with funds which are passed through the County Welfare Departments (CWDs) to programs that maintain memorandum of understandings (MOUs) with the CWDs. |
| 70 | Subrecipient Admin | Non-assistance costs of subrecipients administering TANF funded programs that fall under the TANF definition of "administrative costs", as defined by <u>Title 45 Code of Federal Regulations section 263.0(b)</u> . These include costs associated with the general administration and coordination of these programs, including associated overhead costs. |
| 71 | Subrecipient Non-Admin | Non-assistance costs of subrecipients administering TANF funded programs that do not fall under the TANF definition of "administrative costs", as defined by <u>Title 45 Code of Federal Regulations section 263.0(b)</u> . These include the direct costs of providing program services (including, among other activities, case management) and administrative costs directly associated with the provision of those services |
| 72 | CalFresh Outreach Costs | Costs associated with CalFresh outreach activities. Activities include: Hosting outreach exhibits/booths at community events; Conducting outreach workshops with outreach partners/community organizations; Placement of advertisement on radio, television, print or electronic media, including production and distribution of public service announcements; Development of printed educational or informational materials for clients; Use or customization of Food & Nutrition Service outreach materials for clients; Training or train-the-trainer programs for CalFresh outreach partners and community organizations; Translation of materials and bilingual accommodation to convey eligibility requirements |

| | 1 | and assist name or with limited Familiah anoticionar |
|-----|---------------------|--|
| | | and assist persons with limited English proficiency |
| | | during the application process; and |
| 74 | TANE Duebeties | Program access activities. |
| 74 | TANF Probation | Costs associated with probation camps, services, and |
| | Services | foster care provided at probation camps and ranches |
| 75 | TANE Duebeties | under the TANF program. |
| 75 | TANF Probation | Administrative, Electronic Data Processing (EDP) |
| | Administration | equipment or Maintenance and Operation costs associated with the TANF program. |
| 76 | Safety | Utilized to capture services expenses as they are |
| 10 | Organized | directly tied to the Title IV-E Waiver Project key |
| | Practice | intervention, Safety Organized Practice and capture |
| | Taolioc | new activities, new contracted service or delivered |
| | | service that are purchased as a result of an identified |
| | | need of the child, youth and/or family. |
| 77 | CalWorks | The AB 480 (W&IC section 11323.2[a][2]) specifies the |
| | Diaper | provision of thirty dollars (\$30) per month to assist with |
| | Supportive | diaper costs for each child who is under 36 months of |
| | Service | age in the care and control of the CalWORKs adult |
| | | participating in an assigned WTW activity to accept or |
| | | retain employment. |
| 82 | Child Care | Costs associated with placing a child in the care of a |
| | Services – | contracted service provider for employed participants. |
| | Employed | Services for children who are alcohol or drug |
| | | exposed, or who test positive for HIV, and who are |
| | | placed in a specialized foster family home. |
| | | Registration fees related to placement in child care |
| 0.5 | F4 0 | services. |
| 85 | Foster Care | Program costs associated with Foster Family Homes. |
| | Home Recruitment | |
| 86 | Interest- | Costs of interest paid to recipients as the result of the |
| 00 | Recipient | settlement of a lawsuit. |
| 87 | Emergency | Services costs associated with the actions taken to |
| " | Assistance- | immediately resolve family crisis situations identified by |
| | Crisis | a social worker. |
| | Resolution | |
| 88 | Operating Cost | Direct costs for the CWD. |
| | - Travel | Mileage allowance. |
| | | Parking fees. |
| | | Transportation fares. |
| | | Employee per diem expenses. |
| | | Purchase, rental or lease of cars. |
| | | • Fuel. |
| | | Car maintenance and repair. |

| 1 | |
|------------------------------------|--|
| | Garaging. |
| | Car insurance. |
| | *The county must have a Letter of Intent on file with the State Department of Social Services to use code. |
| Operating Cost - Space (Non-CCAP) | Direct costs of space (Non-County Cost Allocation Plan [CCAP]). |
| | *The county must have a Letter of Intent on file with the State Department of Social Services to use code. |
| Operating Cost— Other Operating | Direct costs of other operating costs. See Countywide Cost Allocation Plan for description. |
| | *The county must have a Letter of Intent on file with the State Department of Social Services to use code. |
| Operating Cost – POS (Non-CCAP) | Direct costs that were purchased rather than provided by the county. See Countywide Cost Allocation Plan for description. |
| | *The county must have a Letter of Intent on file with the State Department of Social Services to use code. |
| Casework OT/CTO Costs | Salaries and benefits paid to caseworkers performing activities in direct support of a program |
| Support Staff- OT/CTO Costs | Salaries and benefits paid to clerical and administrative support staff performing activities in direct support of a program. |
| Start Up/Nonrecurring Costs | Direct costs that are expected to be one-time costs at the onset of a program, including but not limited to: Telephone installation. Facility alterations. Approved EDP equipment. |
| Maintenance Payments | Costs associated with assistance payments that are being reported through the county expense claim. |
| COVID-19 Response | This code is used to claim direct costs associated with the response to the Coronavirus Disease 19 (COVID-19) pandemic. |
| Transportation – Employed | Costs associated with providing client transportation. Transporting children to and from court proceedings, medical appointments or services, or sibling visitation. Transportation costs for employed (non-assistance) eligible participants (i.e., lodging and mileage). |
| | - Space (Non-CCAP) Operating Cost-Other Operating Operating Cost-POS (Non-CCAP) Casework OT/CTO Costs Support Staff-OT/CTO Costs Start Up/Nonrecurring Costs Maintenance Payments COVID-19 Response Transportation - |

| 98 | Work Subsidy | Costs for payments to employers or third parties to help cover the costs of employee wages, benefits, |
|----|--------------|---|
| | | supervision or training. |
| 99 | In-Home | Costs associated with providing professional |
| | Supportive | assistance that can help a client remain safely in their |
| | Services | home. |

CEC Frequently Asked Questions (FAQs)

Q. How do I run "mock" claims?

- A. Budget and miscellaneous mock claims are processed for internal reporting purposes, and therefore are not submitted to the State. The procedures for processing a budget claim are very similar to processing a quarterly claim with the following exceptions:
 - 1. Never run the ledgers for budget or mock claims (this is very important, as doing so will affect county ledgers).
 - 2. Export the files for the mock claim to a separate (and distinctly named) folder created by the user (for example "Mock Claim_FY 1112 S1_Budget").
 - 3. Once the mock claim has been completed and the appropriate files have been exported, run the official version one last time so that the ledger data is not skewed (this <u>must</u> be done).

Open the template that will be used for the mock claim and in the "Tell Us Who You Are" screen replace your "County Name" with the name of your mock claim (for example "FY 11/12 Budget Claim S2"). This will help to easily distinguish between your mock claims and actual claims; as the name will print on all CEC Reports printed for the mock claim.

Prior to entering into the CEC Template; delete out all time study, expenditure, and case count information (or just the data that will be updated through the mock claim process). For example if a mock claim is being run to demonstrate the impact of time study shifts on current quarter expenditures, it is only necessary to delete the time study data that will be updated during the mock claim. Once the template is "blank" or the necessary data has been deleted, enter all essential data for the mock claim.

Once everything is entered into the CEC Template for the mock claim and the claim is balanced the following must be done:

- 1. Calculate the claim twice, but do not run the ledgers.
- 2. Print all necessary reports and export the files to a separate folder. Exporting the files to a separate folder will provide the user with an electronic copy of the mock claim and will allow users to re-import the files at a later date if necessary.
- 3. Re-import and calculate the official version of the template used in the mock claim process so that the ledger data is not skewed.

Q. How do the CWS-related Ledgers interact with each other?

A. There are four interacting ledgers that are CWS-related in the CEC Ledger System. They are activated in a sequence that will be described below. A brief discussion regarding the role SUO codes play in the process will also be provided.

Please note that there are instances when a program code will be shown in more than one ledger for a quarter. In such cases, the program code is being tracked against different funding sources and is not counted twice against federal, state, or county funds.

The following material provides information on how the ledgers worked prior to the implementation of Realignment 2011.

Ledger 010: CWS IV-B

This ledger's costs are tracked within a federal fiscal year context (October 1st through September 30th). Costs are charged to PC 146 – CWS-Services/Non-federal and are shifted to SUO code 164 and funded 75/17.5/7.5 (federal/state/county), without regard to your county's IV-B allocation. Therefore, the federal share of SUO code 164 is controlled against this ledgers' allocation and any costs exceeding the allocation are shifted from the federal share via SUO code 596 SUO-CWS IV-B Non-Fed which is funded 0/70/30. The state shares of SUO codes 164 and 596 are included as tracking items in ledger 008: CWS Basic.

Ledger 118: Group Home Monthly Visits (CWD)

This ledger's costs are tracked within a state fiscal year context (July 1st through June 30th) with the state portion tracked against the allocation. Costs are charged to PC 577 – Mo. Visits/Group Homes/CWD with the non-federal portion shifted to PC 586 – NF Mo. Visits/Group Homes/CWD on the DFA 327.3 page of the CEC.

When the allocation is exceeded, SUO code 045 - SUO-Grp Home Mo. Visits (CWD) (funded at 50/50/0) shifts the exceeded amount to SUO code 051 - SUO-Grp Home Mo. Visits (CWS) which is funded 50/35/15 on Ledger 008: CWS Basic.

Ledger 008: CWS Basic

The CWS Basic Ledger captures the expenditures directly charged to the CWS program as well as the overmatch expenditures from Ledger 010 via SUO code 164 and 596 and ledger 118 via SUO code 051. Costs are reported within a state fiscal year context with the state portion being tracked against the allocation. If the CWS Basic allocation is exceeded, shifts occur on SUO codes 808 – SUO-CWS Emergency Relief 70-30 (0/-70/-30) and 809 – SUO-Emergency Relief 100% State (0/100/0). The state share of SUO code 809 is included as a tracking item in ledger 148 – CWS-Augmentation Title XX.

Ledger 148: CWS Augmentation Title XX

This allocation is only utilized if the CWS Basic allocation has been exceeded. Overmatch expenditures from ledger 008 (SUO code 808) are shifted to ledger 148 using SUO code 809 and the state portion is being tracked against the allocation. Costs are tracked within a state fiscal year context and once this allocation is exceeded, costs are shifted from ledger 148 (SUO code 120) to ledger 116 using SUO code 122.

Ledger 116: CWS Augment

Overmatch expenditures from ledger 148 (SUO code 120) are shifted to ledger 116 using SUO code 122. Once the state allocation for ledger 116 has been exceeded, overmatch expenditures are shifted to the county share using SUO code 166 (0/0/100).

A flowchart that depicts how the CWS ledgers work in conjunction with one another can be found under the section titled "Ledger Flowcharts".

Q. What role does the DFA 327.4s and 327.5s play in relation to Adjustment Claims?

A. There is a common misconception when reviewing an audited adjustment (a.k.a. "supplemental") CEC that expenditure data reflected on the DFA 327.4 and 327.5 Reports represents a completely updated version of the Staff Development and Welfare Program Expenditures for that particular quarter. Unfortunately, this is not the case. The 327.4s and 327.5s on an adjustment claim are strictly limited to scheduling non-ledger expenditures that, along with ledger-produced shifts, are ultimately displayed on the DFA 327.6 and 327.7 (Scheduled Difference) Reports. The best way to determine audited expenditures for any specific quarter is to combine the data reflected on the audited ORIGINAL quarter 327.4 and 327.5 reports with any data reflected on the audited ADJUSTMENT (supplemental) quarter 327.6 and 327.7 reports (assuming that a supplemental claim was processed for your county for the quarter in question). For June (SFY) and September (FFY) quarters, data from the DFA 327.8 Closeout

Payment Report must also be included. Using any other method could result in erroneous information.

Q. Why do some reports not work properly in the audited version of the CEC?

A. Several county reports were not designed to run in the audited version of the claim, because the majority of the buttons have been deactivated so that the data cannot be altered.

The ability to import the audited data into the prior-to-audit folder, which should allow the user to print all of the County Reports, is an option. For example, assume there are two shortcut icons for March 2002. One should be for the Cec_032002 project (which is prior-toaudit), and one should be for the Aud_Cec_032002 project (which represents audited data). Select the Cec 032002 icon, click "Yes" on the computer monitor graphic, and select the folder on the C:\ drive named Aud Cec 032002. At this point, the audited 3/02 files have been copied into the prior-to-audit 3/02 working folder. As such, all buttons that were deactivated in the "Aud" folder are now running, because the user in now in the "Cec" folder for the same quarter. Please take special note to NEVER import one guarters' audited data into a different quarters' prior-to-audit folder. For example, do not import December 2000 into a March 2001 folder. Other than that one caveat, those counties that have experimented with this option have met with positive results.

Q. When setting up a new PC to run the FoxPro template, which folders and files should I copy from the old PC?

A. All FoxPro related files from the old PC should be copied to the new PC. These items include all FoxPro shortcut icons residing on the Desktop, and all folders on the C:\ drive named "Cec", "Adj", "Aud", "Ledgers", "fox_lib", and "Procodes".

If you have a folder named "fox_lib" and you copied it to the new PC, you must locate a file named "setup.exe", which should be located in a subdirectory of "fox_lib" named "disk1". Once located, double-click on the file and follow the prompts. Installation of the Support Library should take no more than 5 minutes.

If you inadvertently forget to install the Support Library, the following message will appear on your screen when attempting to run the CEC template:

"Cannot locate the Microsoft Visual FoxPro Support Library."

If you do not have the folder named "fox_lib", please contact County Systems Unit (CSU) staff and request the FoxPro Support Library. The e-mail messages contain easy-to-follow instructions that will allow you to quickly install the necessary files.

For step by step instructions for setting up the CEC system on your computer see the section within this manual on "Installing CEC System on New Computer".

Q. How many quarters should I keep on my computer?

A. The rule of thumb is to keep one full fiscal year plus one quarter. Therefore, at any one given time, you will have 5 full quarters (the original, audited original, adjustment, and audited adjustment) on your computer.

Q. Why does the "CEC Reconciliation" appear to be completely out of balance on my adjustment (also referred to as "revised" or "supplemental") claim?

A. When running an Adjustment Claim and accessing the View or Print Report buttons, remember to always select the "Claim Cert Sched Differences" button before selecting the "CEC Reconciliation" button if the expectation is to see a reconciliation of the differences between the Original and the Adjustment Claims. If you select the "CEC Reconciliation" button first, your claim may appear to be completely out of balance. Additionally, if you select the button named "Claim Certification" and then select "CEC Reconciliation", each should reflect the updated TOTALS, as opposed to the DIFFERENCES (referred to as "scheduled difference") between your Original Claim and your Adjusted Claim.

Q. How can I receive the CEC if my county has a restriction ("firewall") on receiving attachments with filename extensions of ".exe"?

A. Until such time that CDSS migrates to a different way of doing business, the optimum solution to the problem of firewalls is for each county to create an Exclusion List (see below for the specific addresses that should be included in the list) allowing self-extracting executable files to be attached to e-mail messages without being deleted or converted to text (such a MIME, for example). Counties who have firewalls and do not create Exclusion Lists risk not receiving the CEC template in a timely manner, which could impact the user's ability to submit their claim timely to CDSS for reimbursement.

The 6 addresses that should be incorporated into an Exclusion List are:

gena.nguyen@dss.ca.gov csystems@dss.ca.gov fiscal.systems@dss.ca.gov tammy.ng@dss.ca.gov racquel.flanagan@dss.ca.gov cheley.swart@dss.ca.gov

An option would be for the county to open an alternate e-mail account (for example, "Hotmail" or "Yahoo") that does not restrict attachments of any kind. However, if you choose this option, please be aware that opening "standard" accounts may cause additional problems. Some accounts may have restrictions on individual message size as well as Inbox capacity that could impact your ability to receive all of the messages and attachments needed to run a claim. Please keep in mind that an Original Claim currently consists of five e-mail messages with five self-extracting attachments (each attachment can be up to 1.3 megabytes in size), and an Adjustment Claim consists of four messages with four attachments.

Q. What do the "Tran_type" abbreviations stand for on the ledger pages of the claim?

A. Each county's ledgers may or may not display the following abbreviations:

Transaction type

| ı ran_type | Transaction type |
|------------|--|
| OC | Original Claim |
| A1 | Adjustment Claim ("1") signifying the first Adjustment |
| | Claim for that county for that quarter) |
| C1 | Closeout Claim (Round 1, etc.) |
| SF | Shift |
| JE | Journal Entry |
| MO | Maintenance of Effort |
| OS | Other Shift – typically this is applied when one |
| | ledger's overmatch is another ledger's expenditure. |
| | For example, SUO code 808 displays "SF" and is a |
| | typical shift whereas SUO code 809 is an "OS" in |
| | Ledger 116 for SUO code 808 from Ledger 008. |
| | |

Tran tuna

Q. How does CDSS utilize the County Reports listed in the CEC template?

A. CDSS does not utilize any of the County Reports in the audit process. The reports were designed for county use only; they are not referred to or available to state staff, and as such, are not to be considered an official document.

Q. I have a new e-mail address. Should I notify CSU of this change?

A. Absolutely! CSU needs to know the current and correct e-mail address in order for county staff to receive the claim templates and audited claims in a timely manner.

Q. How do I update my Ledgers folder?

A. When the County Claims Unit (CCU) sends the audited version of a claim to the counties (i.e. Audited June 2002) a "History" file is typically sent at the same time. This "History" file, named "Hist_XX" (where "XX" is the county number), is the county's Ledger history from March 1998 to the most current audited claim quarter. The CSU strongly recommends that each county keep the most current History file sent by the claim auditors so that if something happens to the Ledgers, there will be a starting point to update the folder.

To update the Ledgers folder information (i.e., the prior-to-audit June 2002 CEC), unzip the latest "History" file sent by the CCU, which in this case would have accompanied the Audited March 2002 claim. Next, if the county submitted an adjustment claim for the September 2001 quarter, the county would have to run that adjustment claim. After that claim has been processed through Ledgers, the county would run the June 2002 unaudited claim through Ledgers. The Ledgers folder has now been updated with the most current information.

Q. I am trying to input costs to a direct cost (6-digit) code and I get a message stating that my county is unable to charge costs to the code. What should I do?

A. Anytime FoxPro blocks a county from using selected program codes, time study codes, program identifier numbers, or a support cost code, the county should contact the CCU. The CCU will work with the county to resolve the problem. However, if a certain code was on the template one quarter and is not on the template the next quarter, call the Fiscal Policy Bureau (FPB) for an explanation. The FPB determines the basis for the deletion of program codes.

Q. Why do I need to provide you with a copy of my Budget Units every new Fiscal Year?

A. Per CFL # 02/03-68 all counties must submit a copy of their cover letter to CDSS identifying specific county budget units and corresponding total dollar amounts budgeted for the fiscal year. These budget units and amounts are listed on the Supplemental Information Checklist (Exhibit 1303) of the approved plan. This information is used during the audit process to insure that the CCAP amounts claimed on the CEC do not exceed your approved plan amounts.

Q. Why am I blocked from using a certain code?

A. The codes available for use are county specific. If you feel you should be allowed to claim to a specific code, please contact fiscal.systems@dss.ca.gov.

Q. How do I input part-time hours on the DFA 403?

A. Please refer to CFL # 03/04-34.

Q. Why am I required to input information on the DFA 419?

A. The purpose of the DFA 419 is to provide explanatory data for any significant fluctuations in the various claiming areas between the current and prior quarter claims. The completed form will aid in our audit process and provide support to the Federal Government concerning quarterly fluctuations on the claims. Variances with a 15 percent change for each line item of the DFA 325.1 (either positive or negative) are considered significant and must be reported on the DFA 419. Reference may be made to the Fiscal Management and Control Handbook. 25-820.6.

Q. Why won't my Direct-to-Program EDP costs on the DFA 325.1A spread to my funding pages?

A. Direct-to-Program EDP costs will only spread to the funding pages when caseworker time study hours have been entered to the associated code on the DFA 55.

Q. What is an Indirect Cost Rate (ICR) and what is it used for?

A. CDSS has developed ICRs for use by counties to identify overhead costs associated with support staff who perform activities for non-welfare programs with no equivalent casework hours.

CDSS County Allocations Unit develops ICRs based on actual indirect costs (i.e. Travel, Space, Space – CCAP, Other Operating Costs, Public Agencies CCAP, and Public/Private Agencies Direct Billed) that were reported as generic for each county for a given state fiscal year. The totals are divided by the total direct salary and benefit costs (caseworker, administrative/clerical support and electronic data processing [EDP] staff salaries and benefits). The resulting percentages are each county's individual ICR.

CWDs have the option of either using the predetermined ICR developed by CDSS or developing an ICR specific to allocable support staff. An ICR developed by a CWD must be developed in accordance with "A Guide for State, Local and Indian Tribal Government-Cost Principles and Procedures for Developing Cost Allocation Plans and Indirect Cost Rates for Agreements with the Federal Government" (ASMB C-10).

ICRs are applied to the salaries and benefits of support staff performing activities for non-welfare programs only. The salaries and benefits plus overhead are reported as Direct Costs on the CEC using Program Identifier Number (PIN) 805068 (non-welfare Programs) or PIN 806068 (non-welfare Programs-Non EDP). Counties are reminded that non-welfare activities must be reported in the non-welfare function, which will draw down associated overhead through the CEC based on the time study hours of caseworkers performing the non-welfare activity.

Q. What are the claiming requirements for PQCR?

A. Pursuant to CFL 12/13-17; any county claiming direct costs to PQCR (PC 088) should take the following steps in allocating and claiming all hours and/or costs:

Prior to inputting the hours and/or costs into the CEC Template; the total costs should be divided between PC 088 and 828 according to the percentages in the PQCR methodology. The costs should then be entered to appropriate time study code and/or pin code accordingly.

Examples of this methodology can be found within the DFA 55 and DFA 325.1B sections of this manual.

Q. I'm in the FoxPro system and I get an error message stating "error initializing application object", what do I do?

A. This error message is harmless because the users can move on by clicking OK. However, to clear this message, the system requires the same user who set up the program to run the application for the very

first time due to either permission issue or memory from FoxPro. So if you are the person who set it up then you have to run it for the first time only.

Q. What elements are needed for electronic time studies or time certify?

A. CFL 97/98-64 identifies the elements required for time study/time certify forms developed by counties. This would also apply to electronic time study forms developed by counties.

California Government Code section 16.5 identifies the requirements for electronic signatures.

Q. What is the process for submitting an Out of Sequence Claim?

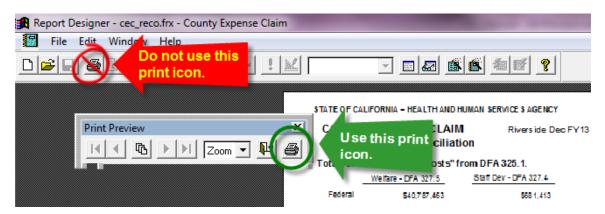
A. An Out of Sequence Claim is the process for submitting abatements that cannot be processed through the CEC. For example, negative abatements to a time period in which the adjusted claim has already been submitted must be processed by submitting an Out of Sequence Claim.

An Out of Sequence Claim requires form SOC 812 (found in CFL 02/03-12) to be completed and signed by the County Welfare Director and County Auditor-Controller. Once complete the form should be submitted to CDSS.

CFL 02/03-12 identifies provides more information on this process.

Q. I am trying to print a report and I get an error message stating "report contains a nesting error", what do I do?


A. There are two print icon buttons options within the template, if you use the print icon that is not on the bar menu, you will not get this error message.



County Expense Claim

Page, Column, and Line Descriptions

Section IV - Revenue



Revenue

Revenues are received from the State as either Cash or Advance payments. To determine the revenue type (Cash or Advance) refer to the crosswalk located in the ProCodes section of the FoxPro template.

- Cash Programs: Cash programs and reimbursements are paid after the expenditures have been claimed or audited on the CEC. These programs generally appear on the AA190 form under a heading of Misc. Adjustment and it is possible that they will be in a group that also contains advanced programs. The crosswalk will indicate which programs are advanced and which programs are cash.
- Advance Programs: CDSS advances cash to the counties for administrative and service costs for the larger programs. These advances are based on historical expenditures. The advance expenditures are located on the advance section of the AA190, and are not applicable for the adjusted claim.

CEC Payments

ADMINISTRATIVE ADVANCES

Costs of administrative programs are shared by the federal, state, and county agencies based on ratios developed from the County Expense Claim. CDSS advances cash to the counties for their administrative and services costs. Each quarter, the advance amount is determined by CDSS using historical expenditures, within the allocation amounts, if appropriate. Every month CDSS advances to each county their estimated federal and state shares of administrative and services costs. At least once each quarter, CDSS adjusts the monthly advance by the difference between a prior period advance and the actual audited costs for that period based on the audited CEC. All administrative advances and adjustments are released on the 15th of each month. The Statement of Cash Advance (AA190 Form), distributed by CDSS, displays all the program categories included in the advance itemized by month, funding source, estimate, and actual costs for the quarter. The release of the AA190 and remittance advice provides advance notification to the counties of upcoming warrants to be issued by CDSS.

- Trust Fund Requirements: The "Accounting Standards and Procedures for California Counties", page 19.3 says that "the county may deposit advances in a public assistance advance trust fund until such time as the monies are earned as revenue through the expenditure and claiming process." Division 25-220.1 (State of California Manual of Policies and Procedures Fiscal Management and Control) requires that these advances be deposited into a trust account.
- Administrative Program: The name of the program being advanced. The title of the Advance is based on the Single Funding Page Crosswalk Name.
- AA190 Form: The Statement of Cash Advance form identifies the monthly advances and the quarterly costs for each administrative program. It displays the program categories by month, funding source, the estimated advances and the actual costs for the quarter.
- Advances: Each program that meets the criteria receives one advance per month on the 15th of each month.
- Advance Criteria: The state determines which programs meet the advance criteria. The rule of thumb for advances is: Large programs with \$8,000,000 expenditures statewide per year or \$2,000,000 per quarter statewide are advanced monthly. New programs that start during the fiscal year are not advanced.

Currently Advanced Programs: Please refer to the Single Funding Page Crosswalk in the Column heading "Adv/Cash" to determine which Programs are advanced. Please note that the reimbursement portion of a program is not advanced.

CASH PROGRAM REVENUES

Cash program revenues and reimbursements are paid after the County Expense Claim is filed. Cash program revenues are generally related to the smaller programs. They are identified in detail by program and program code in the "county use only report," DFA C 434 (County Funding – Summary Detail Data by Program Code <u>Cash</u> Claim Funding ONLY). Also included with cash revenues are the DHS funds, even though they are reported on the DFA C 433 (County Funding – Summary Detail Data by Program Code <u>Advance</u> Claim Funding ONLY).

Health reimbursement funds must be received by CDSS from the designated State agency before CDSS can issue these funds to the counties. It can take anywhere from 60 – 90 days for CDSS to receive payment from another agency. CDSS will schedule payment to the counties 30 days from the receipt of funds.

AA190: The Statement of Cash Advance is the document which reports the program and the quarter in which the funds were transferred to the county. The Cash programs are identified in the Misc. Adjustment portion of the AA190.

Extraneous/Addendums

The following programs are claimed as extraneous or as addendums to the CEC but not paid through the CEC. Programs that are not funded through the CEC are reimbursed through other funding sources. The other funding sources may include but are not limited to Non-CEC claims, invoices, and State Controller invoices as shown in the examples below.

Non CEC Claims

- EBT Claimed on the "EBT Project, County Expenditure Claim". Notice of payment is a "Statement of Cash Advance – AA190".
- □ **Public Authority** Claimed on the SOC 448 "Public Authority Invoice". Counties receive only a remittance advice with payment.
- □ SAWS/CALWIN/C-IV Claimed on the SAWS/CALWIN/C-IV Project "Implementation Expenditure Claim". Notice of payment is an ADMINISTRATIVE "Statement of Cash Advance AA190".

Invoices

- □ **FC IV-E Waiver Assist.** Claimed on the CEC, DFA 430 (ends 9/03). Notice of payment is an <u>ASSISTANCE</u> "Statement of Cash Advance AA190".
- □ **Fraud Incentives** Claimed on the CEC, DFA 335 and DFA 329. Notice of payment is an <u>ASSISTANCE</u> "Statement of Cash Advance AA190".
- Performance Incentives Claimed on the CEC, DFA 335 and DFA 329.
 Notice of payment is an <u>ASSISTANCE</u> "Statement of Cash Advance AA190".

The following table summarizes how programs that are treated as extraneous or as an addendum to the CEC are claimed and paid.

| | Claime | ed by: | Paid by: | | |
|------------------------|------------|--------------|----------------|--------|--------------|
| | <u>CEC</u> | <u>Other</u> | <u>Advance</u> | Reimb. | <u>Other</u> |
| EBT | | X | | X | |
| FC IV-E Waiver Assist. | Χ | | Χ | | |
| Performance Incentives | Χ | | | Χ | |
| Fraud Incentives | Χ | | | X | |
| Public Authority | | X | | X | |
| SAWS/CALWIN/C-IV | | X | Χ | | |

Revenue Pass Thru

County welfare agencies or departments often act as a claiming conduit for other County agencies (also referred to as dependent departments). Such is the case between county welfare agencies and probation departments. These dependent departments perform activities that fall within the claiming scope of the CEC. To receive pass thru revenue, their claim is incorporated into the larger welfare agency claim. After the county receives the CEC reimbursement, the county controller, or the welfare agency, transfers the relevant portion to the dependent departments.

A Memorandum of Understanding (MOU) between the County Welfare Department and the dependent departments is necessary as the basis for claiming funds (refer to MPP, Division 10, Section 203.2). The MOU must specify the services and placement activities performed by the recipient. The MOU should also specify the procedures the department will use in developing and submitting claims to the County Welfare Department. Care needs to be taken to ensure that the MOU remains consistent with actual practice. A sample MOU, designed for easy modification by individual counties, is provided.

The welfare department and dependent departments should establish mutually satisfactory methods for the exchange of any necessary information for each party to perform its duties and functions under this MOU agreement. Information must be submitted to the county welfare department in time to be included in that department's quarterly County Expense Claim to CDSS. County Welfare Departments must report expenses by category using Program Identification Numbers (PINs) in the County Expense Claim. For that reason, claims submitted to County Welfare Departments must be in a format which allows welfare department staff to report the expenses correctly.

The welfare department and dependent departments should establish mutually satisfactory procedures for the readjustment of claims and reimbursements.

<u>Sample</u>

MEMORANDUM OF UNDERSTANDING

REGARDING

PROBATION TITLE IV-E ADMINISTRATIVE EXPENSE CLAIMS

| This agreement between the Probation D | epartment of the County of | | |
|--|---|--|--|
| State of California, referred to as the "pro | bation department", and the Welfare | | |
| Department of the County of | , State of California, referred to as the | | |
| "welfare department", establishes and/or ratifies existing relationships and | | | |
| procedures between these parties effective the date of execution. | | | |

Section 472 of the Social Security Act requires an agreement between the California Department of Social Services, as the single state agency responsible for Title IV-E foster care and adoption assistance programs, and County Welfare Departments regarding the provision of Title IV-E services. A similar agreement insuring compliance with the Title IV-E state plan is required between welfare departments and probation departments before probation departments may claim federal reimbursement for provision of Title IV-E services.

Therefore, it is agreed as follows:

I. RESPONSIBILITIES

A. PROBATION DEPARTMENT RESPONSIBILITIES

- The probation department agrees to develop and implement a
 case plan for each child who appears to be a candidate for
 foster care. This case plan will focus on the needs of the child
 and his/her family. The case plan will ensure that reasonable
 efforts are made to eliminate the need to remove the child
 from his/her home, or if the child is in foster care, to reduce the
 period of foster care.
- 2. The probation department will adhere to policy guidelines contained in DHHS ACYF Policy Announcement 87-05.
- 3. The probation department will utilize a time study method authorized in the County Welfare Department Cost Allocation Plan as promulgated by the California Department of Social Services (CDSS).
- 4. The probation department will utilize an indirect cost rate consistent with standard accounting practices.
- 5. The probation department will utilize the percentage of children eligible for federal participation in foster care

- maintenance supplied by the welfare department in the construction of each quarter's claim.
- The probation department will submit a statement of Title IV-E
 administrative expenses eligible for federal reimbursement to
 the welfare department no later than the eighth work day
 following the end of each quarter. The statement will identify
 expenses by Program Identification Numbers provided by the
 CDSS.
- 7. The probation department will maintain records to support all requests for reimbursement for the period required by federal regulations.
- 8. The probation department agrees to comply with the Civil Rights Act of 1964 as amended, Executive Order 11246 and Regulations issued by the United States Department of Labor contained in 41 Code of Federal Regulations Part 60. In addition, the probation department agrees to comply with the Rehabilitation Act of 1973 and Regulations issued pursuant thereto contained in 45 Code of Federal Regulations Part 84 entitled "Nondiscrimination on the basis of handicap for programs and activities receiving or benefiting from federal financial participation".

B. WELFARE DEPARTMENT RESPONSIBILITES

- The welfare department agrees to provide the probation department with the percentage of children who are eligible for federal financial participation in foster care maintenance costs each quarter.
- 2. The welfare department agrees to accept claims for federal reimbursement of Title IV-E administrative costs from the probation department.
- The welfare department will remit to the probation department any revenue received as federal reimbursement for Title IV-E administrative cost claims submitted by the probation department.

C. MUTUAL RESPONSIBILITIES

 The probation department and welfare department will establish mutually satisfactory methods for the exchange of any necessary information so that each party may perform its duties and functions under this agreement. They will mutually establish appropriate procedures to insure that all information is safeguarded from improper disclosure in accordance with applicable state and federal laws and regulations. 2. The probation department and welfare department will establish mutually satisfactory procedures for the readjustment of claims and reimbursements in the event that expenditures claimed do not qualify for federal funds.

II. GENERAL TERMS

A. PERIOD OF OPERATION AND TERMINATION

This agreement shall take effect immediately upon signing by both parties to the agreement and shall remain in effect until terminated. Each party shall have the right to terminate this agreement upon ninety days prior to written notice to the other party.

B. ALTERATION OF TERMS

It is mutually agreed that this may be modified or amended upon the written mutual consent of the parties hereto.

| Executed this day of | | |
|-------------------------|-------------------------|--|
| Signature block for | Signature block for | |
| Chief Probation Officer | County Welfare Director | |

Single Funding Page Crosswalk

The Crosswalk is a reference guide to funding sources for programs reimbursed through the CEC. It is a cross-reference for the DFA 327.4 and DFA 327.5. It is also used as a reference for the DFA C 430. The Catalog of Federal Domestic Assistance (CFDA) is used as a reference for programs funded by the federal government. The Crosswalk identifies whether a program is paid on a cash advance or a cash payment method.

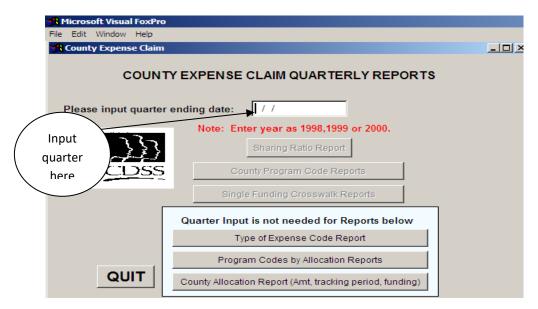
The Crosswalk is quarter specific. When reviewing the crosswalk; be sure to input the appropriate quarter when entering the ProCodes icon. For example, to review the June 07 crosswalk, 06/30/2007 must be entered into the date field upon entering the ProCodes icon.

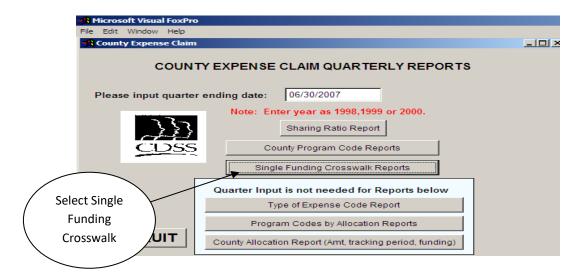
□ The CFDA is referenced for the Single Audit.

FINDING THE CROSSWALK

Follow these steps to access the crosswalk:

- 1) Locate and enter the ProCodes icon
- 2) Press the "Click Here to Start" button
- 3) Enter the quarter ending date
- 4) Press the "Single Funding Crosswalk Reports" button
- 5) Press the "Single Funding Crosswalk (All Qtrs)" button or the "Single Funding Crosswalk (by Appropriate # & Allocation #)" button





There are two reports: Single Funding Crosswalk (all Qtrs.) and Single Funding Crosswalk (by Appropriate # Order & Allocation #'s).

Using the Crosswalk

The Single Funding Crosswalk (all Qtrs.) lists all program codes from the CEC, grouped by the single funding program name and description in alphabetical order. This makes it easy to find a specific single funding program and all related programs. Reference to the Crosswalk from the DFA 327.4, DFA 327.5 or DFA C 430 can determine if the funding for a particular program is paid with an advance schedule or with a cash claim method of payment.

The Single Funding Crosswalk (by Appropriate # Order & Allocation #'s) lists the programs by the Appropriation Item number. The Appropriation Item number is the line item in the Governor's Budget from which the program is paid. As not all programs are state funded, those programs without an Appropriation Item number are listed first. Programs are listed under their Appropriation Item number by the single funding program name and description in alphabetical order.

When the AA 190 - Statement of Cash Advance and AA 215 - Remittance Advice is received it can be matched to the final audited hard copy Crosswalk to determine additional information about that program (i.e. program code, appropriation item, payment method, etc.).

Single Funding Page Crosswalk

The Single Funding Page Crosswalk is available to all users of the County Expense Claim and is also available, by quarter, through the ProCodes icon. The purpose of this report is to display the funding source by which each program code is reimbursed.

- Single Funding Page Program Name/Descriptions: Displays the State assigned naming convention. The title is used by CDSS when payment is made.
- Program Name: Displays the program code name.
- □ **Prog. Codes from page 4A-4E 5A-5E:** These two columns display the program code number and indicates the code on the Staff Development funding pages (4A-4E) and/or on the Welfare funding pages (5A-5E).
- PCAs (Federal/State/Reimbursement Code): Displays Program Cost
 Accounts that are used by CDSS for payment and tracking purposes.
- Appropriation Item: Displays the line item in the Governor's Budget from which the program is paid.
- □ **Federal Grt/Cat:** Displays the title of the federal funding source.
- CFDA#: Displays the Catalog of Federal Domestic Assistance Number. This number is used by the County Agency to identify the federal grant number for reports that are submitted to the Federal Government.
- □ **TANF Fig:** Displays if the program is State TANF MOE eligible.
- Adv/Cash: Displays a program code paid in an advance schedule or paid with the cash claim.

| Single Funding Page Crosswalk | ige Crosswalk | 06/30/2004 | QUARTER | | | DATE | E: 08/04/2004 | |
|--------------------------------|--------------------------------|--------------------------|--------------|----------|---|---|-----------------|---------|
| Single Funding Page Program | | Prog. Codes from page | PCAs | | Reimbursement | Appropriation | | Adv |
| Name/Descriptions | Program Name | 4A-4E 5A-5E | Federal | State | Code | ltem | CFDA# | Cash |
| ADOPT OPT PROJ | Adoptions Opport Demo Proj | n/a 001 | 22411 | n/a | | 151-25-25-020 | 93652 062 | Adv |
| | SUO-Adopt Opport Demo Proj | n/a 002 | 22411 | n/a | | 151-25-25-020 | 93652 062 | Adv |
| ADOPTIONS ELIG | Adopt Asst IVE | n/a 230 | 21606 | 11606 | | 141-16-80 | 93659 012 | 22 |
| | Adopt Asst IVE | 230 n/a | 21606 | 11606 | | 141-16-80 | 93659 012 | 99 |
| ADOPTIONS SS | Specialized Trng For Adopt Prn | n/a 005 | 22402 | 12402 | | 151-25-25-020 | 93659 012 | Adv |
| | STAP Respite Care | 900 900 | n/a | 12402 | | 151-25-25-020 | | Adv |
| | SUO-Specialized Trng For Adopt | 050 050 | 22402 | 12402 | | 151-25-25-020 | | Adv |
| | Adoptions Case Mgmt | n/a 117 | 22402 | 12402 | | 151-25-25-020 | 93659 012 | Adv |
| | Independent Adopt./Non Fed | 118 118 | n/a | 12402 | | 151-25-25-020 | | Adv |
| | Nonrec Adpt Exp Reimb | n/a 121 | 22402 | 12402 | | 151-25-25-020 | 93659 012 | Adv |
| | Adoptions-Fed Direct Cost | n/a 123 | 22402 | 12402 | | 151-25-25-020 | 93659 012 | Adv |
| | Adoptions Training | 125 125 | 22402 | 12402 | | 151-25-25-020 | 93659 012 | Adv |
| | SUO-Adoptions (118/123) | 191 191 | n/a | 12402 | | 151-25-25-020 | | Adv |
| | SUO-County Council (567/568) | 512 512 | n/a | 12402 | | 151-25-25-020 | | Adv |
| | Adopt Indepen-CO CO | n/a 567 | n/a | 12402 | | 151-25-25-020 | | Adv |
| | Adopt-CO CO Costs/Fed | n/a 568 | 22402 | 12402 | | 151-25-25-020 | 93659 012 | Adv |
| | Specialized Trng For Adopt Prn | 005 n/a | 22402 | 12402 | | 151-25-25-020 | 93659 012 | Adv |
| | Adoptions Case Mgmt | 117 n/a | 22402 | 12402 | | 151-25-25-020 | 93659 012 | Adv |
| APS/CSBG | CSBG-Skill Prof. Med. Pers. | 113 113 | n/a | 12674 | 12676 | 151-25-35-050 | | Adv^ |
| | CSBG-Health Related | 114 114 | n/a | 12674 | 12676 | 151-25-35-050 | | Adv^ |
| | CSBG | 115 115 | n/a | 12674 | | 151-25-35-050 | | Adv^ |
| | SSI-SSP/OHC | 135 135 | n/a | 12674 | | 151-25-35-050 | | Adv^ |
| | State Use Only-CSBG 115 | 163 163 | n/a | 12674 | | 151-25-35-050 | | Adv |
| | APS-Emergency | 569 569 | n/a | 12674 | | 151-25-35-050 | | Adv |
| | APS-Case Management | 570 570 | n/a | 12674 | | 151-25-35-050 | | Adv |
| | APS-SPMP-Response | 571 571 | n/a | 12674 | 12676 | 151-25-35-050 | | Adv |
| | APS-SPMP-Case | 572 572 | n/a | 12674 | 12676 | 151-25-35-050 | | Adv |
| | APS-HR-Emergency | 573 573 | n/a | 12674 | 12676 | 151-25-35-050 | | Adv |
| | APS-HR-Case Management | 574 574 | n/a | 12674 | 12676 | 151-25-35-050 | | Adv |
| | SUO.APS/CSBG/MOE | 589 589 | n/a | 12674 | | 151-25-35-050 | | Adv^ |
| | SUO-CSBG/APS County Share | 597 597 | n/a | 12674 | | 151-25-35-050 | | Adv^ |
| | SUO-NMOHC | 656 656 | п/а | 12674 | | 151-25-35-050 | | Adv^ |
| CALWORK MH&SUB ABUSE | CalWORKS-Mental Hith Svcs | n/a 625 | п/а | 11008 | | 101-16-30-025 | | Adv |
| | CALWORKS-Sub Abuse Treatment | n/a 628 | n/a | 11008 | | 101-16-30-025 | | Adv |
| | SUO-Calworks SA/MH Treatment | 632 632 | n/a | 11008 | | 101-16-30-025 | | Adv |
| CALWORKS SINGLE | State Only Cal-Learn Elig | 026 028 | n/a | 11001 | | 101-16-30-025 | | Adv^ |
| Page 1 | | Footnote: Adv | = EXCLUDES R | EIMBURSI | Footnote: Adv^ = EXCLUDES REIMBURSEMENT PORTION | * Changes Effective with 06/30/2004 Quarter | with 06/30/2004 | Quarter |

CEC Payment and Audit Frequently Asked Questions (FAQs)

Address Changes

- Q. How can I change the Attention Line on my labels (For either Admin Claims, AA190's, Remittance Advises, or DFA C430)?
 - A. Send a letter signed by your Director with the updated information to CDSS, Financial Services Bureau, 744 P Street MS 9-5-01, Sacramento, CA; 95814.

Advance

Q. How is the Quarterly Advance amount determined?

A. Each quarter, the advance amount is determined by CDSS using historical expenditures, within the allocation amounts, if appropriate. Every month CDSS advances to each county their estimated federal and state shares of administrative and services costs. At least once each quarter, CDSS adjusts the monthly advance by the difference between a prior period advance and the actual audited costs for that period based on the audited CEC.

Q. Why did my Advance amount change?

A. Usually, the advance amount is the same for each of the 3 months in a quarter. Changes occur between quarters based on your county's historical expenditure trend, as well as the statewide expenditure trends. During unusual circumstances, a change can occur during a quarter in a specific month. This is usually attributed to a revised Allocation or lack of funds available when a Budget Revision is being processed.

Claim Letter

- Q. I don't understand an audit finding in my Audited Claim Letter.
 - A. Since these are County specific, please send your question to <u>fiscal.systems@dss.ca.gov</u>.

Copies

Q. Can you please send a copy of the AA190 or RA?

A. Please check with your county's contact person. Every Friday prior to the schedule pay date (Warrant Release Date), the green copy of the RA for the County Auditor, and the pink copy of the RA for the County Welfare Director are sent along with the AA190 to each county's contact person. Please call your county contact and/or County Auditor for a copy of either the AA190 or

RA. If you are still unable to locate either the AA190 or the RA, please have your county contact send a request to fiscal.systems@dss.ca.gov.

General Fiscal Policy Questions

Any general Fiscal Policy questions should be sent to fiscal.systems@dss.ca.gov.

Offsets

- Q. Why can't offsets be done against the Original Advance (in the same Program or Schedule)?
 - A. Occasionally, a county is over-advanced, and we must recoup monies from another Schedule or Program in accordance with the Federal Cash Management Act.
- Q. Why haven't all my positive offset amounts been paid?
 - A. Usually, this is attributed to the timing of our payments. At any given time, a county will have an outstanding advance amount for the current period, as well as a positive offset amount for the actual audited claim. When these two amounts exceed your allocated amount for the particular program, we are unable to pay the positive offset amount until we receive the current period actual audited claim amounts. Also, during unusual circumstances, this could be attributed to a revised Allocation or lack of funds available when a Budget Revision is being processed.

Outstanding Payments

- Q. Where shall inquiries, requests for research and reconciliations of outstanding payments, or discrepancies in payment be directed to?
 - A. All requests for Research and Reconciliations should be sent via email to fiscal.systems@dss.ca.gov. Any inquiries should be made within 9 months of the Audited Claim. Provide a detailed spreadsheet using the Single Funding Crosswalk, Final DFA C430 (hard copy), and AA190's to identify your questions. You should include all research you have already done at the county level and identify the discrepancies that still exist after your research.

Payments / Reimbursements

- Q. Why does Reimbursement payment show in the State column of the AA190?
 - A. When CDSS makes payment to the counties for another State Agency, it is treated as a state fund.

Q. When will the Reimbursement portion of my claim be paid?

A. For items that are reimbursed through DHS, or other state agencies, CDSS must first receive the federal funds from the designated state agency (DHS). CDSS accounting has to invoice the Agency designated to receive the Grant (DHS, EDD, Etc.). It can take up to 60-90 days to receive payment from another agency. CDSS will schedule payment within 30 days from the receipt of the funds.

Q. My payment does not match our DFA C430 in the Audited FoxPro template.

A. The official DFA C430 is the hard-copy version marked "final audit" which is mailed to your county. Please ensure you are using the Final Audited (Mailed) version of the DFA C430 to compare to your payment information. If changes are made to the Crosswalk between the time the template is sent to the Counties, and the time payment is made to the Counties, the changes will not be updated in the FoxPro version of the DFA C430.

Q. When will I receive my payment for Close-out?

A. Close-out is done in multiple "Rounds". After all "Rounds" are completed, the Audited Claim Letter and payment will be made.

Q. I haven't received a payment or offset for a particular quarter. How long should I wait before questioning the payment of these funds?

A. Normally, payment should be made within 60 days of receiving the Audited Claim Letter, unless it is a reimbursement item. Reimbursement items may take up to 9 months to pay since the funds are coming from another state agency. Any outstanding payments should be indicated on your AA190. In addition, the AA190 will sometimes include a footnote describing why the payment cannot be made (i.e., over an allocation, or a Budget Revision is in process, etc.).

Q. The County Treasurer wants to know the Banking Schedule amount the day before the Warrant Release Date (WRD).

A. For counties who participate in the Banking Schedule program, the original white RA is mailed directly to the Treasurer's office five days prior to the WRD. For Non-Banking Schedules, the original white RA is mailed with the warrant on the date the schedule is released. The green copy of the RA for the County Auditor and the pink copy of the RA for the County Welfare Director are sent along with the AA190 to each county's contact on the Friday prior to the WRD. Please call your county contact and/or County Auditor for the payment amount.

Q. I don't recognize the amount or entry on my Deposit slip from the Bank.

A. All CEC payments are made on the 15th of the month. Please contact the Bank directly, and work with your County Treasurer to identify the amounts prior to contacting CDSS.

Performance Incentives

Q. Where is my Performance Incentive Payment?

A. Please contact the County Assistance Payment Unit at assistance.claim@dss.ca.gov.

Reconciliations

Q. Why haven't I received my annual TANF-Probation Reconciliation Report?

A. In prior years, CDSS was providing you a payment reconciliation report for the TANF-Probation program. Due to recent staffing reductions, CDSS will no longer provide you such reconciliations.

Status Report/Shift Report from the Audited CEC

Q. What does an Allocation with a negative balance mean in my Status Report?

A. Either you have exceeded your allocation amount or you have charged costs to an allocation that has not been allotted funds.

Warrant Release Date (WRD)

Q. What is the warrant release date for CEC payments?

A. The warrant release date (WRD) for all CEC payments is the 15th of the month.

What are CEC Revenues?

CEC Revenues are basically the CDSS approved federal and state share of expenses on the County Expense Claim.

The federal and state share of expenses paid to the counties come in two forms of payment:

- □ **Advances** paid on the 15th of each month.
- □ **Reimbursements** paid on the 4th or the 5th month following the CEC quarter.

Examples of the monthly advances issued by the State for Fiscal Year 03/04 include the following:

| CalWORKs Single | (B) |
|--|------|
| CWS IVE, NON CWS ALLOC, CWS IVB, CWS TANF, ILP, PSSF | (NB) |
| IHSS, CAPIT, APS/CSBG | (NB) |
| TANF Probation, CYA, PROB IVE GHMV (PT) | (NB) |
| Foster Care, CFET, CFET Enhanced FED, CalFresh | (NB) |
| Adoptions, Licensing | (NB) |
| CalWORKs MH & Sub Abuse, WTW Match | (NB) |

Source - CFL No. 03/04-033

To find current advanced programs, refer to the current quarter crosswalk or most recent remittance advice, DFA C430, and DFA C431.

These advances and reimbursements are remitted by the State to the counties by either depositing the funds directly into the designated county bank (B) or by mailing the funds to the county (NB).

The following documents accompany advances and reimbursements:

- □ Remittance Advice (Form AA215 D)
- □ Statement of Cash Advance (Form AA190)

| CALIFORNIA DEPARTMENT OF SOCIAL SERVICES | FEDERAL STATE |
|---|--|
| 744 P STREET, SACRAMENTO, CALIFORNIA 95814 (916) 657-3390 | ADMINISTRATIVE ADVANCE BANKING SCH NO WARRANT ENCLOSED |
| REMITTANCE ADVICE | |
| 0201264 MONTH OF MAR 2010 SCHEDULE NO. 03/15/201 | CALWORKS CEC PRGS |
| The enclosed warrants cover advances for the indicated purposes, as authorized by the Welfare and Institutions Code. A copy of this form has been transmitted to the County Auditor as required by 26903 Government Code. | Call-EARN BONUS |
| OFFICE COPY | |
| | |
| _ | Total Amount of Warrant |
| AA 215 D (5/01) | |

CONTACTS:

COUNTY ADMINISTRATIVE PAYMENT UNIT
AA190 INQUIRIES: Pat Cox @ (916) 654-0740
PAYMENT PROBLEMS: Ruth Chan @ (916) 654-16

ADVANCE MONTH: COUNTY: JUNE 2004 CONTROL JUNE 15, 2004

PAYMENT PROBLEMS : Ruth Chan @ (916) 654-1669 CLAIM LETTER INQUIRIES : Jesse Ward @ (916) 654-0980 Warrant Release Date:

ADMINISTRATIVE PROGRAM **FEDERAL FUNDS** STATE FUNDS TOTAL CalWORKs SINGLE (CFDA #93.558) 100% ADVANCE JUN-04 MO 80,000,000.00 17,000,000.00 97,000,000.00 0.00 0.00 0.00 **Total Advances** 80,000,000.00 17,000,000.00 97,000,000.00 ADJUSTMENT FOR PRIOR PERIOD: **Actual Expenditures** 0.00 0.00 0.00 Less: Advance 0.00 0.00 0.00 Net Adjustment 0.00 0.00 0.00 Net Adjustment Deferred - Recoupment 0.00 0.00 0.00 Net Adjustment Deferred - Payment 0,00 0.00 0.00 **Total Prior Period Adjustment** 0.00 0.00 MISC. ADJUSTMENT CalWORKs SERVICES Jun-03 Qtr (5,300.00) 0.00 (5,300.00)CalWORKs CHILD CARE Jun 03-A1 37,365.00 1,954.00 39,319.00 CalLEARN SVCS/ADM CalWORKs ADM Jun 03-A1 1,022,948.00 1,180.00 1,024,128.00 (1,589,985.00) 4,645,016.00 Jun 03-A1 (87,933.00) (1,677,918.00) Jun 03-A1 CalWORKs SERVICES 57,502.00 4,702,518.00 CalWORKs EVALUATION Jun 03-A1 (6,084.00) 0.00 (6,084.00) CalWORKs CC HEALTH & SAFTEY Jun 03-A1 (703.00) 0.00 (703.00) TANF Timed Out - CC Jun 03-A1 0.00 2,690.00 2,690.00 TANF Timed Out - Svc Jun 03-A1 0.00 36,312.00 36,312.00 0.00 0.00 0.00 0.00 0.00 0.00 0.00 0.00 0.00 0.00 0.00 0.00 0.00 0.00 0.00 0.00 0.00 0,00 0.00 4,103,257.00 11,705.00 4,114,962.00 **Total Miscellaneous Adjustment** TOTAL CalWORKS SINGLE 84,103,257.00 17,011,705.00 101,114,962.00 SCH 020134A COMMENTS:

| AS SHOWN ON REMITTANCE ADVICES | | | |
|--------------------------------|---------------|---------------|----------------|
| CalWORKs SINGLE | 84,103,257.00 | 17,011,705.00 | 101,114,962.00 |
| TOTAL REMITTANCE | 84,103,257.00 | 17,011,705.00 | 101,114,962.00 |
| SCH 020134A | · · | | |

STATEMENT OF CASH ADVANCE - AA190 STATE OF CALIFORNIA

HEALTH AND HUMAN SERVICES AGENCY - DEPARTMENT OF SOCIAL SERVICES

CONTACTS: **COUNTY ADMINISTRATIVE PAYMENT UNIT** 1) PAYMENT PROBLEMS, AA190, AND CLAIM LETTER INQUIRES 19) ADVANCE MONTH: MAR 2010 SHOULD BE ADDRESSED VIA fsycass@dss.ca.gov COUNTY: Control FEDERAL REPORTING SECTION MAR 15 ,2010 Warrant Release Date: 20) 2) FNS209 AND FEDERAL CATALOG INQUIRIES: cheley.swart@dss.ca.gov 18) STATE FUNDS FEDERAL FUNDS 3) ADMINISTRATIVE PROGRAM TOTAL **CALWORKS CEC PROGRAMS (CFDA #93.558)** MAR 10 MO 116,831,000.00 100% ADVANCE 25,047,000.00 141,878,000.00 116,831,000.00 25,047,000.00 141,878,000.00 **Total Advances** ADJUSTMENT FOR PRIOR PERIOD: Actual Expenditures 5) 0.00 0.00 0.00 6) Less: Advance 0.00 0.00 0.00 Net Adjustment 0.00 7) 0.00 0.00 Net Adjustment Deferred - Recoupment 0.00 8) 0.00 0.00 Net Adjustment Deferred - Payment 0.00 0.00 0.00 **Total Prior Period Adjustment** 0.00 0.00 0.00 11) MISC. ADJUSTMENT: CALWORKS CEC PGMS ADJ 237,269.00 203,268.00 03/09 A1 (34,001.00) SB 1569 NONCITIZEN 03/09 A1 0.00 68.00 68.00 237,269.00 **Total Miscellaneous Adjustment** (33,933.00) 203,336.00 TOTAL CALWORKS CEC PROGRAMS 117,068,269.00 25,013,067.00 142,081,336.00 SCH 020126H COMMENTS:

| ADMINISTRATIVE PROGRAM | FEDERAL FUNDS | STATE FUNDS | TOTAL |
|---|----------------|---------------|--------------|
| CalLEARN BONUS | | | |
| | 0.00 | 0.00 | 0.0 |
| <u>-</u> | 0.00 | 0.00 | 0.0 |
| Total Advances | 0.00 | 0.00 | 0.0 |
| ADJUSTMENT FOR PRIOR PERIOD: | | | |
| Actual Expenditures | 0.00 | 0.00 | 0.0 |
| Less: Advance | 0.00 | 0.00 | 0.0 |
| Net Adjustment | 0.00 | 0.00 | 0.0 |
| Net Adjustment Deferred - Recoupment | 0.00 | 0.00 | 0.0 |
| Net Adjustment Deferred - Payment | 0.00 | 0.00 | 0.0 |
| Total Prior Period Adjustment | 0.00 | 0.00 | 0.0 |
| MISC. ADJUSTMENT: | | | |
| | 0.00 | 0.00 | 0.0 |
| | 0.00 | 0.00 | 0. |
| _ | | | |
| Total Miscellaneous Adjustment | 0.00 | 0.00 | 0.0 |
| TOTAL CAILEARN BONUS | 0.00 | 0.00 | 0. |
| SCH 020126H | | | |
| COMMENTS: | | | |
| SHOWN ON REMITTANCE ADVICES AS CALWORKS CEC PRM FED & ST: | | | |
| CALWORKS CEC PROGRAMS | 117,068,269.00 | 25,013,067.00 | 142,081,336. |
| | 0.00 | 0.00 | 0. |
| TOTAL REMITTANCE | 117,068,269.00 | 25,013,067.00 | 142,081,336. |
| SCH 020126H | | | |

DICTIONARY OF HEADINGS ON THE AA190 FOR CEC PAYMENTS

- Payment Problems, AA190, and Claim Inquiries: This line provides the contact for county inquires on the AA190 and the County Expense Claim Letter. The County Expense Claim Letter is provided after CDSS has completed a claim audit and identifies audit findings or changes to the claim.
- 2) FNS209 and Federal Catalog Inquiries: This line provides the contact for county inquires on Federal Catalog numbers.
- 3) Administrative Program: The AA190 was created by the County Admin. Payment Unit.
- 4) Adjustment for Prior Period: This adjustment is calculated as follows: Actual Audited expenditures as provided by the County on their prior period claim minus the total of all advances provided for that period. Note that Administrative Programs are claimed quarterly, so the adjustment for advances will include all 3 advances provided for the three months that make up the prior period quarter.
- 5) Actual Expenditures: After audit expenditures from the County Expense Claim (CEC).
- 6) Less Advance: This is the amount advanced to counties for the expenditures on the line above. The prior period advance is quarterly for the County Admin. Payment Unit.
- 7) **Net Adjustment:** This amount is the actual audited expenditures minus the advance for that period. The amount reflects the total adjustment the county is entitled to.
- 8) **Net Adjustment Deferred Recoupment:** Recoupment of an Advance amount that is deferred in this schedule and will be recouped at a later date in another schedule (example: need to recoup an advance but the schedule has insufficient expenditures to cover the recoupment).
- 9) **Net Adjustment Deferred Payment:** Payment amount to be deferred and paid at a later date in another schedule (example: Payment of expenditures deferred due to a pending budget revision).
- 10) Total Prior Period Adjustment: This amount is the actual audited expenditures minus the advance and any deferred amounts. This amount is the amount actually paid in this schedule.
- 11) **Misc. Adjustment:** Miscellaneous adjustments include claim payment adjustments for periods other than the immediately prior period, and additional payments or charges to counties for items such as SFIS, FNS 209, etc.
- 12) Sch No: This is the payment schedule number used for reference by both CDSS and the State Controller's Office.
- 13) **Comments:** The State uses this section to provide important information that counties may need to reconcile their books or general information to help counties identify any changes in the way programs are being paid.
- 14) **"Shown on Remittance Advices":** Presents the summary information that appears on the associated remittance advice (copies of the Remittance Advice are sent to the County Welfare Director and Treasurer's Office to notify them of a forthcoming payment).
- 15) **Total Remittance:** The total remittance amount is the total of all Federal and State funds paid in all programs in this individual schedule. This amount will match the amount on the Remittance Advice that is sent to the County Treasurer when the payment is made.
- 16) CFDA (formerly Fed Cat): The Catalog of Federal Domestic Assistance number associated with federal funds. This number is used by the State and Counties to report federal expenditures on their annual single audit reports, information on CFDA numbers and associated federal programs can be obtained from www.cfda.gov.
- 17) **Federal Funds:** Funds identified as federal when disbursed by CDSS to counties. Note that some funds originally coming from the federal government may be treated as State funds by CDSS if they have already passed through another State agency (such as the State departments of Health or Education).
- 18) **State Funds:** Funds identified as State when disbursed by CDSS to Counties. Note that this may include funds that are federal in origin, but which are passed through other (such as State Department of Health Services and State Department of Education)
- 19) Advance Month: The Administrative Programs are claimed quarterly. All advances for Administrative Programs are paid on the 15th of the month.
- 20) Warrant Release Date: Date funds were disbursed to counties.

What is a Zero Balance AA190?

An AA190 with a zero balance is an AA190 in which the overall adjustments equal the advances. The adjustments may be spread out through various programs and AA190's. They may include an entry on a "Net Adjustment Deferred - Recoupment" line in order to achieve a zero balance. The "Net Adjustment Deferred - Recoupment" line would be collected on a subsequent AA190.

A zero balance AA190 has no revenues associated with it, therefore an AA215 is not issued. Although there are no revenues, it is an important document for balancing your County's revenues against the State's system.

If an individual county needs further information on a specific zero balance AA190, please contact:

fiscal.systems@dss.ca.gov

CONTACTS:
COUNTY ADMINISTRATIVE PAYMENT UNIT
PAYMENT PROBLEMS, AA190 AND CLAIM LETTER INQUIRIES
SHOULD BE ADDRESSED VIA: figcal.system@des.ca.gov
FEDERAL REPORTING SECTION
FNS209 AND FEDERAL CATALOG INQUIRIES: cheley.swart@dss.ca.gov
ADMINISTRATIVE PROGRAM
ISAWS Migration INVOICES
100% Adv Migration D & I ADVANCE MONTH: COUNTY: Warrant Release Date: March 2011 San Luis Obispo County February 28, 2011 FEDERAL STATE TOTAL 0.00 0.00 Total Advances 0.00 0.00 0.00 ADJUSTMENT FOR PRIOR PERIOD: 0.00 0.00 0.00 0.00 0.00 0.00 0.00 0.00Net Adjustment Net Adjustment Deferred - Recoupment Net Adjustment Deferred - Payment Total Prior Period Adjustment MISC. ADJUSTMENT 0.00 0.00 0.00 0.00 0.00 0.00 0.00 0.00 0.00 0.00 0.00 Total Miscellaneous Adjustment TOTAL ISAWS Migration Invoices 0.00 ARRA-C4YOURSELF 0.00 0.00 0.00 0.00 Total Advances 0.00 ADJUSTMENT FOR PRIOR PERIOD: Actual Expenditures Less: Advance Advance Advance 0.00 0.00 0.00 0.00 Advance
Nel Adjustment
Net Adjustment Deferred - Recoupment
Net Adjustment Deferred - Payment
Total Prior Period Adjustment 0.00 0.00 0.00 0.00 MISC. ADJUSTMENT 0.00 0.00 0.00 0.00 0.00 0,00 Total Miscellaneous Adjustment TOTAL ARRA-C4YOURSELF SCH NO 020156J 0.00 0.00 0.00 AS SHOWN ON REMITTANCE ADVICES 0.00 0.00 00.0 0.00 0.00 0.00 0.00 0.00 0.00 0.00 CMIPS II TOTAL REMITTANCE 0.00 0.00

As a result of State Controller's Office policy, CDSS has implemented a temporary process change. Instead of issuing one claim schedule with one warrant for all funds impacting these programs, CDSS will issue two claim schedules. One claim schedule will issue the Federal funds in one warrant. The second claim schedule will issue another warrant for all other State funds. The two claim schedules are identified below:

- Schedule #: 020156J Federal Funds
- Schedule #: 020155J ~ All other Funds

0.00

0.00

Mail Date: 02/18/11

| CONTACTS: COUNTY ADMINISTRATIVE PAYMENT UN PAYMENT PROBLEMS, AA190 AND CLAIM SHOULD BE ADDRESSED VIA: [Iscal.syste FEDERAL REPORTING SECTION | LETTER INQUIRIES | | ADVANCE MONTH: COUNTY: Warrant Release Date: | March 2011 San Luis Obispo County February 28, 2011 |
|--|------------------------------|--------------|--|---|
| FNS209 AND FEDERAL CATALOG INQUIR ADMINISTRATIVE PROGRAM | IES: cheley.swart@dss.ca.gov | FEDERAL | STATE | TOTAL |
| CALWIN INVOICES | | 63,156.00 | 0.00 | 63,156.00 |
| 100% Advance | Mar-11 MO | 0.00 | 0.00 | 0.00 |
| Total Advances | | 63,156.00 | 0.00 | 63,156.00 |
| ADJUSTMENT FOR PRIOR PERIOD: | | | | - 1 |
| Actual Expenditures | Dec-10 MO | 29.145.00 | 0.00 | 29,145.00 |
| Less: Advance | Dec-10 MO | (56,994.00) | 0.00 | (56,994.00) |
| Lees. Advance | Nov-10 MO | 3,130.00 | 0.00 | 3,130.00 |
| Net Adjustment | | (24,719,00) | | (24,719.00) |
| Net Adjustment Deferred - Recoupment | | 0.00 | 0.00 | 0.00 |
| Net Adjustment Deferred - Payment | | 0.00 | 0.00 | 0.00 |
| Total Prior Period Adjustment | | (24,719.00) | 0.00 | (24,719.00) |
| MISC. ADJUSTMENT | | | | 0.00 |
| | | 0.00 | 0.00 | 0.00 |
| | | 0.00 | 0.00 | 0.00 |
| | | 0.00 | 0.00 | 0.00 |
| | | 0.00 0.00 | | 0.00 |
| | | 0.00 | | 0.00 |
| | Nov-10 MO | (38,437.00 | | (38,437.00) |
| Catwin ADJ Total Miscellaneous Adjustment | N8V-10 MD | (38,437.00 | | (38,437.00) |
| TOTAL Calwin Invoices | | 0.00 | 0.00 | 0.00 |
| | | | | |
| C-IV INVOICES 100% Advance | | | | |
| 100% Advance | | 0.00 | 0.00 | 0.00 |
| | | 0.00 | | 0.00 |
| Total Advances | | 0.00 | | 0.00 |
| ADJUSTMENT FOR PRIOR PERIOD: | | | | |
| Actual Expenditures | | 0.00 | 0.00 | 0.00 |
| Less: Advance | | 0.00 | 0.00 | 0.00 |
| Loss. Advanto | | 0.00 | | 0.00 |
| NET Adjustment | | 0.00 | | 0.00 |
| Net Adjustment Deferred - Recoupment | | 0.00 | | 0.00 |
| Net Adjustment Deferred - Payment Total Prior Period Adjustment | | 0.00 | | |
| MISC. ADJUSTMENT | | | | |
| WISC. ADJUSTINENT | | | | 0.00 |
| Total Miscellaneous Adjustment | - | 0.00 | | |
| | | 0.00 | | 0.00 |
| TOTAL C-IV INVOICES | | 0.00 | , 0.00 | 0.00 |
| SCH NO 020156J | | | | |

COMMENTS:

As a result of State Controller's Office policy, CDSS has implemented a temporary process change. Instead of Issuing one claim schedule with one warrant for all funds impacting these programs, CDSS will issue two claim schedules. One claim schedule will issue the Federal funds in one warrant. The second claim schedule will issue another warrant for all other State funds. The two claim schedules are identified below:

Schedule #: 020156J – Federal Funds
Schedule #: 020155J – All other Funds

| FNS209 AND FEDERAL CATALOG INQUIRIES: cheley.swart@dss.cn.gov ADMINISTRATIVE PROGRAM LEADER INVOICES MISC. ADJUSTMENT Total Miscellaneous Adjustment TOTAL LEADER Invoices MISC. ADJUSTMENT Total Miscellaneous Adjustment Total Miscellaneous Adjustment | 0.00 0.00 0.00 0.00 0.00 0.00 | 0.00 0.00 0.00 0.00 | 0.00 0.00 0.00 |
|--|--|---|----------------------|
| Total Miscellaneous Adjustment TOTAL LEADER Invoices C-IV IVR, WCDS IVR, WCDS SA INVOICES MISC. ADJUSTMENT | 0.00 0.00 0.00 0.00 | 0.00 0.00 0.00 | 0.00 |
| Total Miscellaneous Adjustment TOTAL LEADER Invoices C-IV IVR, WCDS IVR, WCDS SA INVOICES MISC. ADJUSTMENT | 0.00 0.00 0.00 0.00 | 0.00 0.00 0.00 | 0.00 |
| TOTAL LEADER Invoices G-IV IVR, WCDS IVR, WCDS SA INVOICES MISC. ADJUSTMENT | 0.00 0.00 0.00 0.00 | 0.00 0.00 0.00 | 0.00 |
| TOTAL LEADER Invoices G-IV IVR, WCDS IVR, WCDS SA INVOICES MISC. ADJUSTMENT | 0.00 0.00 0.00 | 0.00 | |
| TOTAL LEADER Invoices G-IV IVR, WCDS IVR, WCDS SA INVOICES MISC. ADJUSTMENT | 0.00 | 0.00 | |
| TOTAL LEADER Invoices C-IV IVR, WCDS IVR, WCDS SA INVOICES MISC. ADJUSTMENT | 0.00 | | 0.00 |
| TOTAL LEADER Invoices G-IV IVR, WCDS IVR, WCDS SA INVOICES MISC. ADJUSTMENT | | 0.00 | 0.00 |
| G-IV IVR, WGDS IVR, WGDS SA INVOICES MISC. ADJUSTMENT | | 0.00 | 0.00 |
| MISC. ADJUSTMENT | 0.00 | 0.00 | 0.00 |
| | | White the same of | |
| Total Miscellaneous Adjustment | | | |
| Total Miscellaneous Adjustment | 0.00 | 0.00 | 0.00 |
| Total Miscellaneous Adjustment | 0.00 | 0.00 | 0.00 |
| Total Miscellaneous Adjustment | 0.00 | 0.00 | 0.00 |
| Total Miscellaneous Adjustment | 0.00 | 0.00 | 0.00 |
| Fotal Miscellaneous Adjustment | 0.00 | 0.00 | 0.00 |
| | 0.00 | 0.00 | 0.00 |
| TOTAL C-IV IVR, WCDS IVR, WCDS SA Invoices | 0.00 | 0.00 | 0.00 |
| CMIPS II INVOICES | | | |
| 100% Advance | 0.00 | 0.00 | 0.00 |
| | 0.00 | 0.00 | 0.00 |
| Total Advances ADJUSTMENT FOR PRIOR PERIOD: | 0.00 | 0.00 | 0.00 |
| Actual Expenditures | 0.00 | 0.00 | 0.00 |
| Less: Advance | 0.00 | 0.00 | 0.00 |
| Not Adjustment | 0.00 | 0.00 | 0.00 |
| Net Adjustment Deferred - Recoupment | 0.00 | 0.00 | 0.00 |
| Net Adjustment Deferred - Payment | 0.00 | 0.00 | 0.00 |
| Total Prior Period Adjustment | 0.00 | 0.00 | 0.00 |
| MISC. ADJUSTMENT | | | |
| | 0.00 | 0.00 | 0.00 |
| | 0.00 | 0,00 | 0.00 |
| | 0.00 | 0.00 | 0.00 |
| | 0.00 | 0.00 | 0.00 |
| Total Miscellaneous Adjustment | 0.00 | 0.00 | 0.00 |
| | 0.00 | 0.00 | 0.00 |
| TOTAL CMIPS II INVOICES SCH NO 020156J | 0.00 | | 0.00 |

COMMENTS:

As a result of State Controller's Office policy, CDSS has implemented a temporary process change.


Instead of issuing one claim schedule with one warrant for all funds impacting these programs, CDSS will issue two claim schedules. One claim schedule will issue the Federal funds in one warrant. The second claim schedule will issue another warrant for all other State funds. The two claim schedules are identified below:

Schedule #: 020156J – Federal Funds

Schedule #: 020155J – All other Funds

County Expense Claim

$Section\ V-Realignment\ 2011$



AB 118 (Realignment 2011)

<u>Introduction</u>

Effective July 1, 2011, AB 118 realigns the funding for the Adoption Services, Foster Care (FC), Child Welfare Services (CWS), Adult Protective Services (APS), and Child Abuse Prevention, Intervention, & Treatment (CAPIT) programs. This means the funding for these programs has been shifted from the State to the Counties. Specified tax (sales & use tax) revenues will be redirected by the State to the counties on an ongoing basis to cover costs previously funded by the State. Additional information on Realignment 2011 pertaining to FY 11/12 only is addressed in the following CFL's:

- CFL 11/12-18
- CFL 11/12-39

Information on Realignment 2011 pertaining to FY 12/13 is addressed in CFL 12/13-16.

Prior to July 1, 2011 these programs would have had guaranteed allocations. AB 118 replaced these allocations with subaccount distributions. Subaccount distributions are not guaranteed. They are simply projections.

The County Expense Claim (CEC) process will not change. However, effective with the September 2011 quarter claim, all costs will be covered by the county with realignment funding using the State-Use-Only (SUO) overmatch codes. This will be accomplished by setting the affected allocation's ledger to zero for the realigned program ledgers. For the affected programs, the allocation on the Ledger Tracking System Status Report will be blank where an allocation amount would normally have appeared.

The following Ledgers are impacted by this realignment.

| LED# | Program | SUO |
|------|---|-----|
| 004 | Adoptions | 191 |
| 800 | CWS | 166 |
| 040 | State Family Preservation Program (FPP) | 501 |
| 052 | AB 2129-Foster Parent Training & Recruitment | 508 |
| 078 | Foster Care | 612 |
| 085 | Substance Abuse / HIV Infant Program | 552 |
| 100 | Kinship Support Services | 328 |
| 104 | ILP State 100% | 810 |
| 105 | Group Home Monthly Visits – Probation | 329 |
| 112 | APS / CSBG | 656 |
| 115 | Supportive & Therapeutic Options Program (STOP) | 549 |
| 118 | Group Home Monthly Visits (CWD) | 166 |
| 121 | Specialized Training for Adoptive Parents Program (STAP) | 050 |
| 134 | Emancipated Youth Stipends (EYS) | 112 |
| 135 | Foster Care Emergency Assistance (EA) TANF | 199 |
| 139 | Kinship & Foster Care Emergency Funds | 563 |
| 141 | Child Abuse Prevention, Intervention, & Treatment (CAPIT) | 696 |

| 144 | CWSOIP/Cohort 1 | 038 |
|-----|------------------------|-----|
| 150 | CWSOIP/Probation | 705 |
| 155 | Fed-GAP Administration | 815 |

Previously Ledger 148 (CWS Augment Title XX) controlled the Title XX CWS Augmentation. This ledger will no longer be used. Instead, the Title XX CWS Basic and CWS Augmentation will be combined and Program Codes (PC) 171 (SUO CWS-Title XX) will be utilized to shift funds from county to federal in each of the four quarters.